

ADDENDUM NO.: 738 IFB or RFP NO.: 2

Description: Furnish, Deliver and Install

Signage

Project: John Jay College – Haaren Hall Bid Opening Date: December 29, 2022

Specifics of the Addendum: Extend Bid Opening Date and Provide Responses to Requests for Information.

**Extension to Bid Opening**: Please see the following change to the Notice and Information for Bidders:

Section 1.0 – Notice to Bidders & Bid Opening and Attachment A: Bid Breakdown & Schedule

The bid opening scheduled for December 22, 2022 at 2:30 p.m. has been **rescheduled to December 29, 2022** at **2:30 p.m.** 

**Request for Information**: Please see responses to the requests for information below:

- 1Q: For signs with short grain aluminum finish on the signage, can we use a .040 laminated aluminum on top of a 1/8" aluminum backer as getting thicker material in a short grain finish that is not done by hand and erratic is very difficult if not impossible to source right now.
- 1A: Substitutions will not be allowed. A laminated piece would show on the side profile and would not be acceptable.
- 2Q: Can we direct print on Room ID signs that are thermoformed instead of screen printing? Screen printing will require a unique screen for every sign and will be extremely cost Ineffective and is no longer a signage standard with the direct printing technology available.
- 2A: The silkscreen should be maintained as it is the preferred method since many of the sign types that call out silkscreen have the same message. The room ID signs call for a printed insert (R1,R2 and R3).

- 3Q: Are both a bid bond and performance bond required?
- 3A: A bid bond is not required. Payment and performance bonds are required, see bid documents for sample bonds.
- 4Q: What are the Liquidate Damages?
- 4A: \$1,000/day.
- 5Q: Is the awarded sign Vendor required to do the wall repair with painting after the removal of existing signs?
- 5A: Yes, per the Bid's Attachment B: Detailed Specifications and Scope of Work:

Any and all existing areas that are damaged by signage removals or new signage installations shall be patched as required to match existing adjacent area in material, finish and color, as follows:


Corridor walls: White dove 06 – Eggshell finish Corridors on 2nd floor: White dove 06 – Semi gloss finish

Bidder must promptly install new signage as soon as the existing signage is removed, and patching is complete.

- 6Q: Doc 1a IFB...General Specification for signage. Last paragraph...please confirm that these prototypes are to be produced ONLY after award of the project.
- 6A: Confirmed. The entity who is determined to be the low quote will be asked to provide the prototypes as part of the submittal and review process.
- 7Q: Can you re-post pages 47, 69 & 70 for sign type C3 floor directory...they are very blurry & pixelated. Details cannot be read.
- 7A: Attached are legible copies of the requested pages.

All other terms and conditions of the original Invitation for Bids shall remain the same.

## DETAILS - C3 FLOOR DIRECTORY



C3 FLOOR DIRECTORY

SIGN TYPE C3 - FLOOR DIRECTORY

SCALE: 1" = 1'-0"



APPLIED TO WALL

SIGN TYPE C2

- VHB TAPE AND SILICONE

• VH

VHB TAPE AND SILICONE APPLIED TO WALL

• 1/8" TH. P-99 NON-GLARE ACRYLIC,

REVERSE PRINT GRAPHICS - WHITE

(C-100, M-0, Y-0, K-0)

WHITE RETURNS

AND BACK PAINT TO MATCH: PANTONE 280, GRAY TO

• FLOOR NUMBER - 1/4" THICK ACRYLIC - BLUE FACE TO MATCH "LIGHT BLUE", WITH 5/16" WHITE BORDER AND

MATCH MAP # 13795 "GRAYNOLA", WHITE AND "LIGHT BLUE

**SIZE:** 27" X 94"

**MATERIALS:** 

**MOUNTING:** 

EASED EDGES

**NOTE:** FINAL LOCATIONS TO BE CONFIRMED ON SITE AT TIME OF INSTALL CONSISTENT PLACEMENT ON EACH FLOOR PREFERRED. CONFIRM PLACEMENT IS FREE AND CLEAR OF OBSTRUCTIONS.

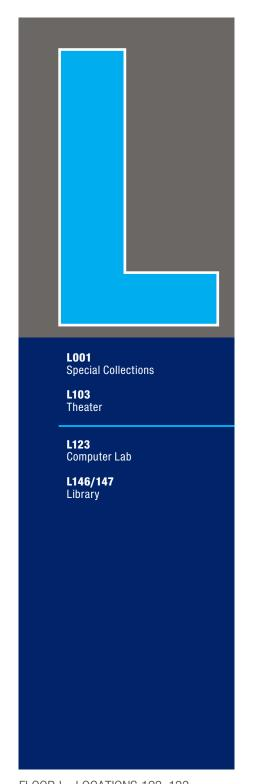
WE WANT TO AVOID BOWING OF THE ACRYLIC.

SIDE VIEW - SIGN TYPE C3

SCALE: 1" = 1'-0"



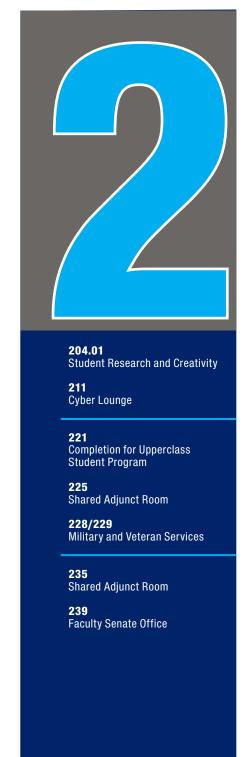




FLOOR L - LOCATIONS 123, 133



FLOOR 1 - LOCATIONS 115, 123



FLOOR 2 - LOCATIONS 119, 125

FIELD SURVEY TO CONFIRM AREA IS FREE OF ANY OBSTRUCTIONS. FIELD MEASUREMENTS REQUIRED / CONSISTENT LOCATION ON EACH FLOOR.

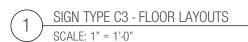
SIGN TYPE C3 - FLOOR LAYOUTS

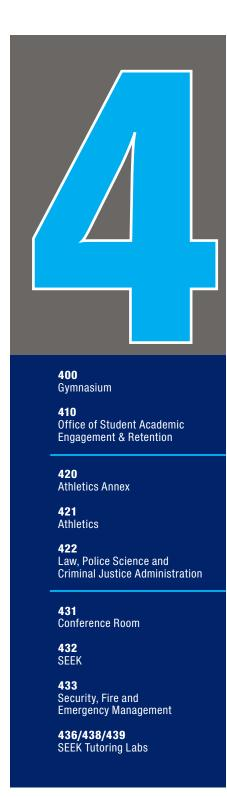
SCALE: 1" = 1'-0"





FLOOR 3 - LOCATIONS 119, 127





FLOOR 4 - LOCATIONS 101, 123



FLOOR 5 - LOCATIONS 100, 126

