Bonds and Notes Outstanding Ratings Report Fiscal Years Ending 2019 and 2020

Disclaimer: Ratings were obtained from Moody's Investors Service, Inc., Standard & Poor's Financial Services LLC and Fitch Ratings Ltd. websites. Permission for reproduction and distribution of this information was obtained from all three agencies for the purpose of this report only. Any other reproduction and distribution of this information in any form is prohibited.

<u>Key</u> :							
WR = Rating Withdrawn ⁽¹⁾							
NR - DASNY/Client did not request rating from this rating agency.							
BOLD - rating changed							
BLUE - Issued after 3/31/19							
RED - Issue no longer outstanding as of 3/31/20							
NA - not applicable							
GREEN - Reoffered. Rating at 3/31/19 reflects rating prior to reoffering.							

DASNY DEBT ISSUANCES:

HEALTH CARE:

Α

- Adult Day Care Revenue Bonds, Series 2005 (SONYMA)
- В
- Blythedale Children's Hospital Revenue Bonds, Series 2009 (TD Bank LOC)
- Bronx-Lebanon Hospital Center Private Placement Revenue Bonds, Series 2017
- Buena Vida Nursing Home Revenue Bonds, Series 2013A (SONYMA)

С

- Catholic Health Services of Long Island Obligated Group Revenue Bonds (Mercy Medical Center) Revenue Bonds, Series 1999B (PARS) (M
- Catholic Health System Obligated Group Revenue Bonds, Series 2006A (Mercy Hospital of Buffalo) (HSBC LOC)
- Catholic Health System Obligated Group Revenue Bonds, Series 2006B (Sisters of Charity Hospital of Buffalo, New York) (HSBC LOC)
- Catholic Health System Obligated Group Revenue Bonds, Series 2006C (Kenmore Mercy Hospital) (HSBC LOC)
- Catholic Health System Obligated Group Revenue Bonds, Series 2006D (St. Joseph of Cheektowaga, New York) (HSBC LOC)
- Catholic Health System Obligated Group Revenue Bonds, Series 2008 (Mercy Hospital of Buffalo) (HSBC LOC)
- Catholic Health System Obligated Group Revenue Bonds (Kenmore Mercy Hospital), Series 2012A
- Catholic Health System Obligated Group Revenue Bonds (Mercy Hospital of Buffalo), Series 2012B
- Catholic Health System Obligated Group Revenue Bonds, Series 2019A
- Catholic Health System Obligated Group Revenue Bonds, Series 2019B
- Coburg Village, Inc. Private Placement Bonds, Series 2011

F

• F.F.T. Senior Communities, Inc. Revenue Bonds, Series 2012 (HSBC LOC)

Н

- Health Center (Brookdale Family Care Center/St. Mary's Center) Revenue Bonds, Series 2006 (SONYMA)
- Health Quest Systems, Inc. Obligated Group Revenue Bonds, Series 2007A (Assured)
- Health Quest Systems, Inc. Obligated Group Revenue Bonds, Series 2007C (Federally Taxable) (Assured)
- Highland Community Development Corporation Revenue Bonds, 1994B Issue (HSBC LOC)
- Highland Hospital of Rochester Revenue Bonds, Series 2010

Ν

- Memorial Sloan-Kettering Cancer Center Revenue Bonds, Series 1998 (MBIA)
- Memorial Sloan-Kettering Cancer Center Revenue Bonds, Series 2012
- Memorial Sloan-Kettering Cancer Center Private Placement Bonds, 2010 Series 1
- Memorial Sloan-Kettering Cancer Center Revenue Bonds, 2012 Series 1
- Memorial Sloan-Kettering Cancer Center Private Placement Bonds, 2016 Series 1
- Memorial Sloan-Kettering Cancer Center Revenue Bonds, 2017 Series 1
- Memorial Sloan-Kettering Cancer Center Revenue Bonds, 2019 Series 1
- Memorial Sloan-Kettering Cancer Center Revenue Bonds, 2019 Series 1 (Group 1)
- Memorial Sloan-Kettering Cancer Center Revenue Bonds, 2019 Series 1 (Group 2)
- Miriam Osborn Memorial Home Association Revenue Bonds, Series 2012
- Montefiore Obligated Group Revenue Bonds, Series 2018A
- Montefiore Obligated Group Revenue Bonds, Series 2018B (Taxable) (partial Assured)
- Montefiore Obligated Group Revenue Bonds, Series 2020A (partial Assured)



	RATINGS						
Par Amount of	Moody's Rating		S&P	Rating	Fitch Rating		
Bonds Issued	3/31/2019	as of 3/31/20	3/31/2019	as of 3/31/20	3/31/2019	as of 3/31/20	

	\$ 13,355,000	Aa1	Aa1	NR	NR	NR	NR
	27,000,000	Aa3/VMIG-1	Aa3/VMIG-1	NR	NR	NR	NR
	32,911,000	NR	NR	NR	NR	NR	NR
	25,750,000	Aa1	Aa1	NR	NR	AA-	AA-
MBIA)	51,950,000	Baa1	Baa1	A-	A-	A-	A-
	13,360,000	Aa3/VMIG-1	WR (1/2/20)	NR	NR	NR	NR
	30,295,000	Aa3/VMIG-1	WR (1/2/20)	NR	NR	NR	NR
	16,730,000	Aa3/VMIG-1	WR (1/2/20)	NR	NR	NR	NR
	8,435,000	Aa3/VMIG-1	WR (1/2/20)	NR	NR	NR	NR
	24,700,000	Aa3/VMIG-1	WR (1/2/20)	NR	NR	NR	NR
	14,235,000	Baa1	Baa2 (3/12/20)	BBB+	BBB+	BBB	WR (12/20/19)
	3,080,000	Baa1	Baa2 (3/12/20)	BBB+	BBB+	BBB	BBB
	140,720,000	Post 3/31/19	Baa2 (3/12/20)	Post 3/31/19	BBB+	Post 3/31/19	NR
	43,925,000	Post 3/31/19	NR	Post 3/31/19	A/A-1	Post 3/31/19	NR
	19,585,000	NR	NR	NR	NR	NR	NR
	14,680,000	Aa3/VMIG-1	Aa3/VMIG-1	NR	NR	NR	NR
	,,						
	21,900,000	Aa1	WR (11/15/19)	NR	NR	NR	NR
	14,280,000	A3	A3	AA	WR (12/9/19)	NR	NR
	7,755,000	A3	A3	AA	AA	NR	NR
	13,000,000	Aa3/VMIG-1	Aa3/VMIG-1	AA-/A-1+	AA-/A-1+	NR	NR
	11,000,000	A2	A2	А	А	NR	NR
	150,000,000	Aa3	Aa3	AA-	AA-	AA	AA
	89,525,000	Aa3	Aa3	AA-	AA-	AA	AA
	80,000,000	NR	NR	NR	NR	NR	NR
	262,265,000	Aa3	Aa3	AA-	AA-	AA	AA
	110,000,000	NR	NR	NR	NR	NR	NR
	294,420,000	Aa3	Aa3	AA-	AA-	AA	AA
	138,485,000	Post 3/31/19	Aa3	Post 3/31/19	AA-	Post 3/31/19	AA
	68,645,000	Post 3/31/19	Aa3	Post 3/31/19	AA-	Post 3/31/19	AA
	77,415,000	Post 3/31/19	Aa3	Post 3/31/19	AA-	Post 3/31/19	AA
	45,115,000	NR	NR	NR	NR	WR	WR
	309,045,000	Baa2	Baa3 (1/23/20)	BBB	BBB	NR	NR
	376,105,000	Baa2	Baa3 (1/23/20)	BBB	BBB	NR	NR
	356,510,000	Post 3/31/19	Baa3	Post 3/31/19	BBB	Post 3/31/19	NR
	300,010,000						

	T
<u>Key</u> :	
WR = Rating Withdrawn ⁽¹⁾	
NR - DASNY/Client did not request rating from this rating agency.	
BOLD - rating changed	
BLUE - Issued after 3/31/19	
RED - Issue no longer outstanding as of 3/31/20	

NA - not applicable GREEN - Reoffered. Rating at 3/31/19 reflects rating prior to reoffering.

•	Mount Sinai Hospital Obligated Group Revenue Bonds, Series 2010A
•	Mount Sinai Hospital Obligated Group Revenue Bonds, Series 2011A
•	North Shore-Long Island Jewish Obligated Group Revenue Bonds, Series 2007B
•	North Shore-Long Island Jewish Obligated Group Revenue Bonds, Series 2009A
•	North Shore-Long Island Jewish Obligated Group Revenue Bonds, Series 2009B (reoffered 6/27/12)
•	North Shore-Long Island Jewish Obligated Group Revenue Bonds, Series 2009C (reoffered 6/27/12)
•	North Shore-Long Island Jewish Obligated Group Revenue Bonds, Series 2009D (reoffered 6/27/12)
•	North Shore-Long Island Jewish Obligated Group Revenue Bonds, Series 2009E
•	North Shore-Long Island Jewish Obligated Group Revenue Bonds, Series 2011A
•	North Shore-Long Island Jewish Obligated Group Revenue Bonds, Series 2012A
•	North Shore-Long Island Jewish Obligated Group Revenue Bonds, Series 2015A
•	Northern Westchester Hospital Association Revenue Bonds, Series 2009 (TD Bank LOC)
•	Northwell Health Obligated Group Revenue Bonds, Series 2019A
•	Northwell Health Obligated Group Revenue Bonds, Series 2019B-1
•	Northwell Health Obligated Group Revenue Bonds, Series 2019B-2
	Northwell Health Obligated Group Revenue Bonds, Series 2019B-3
•	Nottingham Retirement Community, Inc. Revenue Bonds, Series 2010A (SONYMA)
•	NYU Hospitals Center Revenue Bonds, Series 2011A
•	NYU Hospitals Center Revenue Bonds, Series 2014
•	NYU Hospitals Center Revenue Bonds, Series 2014 (dated January 2015)
•	NYU Hospitals Center Revenue Bonds, Series 2016A
•	NYU Langone Hospitals Obligated Group Revenue Bonds, Series 2020A
•	Orange Regional Medical Center Obligated Group Revenue Bonds, Series 2015
•	Orange Regional Medical Center Obligated Group Revenue Bonds, Series 2017
•	Ozanam Hall of Queens Nursing Home, Inc. Revenue Bonds, Series 2006 (Allied Irish LOC)
•	Parker Jewish Institute for Health Care and Rehabilitation Private Placement Bonds, Series 2016
•	Providence Rest Private Placement Bonds, Series 2016
•	St. Mary's Hospital for Children Private Placement Bonds, Series 2010
•	St. Mary's Hospital for Children Private Placement Bonds, Series 2019
•	Secured Hospital Revenue Refunding Bonds (North General Hospital), Series 2003
•	 Secured Hospital Revenue Refunding Bonds (Interfaith Medical Center), Series 2007
•	Secured Hospital Revenue Refunding Bonds (New York Downtown Hospital), Series 2011 ⁽²⁾
•	 Secured Hospital Revenue Refunding Bonds (Wyckoff Heights Medical Center), Series 2015
•	 Silvercrest Center for Nursing and Rehabilitation Private Placement Bonds, Series 2017
	P Terence Cardinal Cooke Health Care Center Private Placement Bonds, Series 2019A
•	Teresian House Housing Corporation Revenue Bonds, Series 2003 (remarketed in 2009) (M&T LOC)
•	United Health Services Hospitals, Inc. Private Placement Bonds, Series 2010

• United Health Services Hospitals, Inc. Obligated Group Private Placement Bonds, Series 2015

		RATINGS							
Par Amount of	Moody's Rating		S&P Rating		Fitch Rating				
Bonds Is	sued	3/31/2019	as of 3/31/20	3/31/2019	as of 3/31/20	3/31/2019	as of 3/31/20		
331,	195,000	A3	A3	A-	A-	Α	Α		
65,	390,000	A3	A3	A-	A-	Α	Α		
123,	265,000	WR	WR	NR	NR	A -	WR		
235,	615,000	A3	WR (5/1/19)	A-	WR (5/2/19)	A-	WR		
50,	000,000	A3	A3	A-	A-	A-	A-		
	500,000	A3	A3	A-	A-	A-	A-		
	500,000	A3	A3	A-	A-	A-	A-		
	890,000	A3	WR (1/3/20)	A-	WR (11/26/19)	A-	A-		
	200,000	A3	A3	A-	A-	A-	A-		
	930,000	A3	A3	A-	A-	A-	A-		
,	640,000	A3	A3	A-	A-	A-	A-		
,	000,000	Aa3/VMIG-1	Aa3/VMIG-1	NR	NR	NR	NR		
,	145,000	Post 3/31/19	A3	Post 3/31/19	A-	Post 3/31/19	A-		
	730,000	Post 3/31/19	A3	Post 3/31/19	A-	Post 3/31/19	A-		
	725,000	Post 3/31/19	A3	Post 3/31/19	A-	Post 3/31/19	A-		
	725,000	Post 3/31/19	A3	Post 3/31/19	A-	Post 3/31/19	A-		
	015,000	Aa1	WR (10/16/19)	NR	NR	NR	NR		
	930,000	A3	A3	A-	A (1/17/20)	A-	WR (5/20/19)		
	700,000	A3	A3	A- A-	A (1/17/20)	A-	WR (5/20/19)		
	310,000	A3	A3	A	A (1/17/20)	A-	WR (5/20/19)		
,	270,000	A3	A3	A-	A (1/17/20)	A-	WR (5/20/19)		
	305,000	Post 3/31/19	A3	Post 3/31/19	A (1/1/20)	Post 3/31/19	NR		
400,	303,000	F031 3/3 1/19	A3	F031 3/3 1/19	~	F031 3/31/13			
66.	100,000	Baa3	Baa3	BBB-	BBB-	WR	WR		
,	100,000	Baa3	Baa3	BBB-	BBB-	WR	WR		
	475,000	A2	A2	NR	NR	NR	NR		
,	027,095	NR	NR	NR	NR	NR	NR		
22,	821,500	NR	NR	NR	NR	NR	NR		
102,	200,000	NR	NR	NR	NR	NR	NR		
76,	100,000	Post 3/31/19	NR	Post 3/31/19	NR	Post 3/31/19	NR		
138,	135,000	NR	NR	AA	AA	AA	AA		
122,	475,000	NR	NR	AA	AA	NR	NR		
32,	570,000	Aa2	Aa2	AA	AA	AA	AA		
58.	875,000	NR	NR	AA	AA	AA	AA		
	766,981	NR	NR	NR	NR	NR	NR		
25	000,000	Post 3/31/19	NR	Post 3/31/19	NR	Post 3/31/19	NR		
18,	740,000	NR	NR	A/A-1	A/A-1	NR	NR		
	000,000	NR	NR	NR	NR	NR	NR		
20.	000.000								

INDEPENDENT COLLEGES & UNIVERSITIES & OTHER NOT-FOR-PROFIT INSTITUTIONS:

- 853 School Program Insured Revenue Bonds, McQuade Foundation, Series 2005 (Ambac)
- 853 School Program Private Placement Bonds, Summit School, Series 2010
- 853 Schools Program Private Placement Bonds, Ketchum-Grande Memorial School, Series 2014
- Α
- Albany Public Library Insured Revenue Bonds, Series 2016 (Ambac)
- Alliance of Long Island Agencies/PSCH, Inc. Private Placement Bonds, Series 2015A
- Alliance of Long Island Agencies/PSCH, Inc. Private Placement Bonds, Series 2015B
- Alliance of Long Island Agencies/PSCH, Inc. Private Placement Bonds, Series 2015C
- American Academy of Dramatic Arts Private Placement Bonds, Series 2019A
- American Academy of Dramatic Arts Private Placement Bonds, Series 2019B

В

- Bank Street College of Education Private Placement Bonds, Series 2017A
- Bank Street College of Education Private Placement Bonds, Series 2017B
- Barnard College Insured Revenue Bonds, Series 2007A (FGIC)
- Barnard College Revenue Bonds, Series 2015A
- Barnard College Private Placement Bonds, Series 2015B
- Barnard College Revenue Bonds, Series 2008 (reoffered private placement 2009)
- Barnard College Revenue Bonds, Series 2020A
- Bay Shore-Brightwaters Public Library Insured Revenue Bonds, Series 2006 (Ambac)
- Brooklyn Law School Revenue Bonds, Series 2009
- Brooklyn Law School Insured Revenue Bonds, Series 2012A
- Brooklyn Law School Revenue Bonds, Series 2019A
- Brooklyn Law School Revenue Bonds, Series 2019B

С

- Canisius College Private Placement Bonds, Series 2012
- Cerebral Palsy Affiliates 2005 Pooled Loan Program Insured Revenue Bonds, Series 2005A (Assured)
- Cerebral Palsy Affiliates Pooled Loan Program Private Placement Bonds, 2010 Issue
- Cerebral Palsy Affiliates Pooled Loan Program Private Placement Bonds, 2014A
- Cerebral Palsy Affiliates Pooled Loan Program Private Placement Bonds, 2014B
- Cerebral Palsy Affiliates Program (United Cerebral Palsy Associations of New York State, Inc.) Private Placement Revenue Bonds, Series 2017
- Cerebral Palsy Affiliates Program (United Cerebral Palsy Associations of New York State, Inc.) Private Placement Revenue Bonds, Series 2017 (Taxable)
- Cerebral Palsy Affiliates Program (United Cerebral Palsy Association of Putnam and Southern Dutchess Counties, Inc.) Private Placement Rev Bonds, Series 2017A
- Cerebral Palsy Affiliates Program (United Cerebral Palsy Association of Putnam and Southern Dutchess Counties, Inc.) Private Placement Rev Bonds, Series 2017B
- Cerebral Palsy Affiliates Program (Jawonio, Inc.) Private Placement Revenue Bonds, Series 2017A
- Colgate University Insured Revenue Bonds, Series 1996 (MBIA)
- College of New Rochelle Revenue Bonds, Series 2008 (RBS Citizens LOC)
- Columbia University Commercial Paper Notes, Series 2002C
- Columbia University Revenue Bonds, Series 2003B
- Columbia University Revenue Bonds, Series 2009A
- Columbia University Revenue Bonds, Series 2007
- Columbia Oniversity Revenue Donus, Series 2011A
- Columbia University Revenue Bonds, Series 2012A
- Columbia University Revenue Bonds, Series 2015A
- Columbia University Revenue Bonds, Series 2015B
- Columbia University Revenue Bonds, Series 2016A-1 (Green Bonds)
- Columbia University Revenue Bonds, Series 2016A-2
- Columbia University Revenue Bonds, Series 2016B
 Columbia University Revenue Bonds, Series 2017A
- Columbia University Revenue Bonds, Series 2017B
- Columbia University Revenue Bonds, Series 2018A
- Columbia University Revenue Bonds, Series 2018B

	-						
	Par Amount of	Moody's Rating S&P Rating		•			
	Bonds Issued	3/31/2019	as of 3/31/20	3/31/2019	as of 3/31/20	3/31/2019	as of 3/31/20
	9,620,000 7,470,000	WR NR	WR NR	WR NR	WR NR	NR NR	NR NR
	4,740,000	NR	NR	NR	NR	NR	NR
	4,740,000						
	22,745,000	Aa1	Aa1	NR	NR	NR	NR
	32,300,000	NR	NR	NR	NR	NR	NR
	8,245,000	NR	NR	NR	NR	NR	NR
	1,355,000	NR	NR	NR	NR	NR	NR
	24,000,000	NR	NR	NR	NR	NR	NR
	10,000,000	NR	NR	NR	NR	NR	NR
	18,000,000	NR	NR	NR	NR	NR	NR
	2,000,000	NR	NR	NR	NR	NR	NR
	48,420,000	A1	A2 (1/14/2020)	WR	WR	NR	NR
	109,035,000	A1	A2 (1/14/2020)	NR	NR	NR	NR
	36,200,000	NR	NR	NR	NR	NR	NR
	27,540,000	NR	NR	NR	NR	NR	NR
	40,555,000	Post 3/31/19	A2	Post 3/31/19	NR	Post 3/31/19	NR
	10,075,000	WR	WR	WR	WR	WR	WR
	22,340,000	Baa1	WR (7/9/19)	BBB	WR (7/17/19)	NR	NR
	46,575,000	Baa1	Baa1	BBB	WR (7/17/19)	NR	NR
	16,855,000	Post 3/31/19	Baa1	Post 3/31/19	NR	Post 3/31/19	NR
	18,115,000	Post 3/31/19	Baa1	Post 3/31/19	NR	Post 3/31/19	NR
	15,225,000	NR	NR	NR	NR	NR	NR
	12,330,000	A3	A3	AA	AA	NR	NR
	13,399,693	NR	NR	NR	NR	NR	NR
	26,435,853	NR	NR	NR	NR	NR	NR
	26,435,853	NR	NR	NR	NR	NR	NR
	34,590,000	NR	NR	NR	NR	NR	NR
	325,000	NR	NR	NR	NR	NR	NR
nue	11,190,000	NR	NR	NR	NR	NR	NR
nue	845,000	NR	NR	NR	NR	NR	NR
	20,720,000	NR	NR	NR	NR	NR	NR
	17,540,000	Aa3	Aa3	AA	AA	NR	NR
	40,000,000	WR	WR	NR	NR	NR	NR
	23,300,000	Aaa/VMIG-1	Aaa/VMIG-1	AAA/A-1+	AAA/A-1+	NR	NR
	30,000,000	Aaa/VMIG-1	Aaa/VMIG-1	AAA/A-1+	AAA/A-1+	NR	NR
	117,000,000	Aaa/VMIG-1	Aaa/VMIG-1	AAA/A-1+	AAA/A-1+	NR	NR
	300,000,000	Aaa	Aaa	AAA	AAA	NR	NR
	137,935,000	Aaa	Aaa	AAA	AAA	NR	NR
	92,535,000	Aaa	Aaa	AAA	AAA	NR	NR
	47,780,000	Aaa	Aaa	AAA	AAA	NR	NR
	50,000,000	Aaa	Aaa	AAA		NR	NR
	<u>130,000,000</u> 209,705,000	Aaa Aaa	Aaa Aaa	<u> </u>	AAA AAA	NR NR	NR NR
	150,000,000	Aaa	Aaa	AAA	AAA	NR	NR
	40,475,000	Aaa	Aaa	AAA	AAA	NR	NR
	150,000,000	Aaa	Aaa	AAA	AAA	NR	NR
	175,185,000	Aaa	Aaa	AAA	AAA	NR	NR

- Key:

 WR = Rating Withdrawn⁽¹⁾

 NR DASNY/Client did not request rating from this rating agency.

 BOLD rating changed

 BLUE Issued after 3/31/19

- RED Issue no longer outstanding as of 3/31/20

 NA not applicable

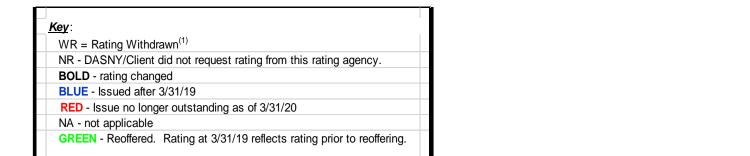
 GREEN Reoffered. Rating at 3/31/19 reflects rating prior to reoffering.

•	Columbia University Revenue Bonds, Series 2020A
•	Commack Public Library District Revenue Bonds, Series 2016
•	Comsewogue Public Library Revenue Bonds, Series 2016
•	Convent of the Sacred Heart Insured Revenue Bonds, Series 2011 (Assured)
•	Convent of the Sacred Heart Private Placement Bonds, Series 2020 (Federally Taxable)
•	Cornell University 1998 Issue, Commercial Paper Notes
•	Cornell University Revenue Bonds, Series 1990B (reoffered in 2010)
•	Cornell University Revenue Bonds, Series 2008B (reoffered in 2010)
•	Cornell University Revenue Bonds, Series 2008C (reoffered in 2010)
•	Cornell University Revenue Bonds, Series 2009A
•	Cornell University Revenue Bonds, Series 2010A
•	Cornell University Private Placement Bonds, Series 2000A (reoffered in 2015)
•	Cornell University Private Placement Bonds, Series 2000B (reoffered in 2015)
•	Cornell University Revenue Bonds, Series 2004A (reoffered in 2016)
•	Cornell University Revenue Bonds, Series 2004B (reoffered in 2016)
•	Cornell University Revenue Bonds, Series 2016A
•	Cornell University Revenue Bonds, Series 2019A
•	Cornell University Revenue Bonds, Series 2019B
•	Cornell University Private Placement Bonds, Series 2019C
•	Cornell University Revenue Bonds, Series 2019D (Green Bonds)
•	Culinary Institute of America Revenue Bonds, Series 2012
•	Culinary Institute of America Revenue Bonds, Series 2013
D	
•	D'Youville College Private Placement Bonds, Series 2008 (reoffered 5/30/12)
•	D'Youville College Private Placement Bonds, Series 2012
Е	
•	Educational Housing Services CUNY Student Housing Project Insured Revenue Bonds, Series 2005 (Ambac)
•	Ethelbert B. Crawford Public Library Revenue Bonds, Series 2013
F	
	FIT Student Housing Corporation Insured Revenue Bonds, Series 2007 (FGIC)
	Fordham University Revenue Bonds, Series 2008A-1 (Bank of America LOC)
•	Fordham University Revenue Bonds, Series 2008A-2 (Bank of America LOC)
•	Fordham University Revenue Bonds, Series 2011A
•	Fordham University Revenue Bonds, Series 2012
•	Fordham University Revenue Bonds, Series 2014
•	Fordham University Revenue Bonds, Series 2016A
•	Fordham University Revenue Bonds, Series 2017
•	Fordham University Revenue Bonds, Series 2020
G	
	Great Neck Library Revenue Bonds, Series 2014
н	
	Hamilton College Revenue Bonds, Series 2010
-	

- Harborfields Public Library Revenue Bonds, Series 2013
- Haverstraw King's Daughters Public Library Insured Revenue Bonds, Series 2011

	RATINGS						
Par Amount of	Moody's Rating		S&P	Rating	Fitch Rating		
Bonds Issued	3/31/2019	as of 3/31/20	3/31/2019	as of 3/31/20	3/31/2019	as of 3/31/20	

150,000,000	Post 3/31/19	Aaa	Post 3/31/19	AAA	Post 3/31/19	NR
7,835,000	Aa2	Aa2	NR	NR	NR	NR
2,345,000	Aa2	Aa2	NR	NR	NR	NR
29,470,000	NR	NR	AA	AA	NR	NR
22,042,000	Post 3/31/19	NR	Post 3/31/19	NR	Post 3/31/19	NR
542,905,000	P-1	P-1	NR	NR	NR	NR
50,450,000	Aa1	Aa1	AA	AA	NR	NR
63,680,000	Aa1	Aa1	AA	AA	NR	NR
64,105,000	Aa1	Aa1	AA	AA	NR	NR
305,000,000	Aa1	WR (7/19/19)	AA	WR (9/3/19)	NR	NR
285,000,000	Aa1	Aa1	AA	AA	NR	NR
42,630,000	NR	NR	NR	NR	NR	NR
58,500,000	NR	NR	NR	NR	NR	NR
34,975,000	Aa1/VMIG-1	Aa1/VMIG-1	AA/A-1+	AA/A-1+	NR	NR
36,525,000	Aa1/VMIG-1	Aa1/VMIG-1	AA/A-1+	AA/A-1+	NR	NR
125,850,000	Aa1	Aa1	AA	AA	NR	NR
114,575,000	Post 3/31/19	Aa1	Post 3/31/19	AA	Post 3/31/19	NR
92,210,000	Post 3/31/19	Aa1/VMIG 1	Post 3/31/19	AA/A-1+	Post 3/31/19	NR
79,330,000	Post 3/31/19	NR	Post 3/31/19	NR	Post 3/31/19	NR
121,415,000	Post 3/31/19	Aa1	Post 3/31/19	AA	Post 3/31/19	NR
22,150,000	Baa2	Baa2	NR	NR	NR	NR
30,800,000	Baa2	Baa2	NR	NR	NR	NR
25,410,000	NR	NR	NR	NR	NR	NR
9,335,000	NR	NR	NR	NR	NR	NR
63,050,000	WR	WR	NR	NR	NR	NR
5,080,000	Aa3	Aa3	NR	NR	NR	NR
, ,						
110,935,000	Baa2	Baa2	WR	WR	NR	NR
48,610,000	Aa1/VMIG-1	Aa1/VMIG-1	NR	NR	NR	NR
48,285,000	Aa1/VMIG-1	Aa1/VMIG-1	NR	NR	NR	NR
96,645,000	A2	A2	A	A	NR	NR
42,320,000	A2	A2	A	A	NR	NR
61,815,000	A2	A2 A2	A	A	NR	NR
146,465,000	A2	A2 A2	A	A	NR	NR
78,050,000	A2	A2	A	A	NR	NR
145,190,000	Post 3/31/19	A2	Post 3/31/19	A	Post 3/31/19	NR
140,100,000	1050010110	~~ ~	10310/01/10	~	10310/01/10	
10, 100, 000	A a a	٨٥٥				
10,400,000	Aaa	Aaa	NR	NR	NR	NR
12,700,000	Aa2	Aa2	NR	NR	NR	NR
6,090,000	Aa2	Aa2	NR	NR	NR	NR
8,475,000	Aa2	Aa2	NR	NR	NR	NR



- Icahn School of Medicine at Mount Sinai (Mount Sinai School of Medicine Insured Revenue Bonds, Series 1994A) (MBIA)
- Icahn School of Medicine at Mount Sinai (Mount Sinai School of Medicine of New York University Revenue Bonds, Series 2010A)
- Icahn School of Medicine at Mount Sinai Revenue Bonds, Series 2015A
- InterAgency Council Pooled Loan Program Revenue Bonds, Subseries 2010A-1
- InterAgency Council Pooled Loan Program Revenue Bonds, Subseries 2011A-1
- InterAgency Council Pooled Loan Program Revenue Bonds, Subseries 2012A-1
- InterAgency Council Pooled Loan Program Revenue Bonds, Series 2013A-1
- InterAgency Council Pooled Loan Program Revenue Bonds, Series 2013B-1
- InterAgency Council Pooled Loan Program Revenue Bonds, Subseries 2014A-1
- InterAgency Council Pooled Loan Program Revenue Bonds, Subseries 2015A-1
- InterAgency Council Pooled Loan Program Revenue Bonds, Subseries 2016A-1
- InterAgency Council Pooled Loan Program Revenue Bonds, Subseries 2016B-1
- InterAgency Council Pooled Loan Program Revenue Bonds, Subseries 2016B-2
- InterAgency Council Pooled Loan Program Revenue Bonds, Subseries 2017A-1
- InterAgency Council Pooled Loan Program Revenue Bonds, Subseries 2017A-2 (Federally Taxable)
- InterAgency Council Pooled Loan Program Revenue Bonds, Subseries 2018A-1
- InterAgency Council Pooled Loan Program Revenue Bonds, Subseries 2018A-2 (Federally Taxable)
- InterAgency Council Pooled Loan Program Revenue Bonds, Subseries 2019A-1
- InterAgency Council Pooled Loan Program Revenue Bonds, Subseries 2019A-2 (Federally Taxable)
- Iona College Insured Revenue Bonds, Series 2012A
- Iona College Insured Revenue Bonds, Series 2012B

.

- Jewish Theological Seminary of America Private Placement Bonds, Series 2017
- Jewish Theological Seminary of America Private Placement Bonds, Series 2020A
- Jewish Theological Seminary of America Private Placement Bonds, Series 2020B

L

- Long Island University Revenue Bonds, Series 2012
- Long Island University Revenue Bonds, Series 2006A-1 (reoffered in 2015 Private Placement)
- Long Island University Private Placement Bonds, Series 2006A-2 (reoffered in 2016 Private Placement)

Ν

- Manhattanville College Insured Revenue Bonds, Series 1993 (MBIA)
- Marymount Manhattan College Revenue Bonds, Series 2009
- Metropolitan Museum of Art Revenue Bonds, Series 1993B

Ν

- New School Revenue Bonds, Series 2010 (partial Assured)
- New School Revenue Bonds, Series 2011
- New School Revenue Bonds, Series 2015A
- New School Revenue Bonds, Series 2016A
- New School Revenue Bonds, Series 2016B
- New York Institute of Technology Revenue Bonds, Series 2016A
- New York State Rehabilitation Association Pooled Loan Program No. 2 Insured Revenue Bonds, Series 2003A (CIFG)
- New York University Insured Revenue Bonds, Series 1998A (MBIA)
- New York University Insured Revenue Bonds, 2001 Series 1 (Ambac)
- New York University Revenue Bonds, Series 2008A
- New York University Revenue Bonds, Series 2008B
- New York University Revenue Bonds, Series 2008C
- New York University Revenue Donus, Selles 2000
- New York University Revenue Bonds, Series 2009A
- New York University Revenue Bonds, Series 2009B
- New York University Revenue Bonds, Series 2012A
- New York University Revenue Bonds, Series 2012B
- New York University Revenue Bonds, Series 2012C
- New York University Revenue Bonds, Series 2013A
- New York University Revenue Bonds, Series 2013B

-				INGS				
Par Amount of	,	v's Rating		Rating		Rating		
Bonds Issued	3/31/2019	as of 3/31/20	3/31/2019	as of 3/31/20	3/31/2019	as of 3/31/20		
143,105,000	A3	A3	A-	A-	NR	NR		
94,360,000	A3	A3	A-	A-	NR	NR		
512,410,000	A3	A3	A-	A-	NR	NR		
29,015,000	Aa2	Aa2	NR	NR	NR	NR		
3,715,000	Aa2	Aa2	NR	NR	NR	NR		
12,285,000 14,255,000	Aa2 Aa2	Aa2 Aa2	NR NR	NR NR	NR NR	NR NR		
3,860,000	Aa2 Aa3	Aa2 Aa3	NR	NR	NR	NR		
12,385,000	Aa3 Aa2	Aas Aa2	NR	NR	NR	NR		
28,115,000	Aa2	Aa2	NR	NR	NR	NR		
15,665,000	Aa2	Aa2	NR	NR	NR	NR		
28,645,000	Aa2	Aa2	NR	NR	NR	NR		
780,000	Aa2	WR (7/1/19)	NR	NR	NR	NR		
16,190,000	Aa2	Aa2	NR	NR	NR	NR		
955,000	Aa2	Aa2	NR	NR	NR	NR		
11,705,000	Aa2	Aa2	NR	NR	NR	NR		
2,545,000	Aa2	Aa2	NR	NR	NR	NR		
25,885,000	Post 3/31/19	Aa2	Post 3/31/19	NR	Post 3/31/19	NR		
<u>1,015,000</u>	Post 3/31/19	Aa2	Post 3/31/19 BBB	NR	Post 3/31/19	NR NR		
22,825,000 6,735,000	Baa2 Baa2	Baa2 Baa2	BBB	BBB BBB	NR NR	NR NR		
0,735,000	Daaz	Daaz	DDD	DDD				
54 000 000								
51,000,000	NR Reat 2/21/10	NR NR	NR Reat 2/21/10	NR	NR Deet 2/21/10	NR		
<u>19,000,000</u> 20,000,000	Post 3/31/19 Post 3/31/19	NR NR	Post 3/31/19 Post 3/31/19	NR NR	Post 3/31/19 Post 3/31/19	NR NR		
20,000,000	F03t 3/31/13		F031 3/3 1/13		F 05t 5/51/15			
60,765,000	Baa2	Baa2	BBB+	BBB+	NR	NR		
28,190,000	NR	NR	NR	NR	NR	NR		
32,535,000	NR	NR	NR	NR	NR	NR		
,,								
27,486,875	Baa2	Baa2	NR	NR	NR	NR		
49,275,000	Baa2	Baa2	NR	NR	NR	NR		
22,115,000	Aaa/VMIG-1	Aaa/VMIG-1	AAA/A-1+	AAA/A-1+	NR	NR		
301,055,000	A3	A3	A-	A-	NR	NR		
35,480,000	A3	A3	A-	A-	NR	NR		
124,290,000	A3	A3	A-	A-	NR	NR		
316,040,000	A3	A3	A-	A-	NR	NR		
86,420,000	A3	A3	A-	A-	NR	NR		
47,910,000	Baa2	Baa2	BBB+	BBB+	NR	NR		
22,240,000	Aa3	Aa3	WR	WR	NR	NR		
250,000,000	Aa2	Aa2	AA-	AA-	NR	NR		
120,000,000	Aa2	Aa2	AA-	AA-	WR	WR		
280,250,000	WR	WR	WR	WR	NR	NR		
226,705,000	WR	WR	WR	WR	NR	NR		
98,805,000	WR	WR	WR	WR	NR	NR		
402,380,000	Aa2	WR (7/1/19)	AA-	AA-	NR	NR		
64,260,000	Aa2	Aa2	AA-	AA-	NR	NR		
208,625,000	Aa2	Aa2	AA-	AA-	NR	NR		
55,035,000	Aa2	Aa2	AA-	AA-	NR	NR		
31,110,000	Aa2	Aa2	AA-	AA-	NR	NR		
126,525,000	Aa2	Aa2	AA-	AA-	NR	NR		
32,280,000	Aa2	Aa2	AA-	AA-	NR	NR		

<u>Key</u> :									
WR = Rating Withdrawn ⁽¹⁾									
NR - DASNY/Client did not request rating from this rating agency.									
BOLD - rating changed									
BLUE - Issued after 3/31/19									
RED - Issue no longer outstanding as of 3/31/20									
NA - not applicable									
GREEN - Reoffered. Rating at 3/31/19 reflects rating prior to reoffering.									

ing abanged					INGS		
ing changedued after 3/31/19	Par Amount of		/'s Rating		Rating		Rating
ie no longer outstanding as of 3/31/20	Bonds Issued	3/31/2019	as of 3/31/20	3/31/2019	as of 3/31/20	3/31/2019	as of 3/31/2
oplicable							
Reoffered. Rating at 3/31/19 reflects rating prior to reoffering.							
New York University Private Placement Bonds, Series 2014	55,000,000	NR	NR	NR	NR	NR	NR
New York University Revenue Bonds, Series 2015A	691,435,000	Aa2	Aa2	AA-	AA-	NR	NR
 New York University Revenue Bonds, Series 2016A 	582,875,000	Aa2	Aa2	AA-	AA-	NR	NR
 New York University Revenue Bonds, Series 2016B (Taxable) 	246,235,000	Aa2	Aa2	AA-	AA-	NR	NR
 New York University Revenue Bonds, Series 2017A 	450,170,000	Aa2	Aa2	AA-	AA-	NR	NR
 New York University Revenue Bonds, Series 2017B (Taxable) 	227,835,000	Aa2	Aa2	AA-	AA-	NR	NR
New York University Revenue Bonds, Series 2018A	348,880,000	Aa2	Aa2	AA-	AA-	NR	NR
New York University Revenue Bonds, Series 2018B (Taxable)	243,705,000	Aa2	Aa2	AA-	AA-	NR	NR
New York University Revenue Bonds, Series 2019A	603,460,000	Aa2	Aa2	AA-	AA-	NR	NR
 New York University Revenue Bonds, Subseries 2019B-1 (Taxable) 	176,125,000	Aa2	Aa2	AA-	AA-	NR	NR
 New York University Revenue Bonds, Subseries 2019B-2 (Taxable Green Bonds) 	83,170,000	Aa2	Aa2	AA-	AA-	NR	NR
New York University Revenue Bonds, Series 2020B (Federally Taxable)	424,480,000	Post 3/31/19	Aa2	Post 3/31/19	AA-	Post 3/31/19	NR
NYSARC, Inc. Insured Revenue Bonds, Series 2007A (Ambac)	11,045,000	Aa2	Aa2	WR	WR	NR	NR
NYSARC, Inc. Revenue Bonds, Series 2010A	42,855,000	Aa2	Aa2	NR	NR	NR	NR
NYSARC, Inc. Revenue Bonds, Series 2012A	25,750,000	Aa2	Aa2	NR	NR	NR	NR
NYSARC, Inc. Revenue Bonds, Series 2015A	35,050,000	Aa2	Aa2	NR	NR	NR	NR
NYSARC, Inc. Revenue Bonds, Series 2017A	32,970,000	Aa2	Aa2	NR	NR	NR	NR
• NYSARC, Inc. Revenue Bonds, Series 2017B (Taxable)	1,530,000	Aa2	Aa2	NR	NR	NR	NR
Oceanside Library Insured Revenue Bonds, Series 2005 (Ambac)	4,240,000	Aa3	Aa3	NR	NR	NR	NR
 Pace University Revenue Bonds, Series 2013A 	95,840,000	NR	NR	BBB-	BBB-	NR	NR
Pace University Revenue Bonds, Series 2013B	19,670,000	NR	NR	WR	WR	NR	NR
Pratt Institute Revenue Bonds, Series 2015A	73,670,000	A2	A2	NR	NR	NR	NR
Pratt Institute Revenue Bonds, Series 2016	53,360,000	A2	A2	NR	NR	NR	NR
 Randolph Hopevale Union Free School District Private Placement Bonds, Series 2014 	5,645,000	NR	NR	NR	NR	NR	NR
 Residential Institutions for Children Revenue Bonds, Sub-Series 2008A-1 (SONYMA) 	53,835,000	Aa1	Aa1	NR	NR	WR	WR
 Rochester Institute of Technology Insured Revenue Bonds, Series 2006A (Ambac) 	57,675,000	A1	A1	NR	NR	NR	NR
 Rochester Institute of Technology Revenue Bonds, Series 2008A 	85,000,000	A1	WR (7/1/19)	NR	NR	NR	NR
 Rochester Institute of Technology Revenue Bonds, Series 2010 	78,085,000	A1	A1	NR	NR	NR	NR
Rochester Institute of Technology Revenue Bonds, Series 2012	146,030,000	A1	A1	NR	NR	NR	NR
Rochester Institute of Technology Revenue Bonds, Series 2019A	119,635,000	Post 3/31/19	A1	Post 3/31/19	NR	Post 3/31/19	NR
 Rochester Institute of Technology Revenue Bonds, Series 2019B (Federally Taxable) 	148,240,000	Post 3/31/19	A1	Post 3/31/19	NR	Post 3/31/19	NR
Rochester Institute of Technology Private Placement Bonds, Series 2019D (redefaily Taxable)	30,000,000	Post 3/31/19	NR	Post 3/31/19	NR	Post 3/31/19	NR
Rochester Institute of Technology Revenue Bonds, Series 2020A (Forward Delivery)	48,345,000	Post 3/31/19	A1	Post 3/31/19	NR	Post 3/31/19	NR
Rockefeller University Revenue Bonds, Series 2002A2 (reoffered in 2009)	50,000,000	Aa1/VMIG-1	Aa1/VMIG-1	AA+/A-1	AA+/A-1	NR	NR
Rockefeller University Revenue Bonds, Series 2002A2 (reoffered in 2009) Rockefeller University Revenue Bonds, Series 2008A (reoffered in 2012)	103,215,000	Aa1/VMIG-1	Aa1/VMIG-1	AA+/A-1		NR	NR
Rockefeller University Revenue Bonds, Series 2009A (reonered in 2012)	59,295,000	Aa1/MilG-1 Aa1	Aa1/VMIG-1 Aa1	AA/A-1		NR	NR
Rockefeller University Revenue Bonds, Series 2009A	100,000,000	Aa1	WR (3/2/20)	AA	WR (2/25/20)	NR	NR
Rockefeller University Revenue Bonds, Series 2003C	50,000,000	Aa1	Aa1	AA	AA	NR	NR
Rockefeller University Revenue Bonds, Series 2010A	26,465,000	Aa1	Aa1	AA	AA	NR	NR
Rockefeller University Revenue Bonds, Series 20128	51,390,000	Aa1	Aa1	AA	AA	NR	NR
Rockefeller University Private Placement Bonds, Series 2015A	119,190,000	NR	NR	 NR	 NR	NR	NR
Rockefeller University Private Placement Bonds, Series 20158 Rockefeller University Private Placement Bonds, Series 2015B	44,000,000	NR	NR	NR	NR	NR	NR
Rockefeller University Private Placement Bonds, Series 2013B Rockefeller University Private Placement Bonds, Series 2017A	100,445,000	NR	NR	NR	NR	NR	NR
Rockefeller University Revenue Bonds, Series 2017A	<u>46,770,000</u>	Post 3/31/19	Aa1	Post 3/31/19		Post 3/31/19	NR NR
Rockefeller University Revenue Bonds, Series 2019B (Green Bonds)	73,285,000	Post 3/31/19	Aa1	Post 3/31/19	<u> </u>	Post 3/31/19	NR
Rockefeller University Revenue Bonds, Series 2019C	89,365,000	Post 3/31/19	Aa1	Post 3/31/19	AA	Post 3/31/19	NR
 Rogers Memorial Library Revenue Bonds, Subseries 2016A 	2,760,000	Aaa	Aaa	NR	NR	NR	NR
				<u> </u>	ΛΛι/Λ 1ι	ND	ND
Royal Charter Properties-East, Inc. Revenue Bonds, Series 2006A (reoffered in 2008) (FNMA)	147,770,000	Aaa/VMIG-1	Aaa/VMIG-1	AA+/A-1+	AA+/A-1+	NR	NR
	147,770,000 23,610,000	Aaa/VMIG-1 Aaa/VMIG-1	WR (9/30/19)	AA+/A-1+ AA+/A-1+	AA+/A-1+ AA+/A-1+	NR	NR

- Siena College Private Placement Bonds, Subseries 2017-

<u>Key</u> :
WR = Rating Withdrawn ⁽¹⁾
NR - DASNY/Client did not request rating from this rating agency.
BOLD - rating changed
BLUE - Issued after 3/31/19
RED - Issue no longer outstanding as of 3/31/20
NA - not applicable
GREEN - Reoffered. Rating at 3/31/19 reflects rating prior to reoffering.

- Siena College Private Placement Bonds, Subseries 2017-2
- Skidmore College Revenue Bonds, Series 2011A
- Smithtown Special Library District Revenue Bonds, Series 2016
- St. Francis College Revenue Bonds, Series 2010
- St. Francis College Private Placement Bonds, Series 2014
- St. John's University Insured Revenue Bonds, Series 2007C (MBIA)
- St. John's University Revenue Bonds, Series 2008B-1 (Bank of America LOC)
- St. John's University Revenue Bonds, Series 2008B-2 (reoffered 10/18/12) (US Bank LOC)
- St. John's University Revenue Bonds, Series 2012A
- St. John's University Revenue Bonds, Series 2012B
- St. John's University Revenue Bonds, Series 2013A
- St. John's University Revenue Bonds, Series 2013B
- St. John's University Revenue Bonds, Series 2015A
- St. John's University Revenue Bonds, Series 2017A
- Ot Jacobillo College Devenue Devela, Ceries 2017
- St. Joseph's College Revenue Bonds, Series 2010
- Suffern Free Library Association Insured Revenue Bonds, Series 2012
- Teachers College Revenue Bonds, Series 2012A
- Teachers College Revenue Bonds, Series 2012B
- Teachers College Revenue Bonds, Series 2017
- Touro College Private Placement Bonds, Series 2013A
- Touro College Private Placement Dende, Cerico 2010/
- Touro College Private Placement Bonds, Series 2013B
- Touro College and University System Obligated Group Revenue Bonds, Series 2014A
- Touro College and University System Obligated Group Revenue Bonds, Series 2014B
- Touro College Private Placement Bonds, Series 2014A
- Touro College and University System Obligated Group Revenue Bonds, Series 2017
- Trevor Day School Private Placement Bonds, Series 2011
- Trevor Day School Private Placement Bonds, Series 2020

U

- United Cerebral Palsy Affiliates Pooled Loan Program No. 1 Insured Revenue Bonds, Series 2002A (Ambac)
- University of Rochester Revenue Bonds, Series 2003A (reoffered in 2008) (JP Morgan LOC)
- University of Rochester Revenue Bonds, Series 2003B (reoffered in 2008) (HSBC LOC)
- University of Rochester Revenue Bonds, Series 2003C (reoffered in 2008) (JP Morgan LOC)
- University of Rochester Revenue Bonds, Series 2007A-2
- University of Rochester Revenue Bonds, Series 2007B
- University of Rochester Revenue Bonds, Series 2009A
- University of Rochester Revenue Bonds, Series 2009B
- University of Rochester Revenue Bonds, Series 2009C
- University of Rochester Revenue Bonds, Series 2009E
- University of Rochester Revenue Bonds, Series 2006A-1 (reoffered in 2015) (Barclays Bank PLC LOC)
- University of Rochester Revenue Bonds, Series 2006B-1 (reoffered in 2015) (Barclays Bank PLC LOC)

_				FINGS		
Par Amount of		y's Rating		Rating		h Rating
Bonds Issued	3/31/2019	as of 3/31/20	3/31/2019	as of 3/31/20	3/31/2019	as of 3/31/20
27,000,000	NR	NR	NR	NR	NR	NR
32,425,000	A1	A1	NR	NR	NR	NR
14,865,000	Aa2	AAA (6/13/19)	NR	NR	NR	NR
25,000,000	NR	NR	BBB+	BBB+	NR	NR
12,585,000	NR	NR	NR	NR	NR	NR
124,425,000	A3	A3	A-	A-	NR	NR
67,780,000	Aa1/VMIG-1	Aa1/VMIG-1	AA/A-1	AA/A-1	NR	NR
67,760,000	Aa1/VMIG-1	Aa1/VMIG-1	AA-/A-1+	AA-/A-1+	NR	NR
48,460,000	A3	A3	A-	A-	NR	NR
43,930,000	A3	A3	A-	A-	NR	NR
57,935,000	A3	A3	A-	A-	NR	NR
5,995,000	A3	A3	A-	A-	NR	NR
104,705,000	A3	A3	A-	A-	NR	NR
42,580,000	A3	A3	A-	A-	NR	NR
27,795,000	Ba1	Ba1	NR	NR	NR	NR
4,825,000	Aa1	Aa1	NR	NR	NR	NR
30,115,000	A1	A1	A+	A+	NR	NR
30,360,000	A1	A1	A+	A+	NR	NR
43,390,000	A1	A1	A+	A+	NR	NR
19,520,000	NR	NR	NR	NR	NR	NR
1,875,000	NR	NR	NR	NR	NR	NR
55,960,000	NR	NR	NR	NR	BBB-	BBB-
38,325,000	NR	NR	NR	NR	BBB-	BBB-
41,475,000	NR	NR	NR	NR	NR	NR
64,015,000	NR	NR	NR	NR	BBB-	BBB-
65,500,000	NR	NR	NR	NR	NR	NR
62,460,000	Post 3/31/19	NR	Post 3/31/19	NR	Post 3/31/19	NR
16,095,000	WR	WR	WR	WR	NR	NR
31,250,000	Aa1VMIG-1	Aa1VMIG-1	AA+/A-1	AA+/A-1	NR	NR
34,350,000	Aa1VMIG-1	Aa1VMIG-1	AAA/A-1+	AAA/A-1+	NR	NR
71,075,000	Aa1VMIG-1	Aa1VMIG-1	AA+/A-1	AA+/A-1	NR	NR
20,534,067	Aa3	Aa3	WR	WR	WR	WR
40,290,000	Aa3	Aa3	WR	WR	WR	WR
 54,469,240	Aa3	Aa3	AA-	AA-	NR	NR
34,460,000	Aa3	Aa3	AA-	AA-	NR	NR
11,135,000	Aa3	Aa3	AA-	AA-	NR	NR
13,590,000	Aa3	Aa3	AA-	AA-	NR	NR
94,130,000	Aa1/VMIG-1	Aa1/VMIG-1			NR	NR
 17,050,000	Aa1/VMIG-1	Aa1/VMIG-1	AA+/A-1	AA+/A-1	NR	NR
 17,000,000			13131713 1	, , , , , , , , ,		

<u>Key</u> :	
WR = Rating Withdrawn ⁽¹⁾	
NR - DASNY/Client did not request rating from this rating agency.	
BOLD - rating changed	
BLUE - Issued after 3/31/19	
RED - Issue no longer outstanding as of 3/31/20	
NA - not applicable	
GREEN - Reoffered. Rating at 3/31/19 reflects rating prior to reoffering.	

V

- Vassar College Revenue Bonds, Series 2010
- Vaughn College of Aeronautics and Technology Private Placement Bonds, Series 2016A

W

- Wagner College Revenue Bonds, Series 1998 (reoffered/Private Placement in 2014)
 Wagner College Revenue Bonds, Series 2009 (reoffered/Private Placement in 2014)
- Υ
- Yeshiva University Revenue Bonds, Series 2009
- Yeshiva University Revenue Bonds, Series 2011A

			RA	TINGS			
Par Amount of	Mood	y's Rating	S&P	Rating	Fitch Rating		
Bonds Issued	3/31/2019	as of 3/31/20	3/31/2019	as of 3/31/20	3/31/2019	as of 3/31/20	
50,000,000	4.02	A _2	<u>^</u> .	<u> </u>	ND	NR	
54,420,000	NR	NR	BB-	BB-	NR	NR	
9,735,000	NR	NR	NR	NR	NR	NR	
28,600,000	NR	NR	NR	NR	NR	NR	
140,820,000	B3	B3	BBB-	BBB-	NR	NR	
90,000,000	B3	B3	BBB-	BBB-	NR	NR	
	Bonds Issued	Bonds Issued 3/31/2019 50,000,000 Aa3 50,000,000 Aa3 54,420,000 NR 9,735,000 NR 28,600,000 NR 140,820,000 B3	Bonds Issued 3/31/2019 as of 3/31/20 50,000,000 Aa3 Aa3 50,000,000 Aa3 Aa3 54,420,000 NR NR 9,735,000 NR NR 28,600,000 NR NR 140,820,000 B3 B3	Par Amount of Bonds Issued Moody's Rating S&P 3/31/2019 as of 3/31/20 3/31/2019 50,000,000 Aa3 Aa3 A+ 50,000,000 NR NR BB- 9,735,000 NR NR NR 140,820,000 B3 B3 BB-	Bonds Issued 3/31/2019 as of 3/31/20 3/31/2019 as of 3/31/20 50,000,000 Aa3 Aa3 A+ A+ 54,420,000 NR NR BB- BB- 9,735,000 NR NR NR NR 140,820,000 B3 B3 BB- BBB-	Par Amount of Bonds Issued Moody's Rating S&P Rating Fitcl 3/31/2019 as of 3/31/2019 as of 3/31/2019 as of 3/31/2019 3/31/2019 50,000,000 Aa3 Aa3 A+ A+ NR 50,000,000 NR NR BB- BB- NR 9,735,000 NR NR NR NR NR 9,735,000 NR NR NR NR NR 140,820,000 B3 B3 BBB- BBB- NR	

 Key:

 WR = Rating Withdrawn⁽¹⁾

 NR - DASNY/Client did not request rating from this rating agency.

 BOLD - rating changed

 BLUE - Issued after 3/31/19

 RED - Issue no longer outstanding as of 3/31/20

 NA - not applicable

 GREEN - Reoffered. Rating at 3/31/19 reflects rating prior to reoffering.

SALEN - Acolleted. Making at 0/51/19 tellects fating prof to reolient

PUBLIC DEBT ISSUANCES:

NEW YORK STATE CONDUIT PROGRAMS:

- Pledged Assessment Revenue Bonds, Series 2010A (Federally Taxable)
- Employer Assessment Revenue Bonds, Series 2013A (Federally Taxable)
- State University of New York Dormitory Facilities Revenue Bonds, Series 2013A
- State University of New York Dormitory Facilities Revenue Bonds, Series 2015A
- State University of New York Dormitory Facilities Revenue Bonds, Series 2015B
- State University of New York Dormitory Facilities Revenue Bonds, Series 2017A
- State University of New York Dormitory Facilities Revenue Bonds, Series 2018A
- State University of New York Dormitory Facilities Revenue Bonds, Series 2019A
- State University of New York Dormitory Facilities Revenue Bonds, Series 2019B (Federally Taxable)

JUDICIAL FACILITIES:

- Court Facilities Lease Revenue Bonds (The City of New York Issue), Series 2005A (partial Ambac)
- Court Facilities Lease Revenue Bonds (The County of Westchester Issue), Series 1998
- Court Facilities Lease Revenue Bonds (The City of New York Issue), Series 2005B (Muzuho Bank LOC) (reoffered in 2015)
- Court Facilities Lease Revenue Bonds (The County of Westchester Issue), Series 2016

MUNICIPAL FACILITIES:

- Municipal Health Facilities Improvement Program Lease Revenue Bonds (The City of New York Issue), Series 2006A (FGIC)
- Municipal Health Facilities Improvement Program Lease Revenue Bonds (The City of New York Issue), Series 2010A
- Municipal Health Facilities Improvement Program Lease Revenue Bonds (New York City Issue), 2010 Series 1
- Municipal Health Facilities Improvement Program Lease Revenue Bonds (New York City Issue), 2018 Series 1

MASTER BOCES PROGRAMS:

- Master BOCES Program Lease Revenue Bonds (Nassau County Issue), Series 2009 (partial Assured)
- Master BOCES Program Lease Revenue Bonds (Herkimer-Fulton-Hamilton-Otsego Issue), Series 2010 (Assured)
- Master BOCES Program Lease Revenue Bonds (Nassau County Issue), Series 2011 (partial Assured)
- Master BOCES Program Lease Revenue Bonds (St. Lawrence-Lewis Issue), Series 2011
- Master BOCES Program Lease Revenue Refunding Bonds (Broome-Tioga Issue), Series 2014A (BAM)
- Master BOCES Program Lease Revenue Refunding Bonds (Madison-Oneida Issue), Series 2014B (BAM)
- Master BOCES Program Lease Revenue Refunding Bonds (Wayne-Finger Lakes Issue), Series 2014C (BAM)
- Master BOCES Program Lease Refunding Revenue Bonds, Delaware, Chenango, Madison & Otsego Issue, Series 2015
- Master BOCES Program Lease Refunding Revenue Bonds, St. Lawrence-Lewis Issue, Series 2015
- Master BOCES Program Lease Refunding Revenue Bonds, Onondaga, Cortland and Madison Issue, Series 2015
- Master BOCES Program Lease Refunding Revenue Bonds, Oneida, Herkimer and Madison Issue, Series 2016
- Master BOCES Program Lease Refunding Revenue Bonds, Genesee Valley Issue, Series 2016
- Master BOCES Program Lease Refunding Revenue Bonds (Nassau County BOCES Issue) Series 2017

SCHOOL DISTRICTS REVENUE BOND FINANCING PROGRAMS:

- School Districts Revenue Bond Financing Program Revenue Bonds, Series 2002F (MBIA)
- School Districts Revenue Bond Financing Program Revenue Bonds, Series 2002H (MBIA)
- School Districts Revenue Bond Financing Program Revenue Bonds, Series 2004A (MBIA)
- School Districts Revenue Bond Financing Program Revenue Bonds, Series 2005D (MBIA)
- School Districts Revenue Bond Financing Program Revenue Bonds, Series 2008A (Assured)
- School Districts Revenue Bond Financing Program Revenue Bonds, Series 2008C (partial Assured)
- School Districts Revenue Bond Financing Program Revenue Bonds, Series 2008D (Assured)
- School Districts Revenue Bond Financing Program Revenue Bonds, Series 2009A (Assured)
- School Districts Revenue Bond Financing Program Revenue Bonds, Series 2009B (partial Assured)
- School Districts Revenue Bond Financing Program Revenue Bonds, Series 2009D (partial Assured)
 School Districts Revenue Bond Financing Program Revenue Bonds, Series 2009C (partial Assured)
- School Districts Revenue Bond Financing Program Revenue Bonds, Series 2009D (partial Assured)
- School Districts Revenue Bond Financing Program Revenue Bonds, Series 2009E (partial Assured)

			RA	TINGS			
Par Amount of	Mood	y's Rating	S&P	Rating	Fitc	h Rating	_
Bonds Issued	3/31/2019	as of 3/31/20	3/31/2019	as of 3/31/20	3/31/2019	as of 3/31/20	

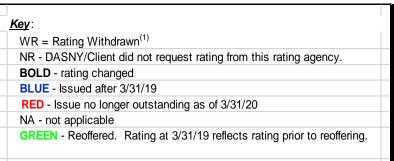
102,395,000	Aaa	Aaa	AAA	AAA	AAA	AAA	
369,700,000	Aaa	Aaa	AAA	AAA	AAA	AAA	_
440,025,000	Aa3	Aa3	A+	A+	A+	A+	
268,825,000	Aa3	Aa3	A+	A+	A+	A+	
286,225,000	Aa3	Aa3	NR	NR	A+	A+	
344,665,000	Aa3	Aa3	NR	NR	A+	A+	
134,070,000	Aa3	Aa3	NR	NR	A+	A+	
141,485,000	Post 3/31/19	Aa3	Post 3/31/19	NR	Post 3/31/19	A+	_
560,800,000	Post 3/31/20	Aa3	Post 3/31/20	NR	Post 3/31/20	A+	

383,230,000	Aa2	Aa2	AA-	AA-	AA-	AA-
133,007,717	Aa2	Aa2	AA	AA	AA+	AA (12/6/19)
125,500,000	Aa2/VMIG-1	Aa2/VMIG-1	AA-/NR	AA-/NR	AA-/F-1	AA-/F-1
22,485,000	Aa2	Aa2	AA	AA	AA+	AA (12/6/19)

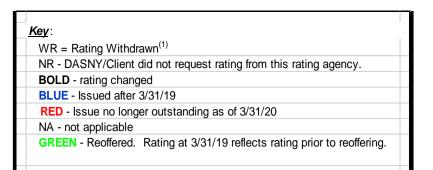
12,135,000	Aa2	Aa2	AA-	AA-	NR	NR
30,185,000	Aa2	Aa2	AA-	AA-	NR	NR
131,105,000	Aa2	Aa2	AA-	AA-	NR	NR
340,390,000	Aa2	Aa2	AA-	AA-	NR	NR

17,525,000	Aa2	WR (8/30/19)	AA	AA	AA	WR
14,200,000	Aa2	Aa2	AA	AA	NR	NR
24,785,000	NR	NR	A+	WR (8/16/19)	NR	NR
6,800,000	Aa2	Aa2	A+	A+	NR	NR
6,485,000	Aa2	Aa2	AA	AA	NR	NR
6,065,000	Aa2	Aa2	AA	AA	NR	NR
6,450,000	Aa2	Aa2	AA	AA	NR	NR
32,625,000	Aa2	Aa2	A+	A+	NR	NR
7,860,000	Aa2	Aa2	A+	A+	NR	NR
5,890,000	Aa2	Aa2	NR	NR	NR	NR
24,535,000	Aa2	Aa2	NR	NR	NR	NR
19,920,000	Aa2	Aa2	NR	NR	NR	NR
10,530,000	Aa2	Aa2	NR	NR	NR	NR

1,335,000	Aa3	Aa3	WR	WR	AA-	AA-
26,850,000	Baa2	Baa2	A+	A+	WR	WR
27,655,000	Aa3	WR (10/14/19)	A+	WR (12/9/19)	AA-	AA-
24,460,000	A1	Aa3 (6/13/19)	A+	A+	AA-	AA-
111,090,000	WR	WR	AA	AA	WR	WR
41,255,000	WR	WR	A+	A+	WR	WR
47,920,000	WR	WR	AA	AA	AA-	AA-
62,330,000	Aa3	Aa3	AA	AA	AA-	WR
180,655,000	Aa3	Aa3	A+	A+	WR	WR
157,580,000	Aa3	WR	A+	A+	WR	WR
15,825,000	Aa3	WR (10/1/19)	A+	WR (10/2/19)	AA-	WR (10/1/19)
2,345,000	A2	WR (1/28/20)	A+	WR (3/16/20)	AA-	AA-



SNY/Client did not request rating from this rating agency.	_			RA				
rating changed ssued after 3/31/19	Par Amount of	Mood	y's Rating	S&P	Rating	Fitc	h Rating	
sue no longer outstanding as of 3/31/20	Bonds Issued	3/31/2019	as of 3/31/20	3/31/2019	as of 3/31/20	3/31/2019	as of 3/31/20	
applicable Reoffered. Rating at 3/31/19 reflects rating prior to reoffering.								
School Districts Revenue Bond Financing Program Revenue Bonds, Series 2010A (Assured)	252,755,000	Aa3	Aa3	AA	AA	AA-	AA-	
School Districts Revenue Bond Financing Program Revenue Bonds, Series 2010B (Assured)	54,190,000	Aa3	Aa3	AA	AA	AA-	AA-	
School Districts Revenue Bond Financing Program Revenue Bonds, Series 2010C (Assured)	23,485,000	Aa3	Aa3	AA	AA	AA-	AA-	
School Districts Revenue Bond Financing Program Revenue Bonds, Series 2010D	4,625,000	Aa3	Aa3	A+	A+	AA-	AA-	
School Districts Revenue Bond Financing Program Revenue Bonds, Series 2011A	261,490,000	Aa3	Aa3	A+	A+	AA-	AA-	
 School Districts Revenue Bond Financing Program Revenue Bonds, Series 2011B (Assured) 	39,975,000	Aa3	Aa3	AA	AA	AA-	AA-	
 School Districts Revenue Bond Financing Program Revenue Bonds, Series 2011C 	8,125,000	Aa3	Aa3	A+	A+	AA-	AA-	
 School Districts Revenue Bond Financing Program Revenue Bonds, Series 2011D (Assured) 	17,725,000	Aa3	Aa3	AA	AA	AA-	AA-	
School Districts Revenue Bond Financing Program Revenue Bonds, Series 2011E (Assured)	13,495,000	A2	WR (4/1/19)	AA	WR (4/2/19)	AA-	WR	
School Districts Revenue Bond Financing Program Revenue Bonds, Series 2011F (partial Assured)	12,300,000	Aa2	WR (10/1/19)	A+	WR (10/2/19)	AA-	WR (10/1/19)	
School Districts Revenue Bond Financing Program Revenue Bonds, Series 2011G (partial Assured)	32,685,000	Aa3	WR (10/1/19)	A+	WR (10/2/19)	AA-	WR (10/1/19)	
 School Districts Revenue Bond Financing Program Revenue Bonds, Series 2011H (partial Assured) 	75,290,000	Aa3	Aa3	A+	A+	AA-	AA-	
School Districts Revenue Bond Financing Program Revenue Bonds, Series 2012A (partial Assured)	124,120,000	NR	NR	A+	A+	AA-	AA-	
School Districts Revenue Bond Financing Program Revenue Bonds, Series 2012B	22,065,000	Aa3	Aa3	A+	A+	AA-	AA-	
School Districts Revenue Bond Financing Program Revenue Bonds, Series 2012C	27,530,000	Aa3	Aa3	A+	A+	AA-	AA-	
School Districts Revenue Bond Financing Program Revenue Bonds, Series 2012D (partial Assured)	39,840,000	NR	NR	A+	A+	AA-	AA-	
 School Districts Revenue Bond Financing Program Revenue Bonds, Series 2012E (partial Assured) 	11,320,000	NR	NR	A+	A+	AA-	AA-	
 School Districts Revenue Bond Financing Program Revenue Bonds, Series 2012F (partial Assured) 	171,410,000	NR	NR	A+	A+	AA-	AA-	
School Districts Revenue Bond Financing Program Revenue Bonds, Series 2012G	79,370,000	NR	NR	AA-	AA-	AA-	AA-	
School Districts Revenue Bond Financing Program Revenue Bonds, Series 2012H	76,500,000	Aa3	Aa3	NR	NR	AA-	AA-	
School Districts Revenue Bond Financing Program Revenue Bonds, Series 2012J	22,265,000	NR	NR	AA-	AA-	AA-	AA-	
 School Districts Revenue Bond Financing Program Revenue Bonds, Series 2012K (partial Assured) 	6,425,000	NR	NR	A+	A+	AA-	AA-	
 School Districts Revenue Bond Financing Program Revenue Bonds, Series 2013A (partial Assured) 	35,270,000	NR	NR	A+	A+	AA-	AA-	
School Districts Revenue Bond Financing Program Revenue Bonds, Series 2013B	7,610,000	NR	NR	AA	AA	AA-	AA-	
School Districts Revenue Bond Financing Program Revenue Bonds, Series 2013C	28,430,000	NR	NR	AA-	AA-	AA-	AA-	
School Districts Revenue Bond Financing Program Revenue Bonds, Series 2013D	6,305,000	Aa3	Aa3	NR	NR	AA-	AA-	
 School Districts Revenue Bond Financing Program Revenue Bonds, Series 2013E (partial Assured) 	39,660,000	NR	NR	A+	A+	AA-	AA-	
 School Districts Revenue Bond Financing Program Revenue Bonds, Series 2013F (BAM) 	59,390,000	NR	NR	AA	AA	AA-	AA-	
 School Districts Revenue Bond Financing Program Revenue Bonds, Series 2014A (Assured) 	153,340,000	NR	NR	AA	AA	AA-	AA-	
 School Districts Revenue Bond Financing Program Revenue Bonds, Series 2014B 	6,960,000	Aa3	Aa3	NR	NR	AA-	AA-	
School Districts Revenue Bond Financing Program Revenue Bonds, Series 2014C	28,945,000	NR	NR	AA	AA	AA-	AA-	
School Districts Revenue Bond Financing Program Revenue Bonds, Series 2014D	8,710,000	Aa2	Aa2	NR	NR	AA-	AA-	
 School Districts Revenue Bond Financing Program Revenue Bonds, Series 2014E (Assured) 	39,005,000	NR	NR	AA	AA	AA-	AA-	
 School Districts Revenue Bond Financing Program Revenue Bonds, Series 2014F 	16,165,000	Aa3	Aa3	NR	NR	AA-	AA-	
 School Districts Revenue Bond Financing Program Revenue Bonds, Series 2015A (Assured) 	41,325,000	Aa3	Aa3	AA	AA	AA-	AA-	
 School Districts Revenue Bond Financing Program Revenue Bonds, Series 2015B (Assured) 	57,040,000	NR	NR	AA	AA	AA-	AA-	
 School Districts Revenue Bond Financing Program Revenue Bonds, Series 2015C (Assured) 	5,850,000	Aa3	Aa3	AA	AA	AA-	AA-	
 School Districts Revenue Bond Financing Program Revenue Bonds, Series 2015D (partial BAM) 	84,965,000	NR	NR	A+	A+	AA-	AA-	
 School Districts Revenue Bond Financing Program Revenue Bonds, Series 2015E (partial BAM) 	14,430,000	Aa3	Aa3	NR	NR	AA-	AA-	
 School Districts Revenue Bond Financing Program Revenue Bonds, Series 2015F (BAM) 	28,895,000	NR	NR	AA	AA	AA-	AA-	
 School Districts Revenue Bond Financing Program Revenue Bonds, Series 2016A (partial BAM) 	190,555,000	NR	NR	A+	A+	AA-	AA-	
School Districts Revenue Bond Financing Program Revenue Bonds, Series 2016B	14,880,000	Aa3	Aa3	NR	NR	AA-	AA-	
School Districts Revenue Bond Financing Program Revenue Bonds, Series 2016C	7,615,000	NR	NR	AA-	AA-	AA-	AA-	
School Districts Revenue Bond Financing Program Revenue Bonds, Series 2016D	3,615,000	NR	NR	AA	AA	AA-	AA-	
School Districts Revenue Bond Financing Program Revenue Bonds, Series 2016E (partial BAM)	80,505,000	NR	NR	A+	A+	AA-	AA-	
School Districts Revenue Bond Financing Program Revenue Bonds, Series 2016F	41,870,000	NR	NR	AA	AA	AA-	AA-	
School Districts Revenue Bond Financing Program Revenue Bonds, Series 2016G	37,010,000	NR	NR	AA-	AA-	AA-	AA-	
School Districts Revenue Bond Financing Program Revenue Bonds, Series 2016H	22,725,000	Aa3	Aa3	NR	NR	AA-	AA-	



- School Districts Revenue Bond Financing Program Revenue Bonds, Series 2016I (partial Assured)
- School Districts Revenue Bond Financing Program Revenue Bonds, Series 2016J (partial Assured)
- School Districts Revenue Bond Financing Program Revenue Bonds, Series 2016K (partial Assured)
- School Districts Revenue Bond Financing Program Revenue Bonds, Series 2017A (partial Assured)
- School Districts Revenue Bond Financing Program Revenue Bonds, Series 2017B (partial Assured)
- School Districts Revenue Bond Financing Program Revenue Bonds, Series 2017C (partial Assured)
- School Districts Revenue Bond Financing Program Revenue Bonds, Series 2017D
- School Districts Revenue Bond Financing Program Revenue Bonds, Series 2017E (partial BAM)
- School Districts Revenue Bond Financing Program Revenue Bonds, Series 2017F (partial BAM)
- School Districts Revenue Bond Financing Program Revenue Bonds, Series 2017G (partial BAM)
- School Districts Revenue Bond Financing Program Revenue Bonds, Series 2017H
- School Districts Revenue Bond Financing Program Revenue Bonds, Series 2017I (partial BAM)
- School Districts Revenue Bond Financing Program Revenue Bonds, Series 2017J
- School Districts Revenue Bond Financing Program Revenue Bonds, Series 2018A (partial Assured)
- School Districts Revenue Bond Financing Program Revenue Bonds, Series 2018B
- School Districts Revenue Bond Financing Program Revenue Bonds, Series 2018C
- School Districts Revenue Bond Financing Program Revenue Bonds, Series 2018D
- School Districts Revenue Bond Financing Program Revenue Bonds, Series 2018E (partial Assured)
- School Districts Revenue Bond Financing Program Revenue Bonds, Series 2019A (partial BAM)
- School Districts Revenue Bond Financing Program Revenue Bonds, Series 2019B
- School Districts Revenue Bond Financing Program Revenue Bonds, Series 2019C
- School Districts Revenue Bond Financing Program Revenue Bonds, Series 2019D
- School Districts Revenue Bond Financing Program Revenue Bonds, Series 2019E (BAM)

SPECIAL ACT SCHOOL DISTRICTS PROGRAM:

- Special Act School District (Little Flower Union Free School District) Private Placement Bonds, Series 2016
- George Junior Republic Union Free School District Private Placement Bonds, Series 2013

CITY UNIVERSITY:

- City University System Consolidated Revenue Bonds, Series 1993A
- City University System Consolidated Second General Resolution Revenue Bonds, Series 1993A
- City University System Consolidated Fifth General Resolution Revenue Bonds, Series 2005A (FGIC)
- City University System Consolidated Fifth General Resolution Revenue Bonds, Series 2006A
- City University System Consolidated Fifth General Resolution Revenue Bonds, Series 2008C (Bank of America LOC)
- City University System Consolidated Fifth General Resolution Revenue Bonds, Series 2008D (TD Banknorth LOC)
- City University System Consolidated Fifth General Resolution Revenue Bonds, Series 2008E
- City University System Consolidated Fifth General Resolution Revenue Bonds, Series 2010A

DEPARTMENT OF HEALTH:

- Department of Health of the State of New York Revenue Bonds, Series 2011A
- Department of Health Veterans Home Revenue Bonds, Series 2011A
- Department of Health of the State of New York Revenue Refunding Bonds, Series 2016A

MENTAL HEALTH SERVICES FACILITIES:

- Mental Health Services Facilities Improvement Revenue Bonds, Series 2003D-2 (Subseries D-2E) (RBC LOC)
- Mental Health Services Facilities Improvement Revenue Bonds, Series 2003D-2 (Subseries D-2F)
- Mental Health Services Facilities Improvement Revenue Bonds, Series 2007C (partial Assured)
- Mental Health Services Facilities Improvement Revenue Bonds, Series 2008B
- Mental Health Services Facilities Improvement Revenue Bonds, Series 2009A-1
- Mental Health Services Facilities Improvement Revenue Bonds, Series 2010A

SERVICE CONTRACTS:

- State of New York Consolidated Service Contract Refunding Revenue Bonds, Series 2009A
- State of New York Consolidated Service Contract Refunding Revenue Bonds, Series 2010

_	RATINGS Moody's Rating S&P Rating Fitch						
Par Amount of	Moody's Rating				Fitch Rating		
Bonds Issued	3/31/2019	as of 3/31/20	3/31/2019	as of 3/31/20	3/31/2019	as of 3/31/20	
10,140,000	NR	NR	A+	A+	- AA-	AA-	
18,975,000	NR	NR	A+	A+	AA-	AA-	
62,830,000	Aa3	Aa3	A+	A+	AA-	AA-	
92,135,000	NR	NR	A+	A+	AA-	AA-	
131,050,000	Aa3	Aa3	NR	NR	AA-	AA-	
39,485,000	NR	NR	AA-	AA-	AA-	AA-	
22,150,000	Aa2	Aa2	NR	NR	AA-	AA-	
17,690,000	NR	NR	A+	A+	AA-	AA-	
159,065,000	NR	NR	A+	A+	AA-	AA-	
116,745,000	Aa3	Aa3	NR	NR	AA-	AA-	
11,680,000	Aa2	Aa2	NR	NR	AA-	AA-	
8,895,000	NR	NR	A+	A+	AA-	AA-	
2,795,000	Aa3	Aa3	NR	NR	AA-	AA-	
423,535,000	Aa3	Aa3	NR	NR	AA-	AA-	
29,015,000	Aa2	Aa2	NR	NR	AA-	AA-	
29,155,000	NR	NR	AA	AA	AA-	AA-	
25,030,000	Aa1	Aa1	NR	NR	AA-	AA-	
78,495,000	Aa3	Aa3	NR	NR	AA-	AA-	
426,785,000	Post 3/31/19	Aa3	Post 3/31/19	NR	Post 3/31/19	AA-	
12,305,000	Post 3/31/19	Aa3	Post 3/31/19	NR	Post 3/31/19	AA-	
10,805,000	Post 3/31/19	Aa2	Post 3/31/19	NR	Post 3/31/19	AA-	
23,460,000	Post 3/31/19	NR	Post 3/31/19	AA	Post 3/31/19	AA-	
9,010,000	Post 3/31/19	Aa3	Post 3/31/19	NR	Post 3/31/19	AA-	
5,165,000	NR	NR	NR	NR	NR	NR	
9,082,000	NR	NR	NR	NR	NR	NR	
311,880,000	Aa2	Aa2	AA	AA	AA	AA	
271,775,000	Aa2	Aa2	AA	AA	AA	AA	
313,455,000	NR	NR	AA	AA	AA	AA	
35,225,000	NR	NR	AA	AA	WR	WR	
337,475,000	NR	NR	AA+/A-1	AA+/A-1	AAA/F1	AAA/F1	
150,100,000	NR	NR	AAA/A-1+	AAA/A-1+	AAA/F1+	AAA/F1+	
107,095,000	NR	NR	AA	AA	AA	WR	
196,205,000	NR	NR	AA	AA	AA	AA	
48,180,000	NR	NR	AA	AA	AA	AA	
11,535,000	NR	NR	AA	AA	AA	AA	
144,810,000	NR	NR	AA	AA	AA	AA	
99,700,000	NR	NR	AAA/A-1+	AAA/A-1+	AAA/F1+	AAA/F1+	
50,000,000	NR	NR	AA/A-1	AA/A-1	AA/F1+	AA/F1+	
140,545,000	NR	NR	WR	WR AA		WR	
81,175,000	NR	NR	WR	WR	AA	WR	
443,495,000	NR	NR	AA	WR (4/17/19)	AA	WR	
252,830,000	NR	NR	AA	AA	AA	AA	
607,160,000	NR	NR	ΑΑ	WR (9/23/19)	ΑΑ	WR	
120,275,000	Aa2	Aa2	NR	NR	AA	AA	
	Aaz	Aaz	INK	INK	AA	AA	

<u>Key</u>:

WR = Rating Withdrawn⁽¹⁾

- NR DASNY/Client did not request rating from this rating agency. **BOLD** - rating changed
- BLUE Issued after 3/31/19

RED - Issue no longer outstanding as of 3/31/20

NA - not applicable

GREEN - Reoffered. Rating at 3/31/19 reflects rating prior to reoffering.

STATE UNIVERSITY DORMITORY FACILITIES:

- State University Dormitory Facilities Issue Lease Revenue Bonds, Series 2008A
- State University Dormitory Facilities Issue Lease Revenue Bonds, Series 2009A
- State University Dormitory Facilities Issue Lease Revenue Bonds, Series 2010A
- State University Dormitory Facilities Issue Lease Revenue Bonds, Series 2011A
- State University Dormitory Facilities Issue Lease Revenue Bonds, Series 2012A

STATE UNIVERSITY EDUCATIONAL FACILITIES:

- State University Educational Facilities Revenue Bonds, Series 1993A
- State University Educational Facilities Revenue Bonds, Series 1993B
- State University Educational Facilities Revenue Bonds, Series 1994A (MBIA)
- State University Educational Facilities Issue, Series 2005A (partial FGIC)
- State University Educational Facilities Issue, Series 2012A

UPSTATE COMMUNITY COLLEGES:

• Upstate Community Colleges Revenue Bonds, Series 2005B (partial FGIC)

PERSONAL INCOME TAX (PIT):

PIT (EDUCATION)

- <u>State Personal Income Tax Revenue Refunding Bonds (Education)</u>, Series 2005B
- State Personal Income Tax Revenue Bonds (Education), Series 2008B
- State Personal Income Tax Revenue Bonds (Education), Series 2009A
- State Personal Income Tax Revenue Bonds (Education) Qualified School Construction Bonds, Series 2009 (Tax Credit Bonds)
- State Personal Income Tax Revenue Bonds (Education) Qualified School Construction Bonds, Series 2010 (Federally Taxable)

PIT (ECONOMIC DEVELOPMENT AND HOUSING)

• State Personal Income Tax Revenue Bonds (Economic Development and Housing), Series 2009A

PIT (HEALTHCARE)

• State Personal Income Tax Revenue Bonds (Healthcare), Series 2009A

PIT (GENERAL PURPOSE)

- State Personal Income Tax Revenue Bonds (General Purpose), Series 2009A
- State Personal Income Tax Revenue Refunding Bonds (General Purpose), Series 2009B (Refunding)
- State Personal Income Tax Revenue Bonds (General Purpose), Series 2009D
- State Personal Income Tax Revenue Bonds (General Purpose), Series 2009E (Federally Taxable)
- State Personal Income Tax Revenue Bonds (General Purpose), Series 2009F (Federally Taxable Build America Bonds)
- State Personal Income Tax Revenue Bonds (General Purpose), Series 2009G
- State Personal Income Tax Revenue Bonds (General Purpose), Series 2009H (Federally Taxable Build America Bonds)
- State Personal Income Tax Revenue Bonds (General Purpose), Series 2010A
- State Personal Income Tax Revenue Bonds (General Purpose), Series 2010C (Federally Taxable Build America Bonds)
- State Personal Income Tax Revenue Bonds (General Purpose), Series 2010D (Federally Taxable-Build America Bonds)
- State Personal Income Tax Revenue Bonds (General Purpose), Series 2010E
- State Personal Income Tax Revenue Bonds (General Purpose), Series 2010F
- State Personal Income Tax Revenue Bonds (General Purpose), Series 2010G (Federally Taxable)
- State Personal Income Tax Revenue Bonds (General Purpose), Series 2010H (Federally Taxable-Build America Bonds)
- State Personal Income Tax Revenue Bonds (General Purpose), Series 2011A
- State Personal Income Tax Revenue Bonds (General Purpose), Series 2011B (Federally Taxable)
- State Personal Income Tax Revenue Bonds (General Purpose), Series 2011C
- State Personal Income Tax Revenue Bonds (General Purpose), Series 2011E
- State Personal Income Tax Revenue Bonds (General Purpose), Series 2011F (Federally Taxable)

			RA	TINGS			
Par Amount of	Par Amount of Moody's Rating		S&P	Rating	Fitch Rating		
Bonds Issued	3/31/2019	as of 3/31/20	3/31/2019	as of 3/31/20	3/31/2019	as of 3/31/20	

129,375,000	WR	WR	AA-	AA-	NR	NR
100,120,000	Aa2	WR (7/1/19)	AA-	WR (7/2/19)	NR	NR
128,340,000	Aa2	Aa2	NR	NR	AA-	AA-
260,000,000	Aa2	Aa2	NR	NR	AA-	AA-
234,720,000	Aa2	Aa2	AA-	AA-	NR	NR
1,009,965,000	Aa2	Aa2	AA	AA	AA	AA
429,750,000	Aa2	WR (5/15/19)	AA	WR (5/16/19)	AA	WR
54,999,556	Aa2	Aa2	WR	WR	WR	WR
172,025,000	NR	NR	AA	AA	AA	AA
838,100,000	NR	NR	AA	AA	AA	AA
29,855,000	NR	NR	AA	AA	AA	AA
281 485 000	NR	NR	AA+	AA+	AA+	AA+
281,485,000		NR	<u>AA+</u>	AA+ AA+	<u>AA+</u>	WR
656,135,000						
291,630,000	NR	NR	AA+	AA+	AA+	WR
58,560,000	NR	NR	AA+	AA+	AA+	AA+
133,485,000	NR	NR	AA+	AA+	AA+	AA+
137,055,000	NR	NR	AA+	AA+	AA+	WR
84,730,000	NR	NR	AA+	WR	AA+	WR
583,885,000	NR	NR	AA+	WR	WR	WR
204,060,000	NR	NR	AA+	WR	AA+	AA+
404,540,000	NR	NR	AA+	WR	AA+	WR
101,210,000	NR	NR	AA+	WR	AA+	WR
755,810,000	NR	NR	AA+	AA+	AA+	AA+
91,110,000	NR	NR	AA+	WR	AA+	WR
286,525,000	NR	NR	AA+	AA+	AA+	WR
366,265,000	NR	NR	AA+	AA+	AA+	AA+
190,580,000	NR	NR	AA+	AA+	AA+	AA+
800,000,000	NR	NR	 		 AA+	
<u>562,510,000</u>	NR	NR	AA+	AA+	AA+	<u> </u>
55,490,000	NR	NR	AA+	AA+	AA+	AA+
149,455,000	NR	NR	AA+	WR (3/16/20)	AA+	WR (3/15/20)
549,405,000	NR	NR	AA+	AA+	AA+	AA+
643,370	NR	NR	AA+	AA+	AA+	WR
	NR	NR	AA+	AA+	AA+	AA+
30,260,000						
864,790,000	NR	NR	AA+	AA+	AA+	AA+
			AA+ AA+ AA+	AA+ AA+ AA+	AA+ AA+ AA+	AA+ AA+ AA+

 Key:	
WR = Rating Withdrawn ⁽¹⁾	
NR - DASNY/Client did not request rating from this rating agency.	
BOLD - rating changed	
BLUE - Issued after 3/31/19	
RED - Issue no longer outstanding as of 3/31/20	
NA - not applicable	
GREEN - Reoffered. Rating at 3/31/19 reflects rating prior to reoffering.	

State Personal Income Tax Revenue Bonds (General Purpose), Series 2011G	38,405,000	NR	NR	AA+	AA+	AA+	AA+
State Personal Income Tax Revenue Refunding Bonds (General Purpose), Series 2012A	1,814,925,000	NR	NR	AA+	AA+	AA+	AA+
State Personal Income Tax Revenue Bonds (General Purpose), Series 2012B	1,069,205,000	NR	NR	AA+	AA+	AA+	AA+
State Personal Income Tax Revenue Bonds (General Purpose), Series 2012C	61,860,000	NR	NR	AA+	AA+	AA+	AA+
State Personal Income Tax Revenue Bonds (General Purpose), Series 2012D	762,340,000	NR	NR	AA+	AA+	AA+	AA+
State Personal Income Tax Revenue Bonds (General Purpose), Series 2012E	54,715,000	NR	NR	AA+	AA+	AA+	AA+
State Personal Income Tax Revenue Bonds (General Purpose), Series 2012F (Federally Taxable)	60,500,000	NR	NR	AA+	AA+	AA+	AA+
State Personal Income Tax Revenue Bonds (General Purpose), Series 2013A	615,660,000	NR	NR	AA+	AA+	AA+	AA+
State Personal Income Tax Revenue Bonds (General Purpose), Series 2013B	44,610,000	NR	NR	AA+	AA+	AA+	AA+
State Personal Income Tax Revenue Bonds (General Purpose), Series 2014A	785,555,000	NR	NR	AA+	AA+	AA+	AA+
State Personal Income Tax Revenue Bonds (General Purpose), Series 2014C	1,075,950,000	NR	NR	AA+	AA+	AA+	AA+
State Personal Income Tax Revenue Bonds (General Purpose), Series 2014D	81,385,000	NR	NR	AA+	AA+	AA+	AA+
State Personal Income Tax Revenue Bonds (General Purpose), Series 2014E	468,290,000	Aa1	Aa1	AA+	AA+	NR	NR
State Personal Income Tax Revenue Bonds (General Purpose), Series 2014F	26,095,000	Aa1	Aa1	AA+	AA+	NR	NR
State Personal Income Tax Revenue Bonds (General Purpose), Series 2014G	55,825,000	Aa1	Aa1	AA+	AA+	NR	NR
State Personal Income Tax Revenue Bonds (General Purpose), Series 2015A	1,005,755,000	NR	NR	AA+	AA+	AA+	AA+
State Personal Income Tax Revenue Bonds (General Purpose), Series 2015B	1,043,650,000	Aa1	Aa1	AA+	AA+	NR	NR
State Personal Income Tax Revenue Bonds (General Purpose), Series 2015C	29,770,000	Aa1	Aa1	AA+	AA+	NR	NR
State Personal Income Tax Revenue Bonds (General Purpose), Series 2015D (Federally Taxable)	97,380,000	Aa1	Aa1	AA+	AA+	NR	NR
tate Personal Income Tax Revenue Bonds (General Purpose), Series 2015E	1,128,930,000	Aa1	Aa1	AA+	AA+	NR	NR
tate Personal Income Tax Revenue Bonds (General Purpose), Series 2016A (Group A)	77,640,000	Aa1	Aa1	AA+	AA+	NR	NR
tate Personal Income Tax Revenue Bonds (General Purpose), Series 2016A (Group B)	241,575,000	Aa1	Aa1	AA+	AA+	NR	NR
tate Personal Income Tax Revenue Bonds (General Purpose), Series 2016A (Group C)	295,455,000	Aa1	Aa1	AA+	AA+	NR	NR
tate Personal Income Tax Revenue Bonds (General Purpose), Series 2016B	22,590,000	Aa1	Aa1	AA+	AA+	NR	NR
tate Personal Income Tax Revenue Bonds (General Purpose), Series 2016C (Federally Taxable)	65,905,000	Aa1	Aa1	AA+	AA+	NR	NR
tate Personal Income Tax Revenue Bonds (General Purpose), Series 2016D	1,119,385,000	Aa1	Aa1	AA+	AA+	NR	NR
state Personal Income Tax Revenue Bonds (General Purpose), Series 2017A	1,750,395,000	Aa1	Aa1	AA+	AA+	NR	NR
tate Personal Income Tax Revenue Bonds (General Purpose), Series 2017B (Group 1)	566,975,000	Aa1	Aa1	AA+	AA+	NR	NR
State Personal Income Tax Revenue Bonds (General Purpose), Series 2017B (Group 2)	514,385,000	Aa1	Aa1	AA+	AA+	NR	NR
State Personal Income Tax Revenue Bonds (General Purpose), Series 2017B (Group 3)	528,830,000	Aa1	Aa1	AA+	AA+	NR	NR
State Personal Income Tax Revenue Bonds (General Purpose), Series 2017C	22,355,000	Aa1	Aa1	AA+	AA+	NR	NR
state Personal Income Tax Revenue Bonds (General Purpose), Series 2017D (Federally Taxable)	34,580,000	Aa1	Aa1	AA+	AA+	NR	NR
tate Personal Income Tax Revenue Bonds (General Purpose), Series 2018A	1,566,025,000	Aa1	Aa1	NR	NR	AA+	AA+
State Personal Income Tax Revenue Bonds (General Purpose), Series 2018B (Federally Taxable)	103,565,000	Aa1	Aa1	NR	NR	AA+	AA+
State Personal Income Tax Revenue Bonds (General Purpose), Series 2019A (Group 1)	394,600,000	Post 3/31/19	Aa1	Post 3/31/19	NR	Post 3/31/19	AA+
State Personal Income Tax Revenue Bonds (General Purpose), Series 2019A (Group 2)	390,995,000	Post 3/31/19	Aa1	Post 3/31/19	NR	Post 3/31/19	AA+
State Personal Income Tax Revenue Bonds (General Purpose), Series 2019A (Group 3)	394,400,000	Post 3/31/19	Aa1	Post 3/31/19	NR	Post 3/31/19	AA+
tate Personal Income Tax Revenue Bonds (General Purpose), Series 2019A (Group 4)	423,100,000	Post 3/31/19	Aa1	Post 3/31/19	NR	Post 3/31/19	AA+
State Personal Income Tax Revenue Bonds (General Purpose), Series 2019B (Federally Taxable)	23,430,000	Post 3/31/19	Aa1	Post 3/31/19	NR	Post 3/31/19	AA+
State Personal Income Tax Revenue Refunding Bonds (General Purpose), Series 2019C	79,000,000	Post 3/31/19	Aa1/VMIG1	Post 3/31/19	NR	Post 3/31/19	AA+/F1+
State Personal Income Tax Revenue Refunding Bonds (General Purpose), Series 2019D	1,973,575,000	Post 3/31/19	Aa1	Post 3/31/19	NR	Post 3/31/19	AA+
State Personal Income Tax Revenue Refunding Bonds (General Purpose), Series 2019E	39,460,000	Post 3/31/19	Aa1	Post 3/31/19	NR	Post 3/31/19	AA+ AA+
State Personal Income Tax Revenue Refunding Bonds (General Purpose), Series 2019F (Federally Taxable)	1,391,585,000	Post 3/31/19	Aa1	Post 3/31/19	NR	Post 3/31/19	AA+

STATE SALES TAX:

 State Sales Tax Revenue Bonds, Series 2013A 	959,795,000	NR	NR	AA+	AA+	AA+	AA+
 State Sales Tax Revenue Bonds, Series 2014A 	1,044,080,000	Aa1	Aa1	AA+	AA+	NR	NR
 State Sales Tax Revenue Bonds, Series 2015A 	1,523,100,000	Aa1	Aa1	AA+	AA+	NR	NR
 State Sales Tax Revenue Bonds, Series 2015B (Group A) 	291,000,000	NR	NR	AA+	AA+	AA+	AA+
 State Sales Tax Revenue Bonds, Series 2015B (Group B) 	493,815,000	NR	NR	AA+	AA+	AA+	AA+
 State Sales Tax Revenue Bonds, Series 2015B (Group C) 	151,560,000	NR	NR	AA+	AA+	AA+	AA+
 State Sales Tax Revenue Bonds, Series 2016A (Group A) 	399,680,000	NR	NR	AA+	AA+	AA+	AA+
 State Sales Tax Revenue Bonds, Series 2016A (Group B) 	302,990,000	NR	NR	AA+	AA+	AA+	AA+
 State Sales Tax Revenue Bonds, Series 2016A (Group C) 	386,700,000	NR	NR	AA+	AA+	AA+	AA+
 State Sales Tax Revenue Bonds, Series 2017A (Group A) 	334,065,000	NR	NR	AA+	AA+	AA+	AA+

			RA	TINGS			
Par Amount of	Moody's Rating		S&P	Rating	Fitch Rating		
Bonds Issued	3/31/2019	as of 3/31/20	3/31/2019	as of 3/31/20	3/31/2019	as of 3/31/20	

Key:	
WR = Rating Withdrawn ⁽¹⁾	
NR - DASNY/Client did not request rating from this rating agency.	
BOLD - rating changed	
BLUE - Issued after 3/31/19	
RED - Issue no longer outstanding as of 3/31/20	
NA - not applicable	
GREEN - Reoffered. Rating at 3/31/19 reflects rating prior to reoffering.	
	WR = Rating Withdrawn ⁽¹⁾ NR - DASNY/Client did not request rating from this rating agency. BOLD - rating changed BLUE - Issued after 3/31/19 RED - Issue no longer outstanding as of 3/31/20 NA - not applicable

 State Sales Tax Revenue Bonds, Series 2017A (Group B) 	463,445,000	NR	NR	AA+	AA+	AA+	AA+
 State Sales Tax Revenue Bonds, Series 2017A (Group C) 	510,555,000	NR	NR	AA+	AA+	AA+	AA+
State Sales Tax Revenue Bonds, Series 2017B (Federally Taxable)	72,485,000	NR	NR	AA+	AA+	AA+	AA+
State Sales Tax Revenue Bonds, Series 2018A (Group 1)	171,695,000	Aa1	Aa1	AA+	AA+	NR	NR
State Sales Tax Revenue Bonds, Series 2018A (Group 2)	364,825,000	Aa1	Aa1	AA+	AA+	NR	NR
State Sales Tax Revenue Bonds, Series 2018A (Group 3)	349,090,000	Aa1	Aa1	AA+	AA+	NR	NR
State Sales Tax Revenue Bonds, Series 2018A (Group 4)	377,710,000	Aa1	Aa1	AA+	AA+	NR	NR
State Sales Tax Revenue Bonds, Series 2018B (Federally Taxable)	66,405,000	Aa1	Aa1	AA+	AA+	NR	NR
State Sales Tax Revenue Bonds, Series 2018C (Group 1)	367,240,000	NR	NR	AA+	AA+	AA+	AA+
State Sales Tax Revenue Bonds, Series 2018C (Group 2)	405,485,000	NR	NR	AA+	AA+	AA+	AA+
State Sales Tax Revenue Bonds, Series 2018C (Group 3)	444,310,000	NR	NR	AA+	AA+	AA+	AA+
State Sales Tax Revenue Bonds, Series 2018C (Group 4)	490,575,000	NR	NR	AA+	AA+	AA+	AA+
State Sales Tax Revenue Bonds, Series 2018D (Federally Taxable)	73,905,000	NR	NR	AA+	AA+	AA+	AA+
State Sales Tax Revenue Bonds, Series 2018E (Group 1)	395,295,000	Aa1	Aa1	AA+	AA+	NR	NR
State Sales Tax Revenue Bonds, Series 2018E (Group 2)	441,650,000	Aa1	Aa1	AA+	AA+	NR	NR
State Sales Tax Revenue Bonds, Series 2018E (Group 3)	388,800,000	Aa1	Aa1	AA+	AA+	NR	NR
State Sales Tax Revenue Bonds, Series 2018E (Group 4)	366,515,000	Aa1	Aa1	AA+	AA+	NR	NR
State Sales Tax Revenue Bonds, Series 2018F (AMT)	19,880,000	Aa1	Aa1	AA+	AA+	NR	NR
State Sales Tax Revenue Bonds, Series 2018G (Federally Taxable)	80,245,000	Aa1	Aa1	AA+	AA+	NR	NR

(1) No dates indicated because dates for withdrawn ratings are unavailable after bond issues become inactive on the Rating Agency websites.

(2) New York Downtown Hospital (NYDH) merged with The New York and Presbyterian Hospital (NYPH) on July 2, 2013. NYPH assumed all of the obligations of and restrictions on NYDH under the NYDH Loan Agreement.

Disclaimer:

The Authority has contracted with Moody's Investors Service, Inc., Standard & Poor's Financial Services LLC and Fitch Ratings Ltd. to obtain ratings on all outstanding Authority bonds. Any reproduction and distribution of this information in any form is strictly prohibited. The information was obtained from these sources and because of the possibility of human and mechanical error as well as other factors, the information is provided "as is" without warranty of any kind.

S&P Disclaimer Notice: Reproduction of any information, data or material, including ratings ("Content") in any form is prohibited except with the prior written permission of the relevant party. Such party, its affiliates and suppliers ("Content Providers") do not guarantee the accuracy, adequacy, completeness, timeliness or availability of any Content and are not responsible for any errors or omissions (negligent or other wise), regardless of the cause, or for the results obtained from the use of such Content. In no event shall Content Providers be liable for any damages, costs, expenses, legal fees, or losses (including lost income or lost profit and opportunity cots) in connection with any use of the Content. A reference to a particular investment or security, a rating or any observation concerning an investment that is part of the Content is not a recommendation to buy, sell or hold such investment or security, does not address the suitability of an investment or security and should not be relied on as investment advice. Credit ratings are statements of opinions and are not statements of fact.

Acronyms:	
Ambac	Ambac Assurance Corporation
Assured	Assured Guaranty
BAM	Build America Mutual Assuarnce Company
CIFG	CDC IXIS Financial Guaranty NA, Inc.
FGIC	Financial Guaranty Insruance Company
FHA	Federal Housing Administration
FNM A	Fannie Mae
FSA	Finanical Security Assurance Inc.
HSBC	HSBC Bank USA
LOC	Letter of Credit
MBIA	MBIA Insurance Corporation
RBC	Royal Bank of Canada
SONYM A	State of New York Mortgage Agency
Syncora	Syncora Capital Assurance, Inc.
XLCA	XL Capital Assurance

	RATINGS							
Par Amount of	Moody's Rating		S&P	Rating	Fitch Rating			
Bonds Issued	3/31/2019	as of 3/31/20	3/31/2019	as of 3/31/20	3/31/2019	as of 3/31/20		