## **Bonds and Notes Outstanding Ratings Report Fiscal Years Ending 2015 and 2016**



Disclaimer: Ratings were obtained from Moody's Investors Service, Inc., Standard & Poor's Financial Services LLC and Fitch Ratings Ltd. websites. Permission for reproduction and distribution of this information in any form is prohibited.

<u>Кеу</u> :
WR = Rating Withdrawn
NR - DASNY/Client did not request rating from this rating agency.
BOLD - rating changed
BLUE - Issued after 3/31/15
RED - Issue no longer outstanding as of 3/31/16
NA - not applicable
GREEN - Reoffered. Rating at 3/31/15 reflects rating prior to reoffering.

_			RA <sup>-</sup>	TINGS		
Par Amount of	Mood	y's Rating	S&P	Rating	Fitcl	h Rating
Bonds Issued	3/31/2015	as of 3/31/16	3/31/2015	as of 3/31/16	3/31/2015	as of 3/31/16

#### **DASNY DEBT ISSUANCES:**

#### **HEALTH CARE:**

Adult Day Care Revenue Bonds, Series 2005 (SONYMA)	\$ 13,355,000	Aa1	Aa1	NR	NR	NR	NR
AIDS Long-Term Health Care Facilities Revenue Bonds, Series 2005 (SONYMA)	50,905,000	Aa1	Aa1	NR	NR	NR	NR
Albany Medical Center Hospital FHA-Insured Mortgage Hospital Revenue Bonds, Subseries 2004A-1 (FHA w/Assured wrap)	96,815,000	A2	A2	AA	AA	NR	NR
Bishop Henry B. Hucles Nursing Home, Inc. Revenue Bonds, Series 2006 (SONYMA)	29,345,000	Aa1	Aa1	NR	NR	NR	NR
Blythedale Children's Hospital Revenue Bonds, Series 2009 (TD Bank LOC)	27,000,000	Aa3/VMIG-1	Aa2/VMIG-1 (5/15/15)	NR	NR	NR	NR
Bronx-Lebanon Hospital Center Revenue Bonds, Series 2009 (TD Bank LOC)	36,510,000	Aa3	Aa2 (5/15/15)	NR	NR	NR	NR
Buena Vida Nursing Home Revenue Bonds, Series 2013A (SONYMA)	25,750,000	Aa1	Aa1	NR	NR	AA-	AA-
<ul> <li>Cabrini of Westchester Project GNMA Collateralized Revenue Bonds, Series 2006 (FHA)</li> </ul>	51,775,000	NR	NR	AA+	AA+	NR	NR
• Catholic Health Services of Long Island Obligated Group Revenue Bonds (Mercy Medical Center) Revenue Bonds, Series 1999B (PARS) (MBIA)	51,950,000	A3	A3	AA-	AA-	BBB+	BBB+
Catholic Health System Obligated Group Revenue Bonds, Series 2006A (Mercy Hospital of Buffalo) (HSBC LOC)	13,360,000	A1/VMIG-1	A1/VMIG-1	NR	NR	NR	NR
• Catholic Health System Obligated Group Revenue Bonds, Series 2006B (Sisters of Charity Hospital of Buffalo, New York) (HSBC LOC)	30,295,000	A1/VMIG-1	A1/VMIG-1	NR	NR	NR	NR
• Catholic Health System Obligated Group Revenue Bonds, Series 2006C (Kenmore Mercy Hospital) (HSBC LOC)	16,730,000	A1/VMIG-1	A1/VMIG-1	NR	NR	NR	NR
• Catholic Health System Obligated Group Revenue Bonds, Series 2006D (St. Joseph of Cheektowaga, New York) (HSBC LOC)	8,435,000	A1/VMIG-1	A1/VMIG-1	NR	NR	NR	NR
Catholic Health System Obligated Group Revenue Bonds, Series 2008 (Mercy Hospital of Buffalo) (HSBC LOC)	24,700,000	A1/VMIG-1	A1/VMIG-1	NR	NR	NR	NR
Catholic Health System Obligated Group Revenue Bonds (Kenmore Mercy Hospital), Series 2012A	14,235,000	Baa1	Baa1	BBB+	BBB+	BBB+	BBB+
Catholic Health System Obligated Group Revenue Bonds (Mercy Hospital of Buffalo), Series 2012B	3,080,000	Baa1	Baa1	BBB+	BBB+	BBB+	BBB+
Coburg Village, Inc. Private Placement Bonds, Series 2011	19,585,000	NR	NR	NR	NR	NR	NR
<ul> <li>Concord Nursing Home, Inc. Project GNMA Collateralized Revenue Bonds, Series 2007 (GNMA)</li> </ul>	18,690,000	NR	NR	WR	WR	NR	NR
• Eger Health Care and Rehabilitation Center FHA-Insured Mortgage Revenue Bonds, Series 2000 (FHA)	12,100,000	NR	NR	WR	WR	NR	NR
• F.F.T. Senior Communities, Inc. Revenue Bonds, Series 2012 (HSBC LOC)	14,680,000	A1/VMIG-1	A1/VMIG-1	NR	NR	NR	NR
<ul> <li>Health Center (Brookdale Family Care Center/St. Mary's Center) Revenue Bonds, Series 2006 (SONYMA)</li> </ul>	21,900,000	Aa1	Aa1	NR	NR	NR	NR
• Health Quest Systems, Inc. Obligated Group Revenue Bonds, Series 2007A (Assured)	14,280,000	A3	A3	AA	AA	NR	NR
Health Quest Systems, Inc. Obligated Group Revenue Bonds, Series 2007B (Assured)	47,300,000	A3	A3	AA	AA	NR	NR
• Health Quest Systems, Inc. Obligated Group Revenue Bonds, Series 2007C (Federally Taxable) (Assured)	7,755,000	A3	A3	AA	AA	NR	NR

_			RA	TINGS		
Par Amount of	Mood	y's Rating	S&P	Rating	Fitc	h Rating
Bonds Issued	3/31/2015	as of 3/31/16	3/31/2015	as of 3/31/16	3/31/2015	as of 3/31/16

Highland Community Development Corporation Revenue Bonds, 1994B Issue (HSBC LOC)	13,000,000	A1/VMIG-1	A1/VMIG-1	AA-/A-1+	AA-/A-1+	NR	NR
Highland Hospital of Rochester Revenue Bonds, Series 2010	11,000,000	A2	A2	Α	А	NR	NR
Hospital for Special Surgery FHA-Insured Mortgage Hospital Revenue Bonds, Series 2005 (FHA w/MBIA wrap)	61,235,000	A3	A3	AA-	AA-	NR	NR
Hospital for Special Surgery FHA-Insured Mortgage Hospital Revenue Bonds, Series 2009 (FHA)	82,955,000	Aa2	Aa2	AA+	AA+	NR	NR
Hudson Valley Hospital Center FHA-Insured Mortgage Hospital Revenue Bonds, Series 2007 (FHA w/Assured wrap)	75,065,000	A2	A2	AA	AA	NR	NR
<ul> <li>Kaleida Health FHA-Insured Mortgage Hospital Revenue Bonds, Series 2006 (FHA)</li> </ul>	81,810,000	NR	NR	WR	WR	NR	NR
Kingsbrook Jewish Medical Center FHA-Insured Mortgage Hospital Revenue Bonds, Series 1998 (FHA w/MBIA wrap)	23,865,000	A3	A3	AA-	AA-	NR	NR
<ul> <li>Memorial Sloan-Kettering Cancer Center Revenue Bonds, Series 1998 (MBIA)</li> </ul>	150,000,000	Aa3	Aa3	AA-	AA-	AA	AA
Memorial Sloan-Kettering Cancer Center Revenue Bonds, Series 2008A1	161,990,000	Aa3	Aa3	AA-	AA-	AA	AA
Memorial Sloan-Kettering Cancer Center Revenue Bonds, Series 2008A2	281,165,000	Aa3	Aa3	AA-	AA-	AA	AA
Memorial Sloan-Kettering Cancer Center Revenue Bonds, Series 2012	89,525,000	Aa3	Aa3	AA-	AA-	AA	AA
• Memorial Sloan-Kettering Cancer Center Revenue Bonds, 2006 Series 1	100,000,000	Aa3	Aa3	AA-	AA-	AA	AA
Memorial Sloan-Kettering Cancer Center Revenue Bonds, 2006 Series 2	115,085,000	Aa3	Aa3	AA-	AA-	AA	AA
Memorial Sloan-Kettering Cancer Center Private Placement Bonds, 2010 Series 1	80,000,000	NR	NR	NR	NR	NR	NR
Memorial Sloan-Kettering Cancer Center Tivate Flacement Bonds, 2010 Series 1      Memorial Sloan-Kettering Cancer Center Revenue Bonds, 2012 Series 1	262,265,000	Aa3	Aa3	AA-	AA-	AA	AA
Memorial Sloan-Kettering Cancer Center Private Placement Bonds, 2015 Series 1	100,000,000	Post 3/31/15	NR	Post 3/31/15	NR	Post 3/31/15	NR
Miriam Osborn Memorial Home Association Revenue Bonds, Series 2012	45,115,000	NR	NR	NR	NR	A-	A-
Montefiore Medical Center FHA-Insured Mortgage Hospital Revenue Bonds, Series 2004 (FHA w/FGIC wrap)	189,330,000	A3	A3	AA-	AA-	NR	NR
Montefiore Medical Center FHA-Insured Mortgage Hospital Revenue Bonds, Series 2005 (FHA w/FGIC wrap)	152,185,000	A3	A3	AA-	AA-	NR	NR
Montefiore Medical Center FHA-Insured Mortgage Hospital Revenue Bonds, Series 2008 (FHA)	126,000,000	Baa3	Ba1 (8/13/15)	BBB	A- (4/20/15)	NR	NR
Mount Sinai Hospital Obligated Group Revenue Bonds, Series 2010A	331,195,000	A3	A3	A-	A- (4/20/13) A-	Δ	Δ
Mount Sinai Hospital Obligated Group Revenue Bonds, Series 2011A	65,390,000	A3	A3	A-	A-	Δ	Δ
Mount Cinal Hospital Obligated Group Nevenue Bonas, Cenes 201177	00,000,000	710	710	71	7.	/ \	, , , , , , , , , , , , , , , , , , ,
	100 740 000	ND	ND	WD	WD	ND	ND
New York Hospital Medical Center of Queens FHA-Insured Mortgage Hospital Revenue Bonds, Series 2007 (FHA)  North Charalter Hospital Medical Center of Queens FHA-Insured Mortgage Hospital Revenue Bonds, Series 2007 (FHA)  North Charalter Hospital Medical Center of Queens FHA-Insured Mortgage Hospital Revenue Bonds, Series 2007 (FHA)	188,740,000	NR	NR	WR	WR	NR	NR
North Shore-Long Island Jewish Obligated Group Revenue Bonds, Series 2003  North Shore-Long Island Jewish Obligated Group Revenue Bonds, Series 2003	81,230,000	A3	A3	NR	NR	A	A
• North Shore-Long Island Jewish Obligated Group Revenue Bonds, Series 2005 (Subseries 2005A) (remarketed in 2006)	121,100,000	A3	A3	NR	NR	A	A
North Shore-Long Island Jewish Obligated Group Revenue Bonds, Series 2005 (Subseries 2005B)	10,390,000		A3	NR	NR	A	Α
North Shore-Long Island Jewish Obligated Group Revenue Bonds, Series 2007A	161,545,000	A3	A3	NR	NR	A	Α
North Shore-Long Island Jewish Obligated Group Revenue Bonds, Series 2007B	123,265,000	A3	A3	NR	NR	Α	Α
North Shore-Long Island Jewish Obligated Group Revenue Bonds, Series 2009A	235,615,000	A3	A3	A-	Α-	A	Α
<ul> <li>North Shore-Long Island Jewish Obligated Group Revenue Bonds, Series 2009B (reoffered 6/27/12)</li> </ul>	50,000,000	A3	A3	A-	A-	A	A
North Shore-Long Island Jewish Obligated Group Revenue Bonds, Series 2009C (reoffered 6/27/12)	37,500,000	A3	A3	A-	Α-	A	Α
North Shore-Long Island Jewish Obligated Group Revenue Bonds, Series 2009D (reoffered 6/27/12)	37,500,000	A3	A3	Α-	A-	A	A
North Shore-Long Island Jewish Obligated Group Revenue Bonds, Series 2009E	60,890,000	A3	A3	A-	A-	<u>A</u>	A
North Shore-Long Island Jewish Obligated Group Revenue Bonds, Series 2011A	392,200,000	A3	A3	A-	A-	<u>A</u>	Α
North Shore-Long Island Jewish Obligated Group Revenue Bonds, Series 2012A	48,930,000	A3	A3	A-	A-	Α	A
North Shore-Long Island Jewish Obligated Group Revenue Bonds, Series 2015A	503,640,000		A3	Post 3/31/15	Α-	Post 3/31/15	A
<ul> <li>Northern Westchester Hospital Association Revenue Bonds, Series 2009 (TD Bank LOC)</li> </ul>	17,000,000	Aa3/VMIG-1	Aa2/VMIG-1 (5/15/15)	NR	NR	NR	NR
Nottingham Retirement Community, Inc. Revenue Bonds, Series 2010A (SONYMA)	14,015,000	Aa1	Aa1	NR	NR	NR	NR
Nursing Homes Revenue Bonds, 1995 Issue A (JP Morgan LOC)	63,105,000	Aa3	Aa2 (5/28/15)	NR	NR	NR	NR
NYU Hospitals Center Revenue Bonds, Series 2006A	94,590,000	A3	A3	A-	A-	A-	A-
NYU Hospitals Center Revenue Bonds, Series 2011A	130,930,000	A3	A3	A-	A-	A-	A-

_			RATINGS  S&P Rating  3/31/2015 as of 3/31/16  3/31/2015 as of 3/31/16			
Par Amount of	Mood	y's Rating	S&P	Rating	Fitc	h Rating
Bonds Issued	3/31/2015	as of 3/31/16	3/31/2015	as of 3/31/16	3/31/2015	as of 3/31/16

NYU Hospitals Center Revenue Bonds, Series 2014	77,700,000	A3	A3	A-	A-	A-	A-
NYU Hospitals Center Revenue Bonds, Series 2014 (dated January 2015)	117,310,000	A3	A3	A-	A-	A-	A-
Orange Regional Medical Center Obligated Group Revenue Bonds, Series 2008	261,345,000	Ba1	Ba1	NR	NR	BB+	BB+
Orange Regional Medical Center Obligated Group Revenue Bonds, Series 2015	66,100,000	Post 3/31/15	Ba1	Post 3/31/15	NR	Post 3/31/15	BB+
Ozanam Hall of Queens Nursing Home, Inc. Revenue Bonds, Series 2006 (Allied Irish LOC)	39,475,000	Ba3	Baa2 (11/23/15)	NR	NR	NR	NR
Providence Rest Insured Revenue Bonds, Series 2005	41,320,000	NR	NR	WR	WR	NR	NR
Rochester Friendly Home Revenue Bonds, Series 2008 (M&T LOC)	16,745,000	NR	NR	A/A-1	A/A-1	NR	NR
the state of the s	12,12,000						
St. Mary's Hospital for Children Private Placement Bonds, Series 2010	102,200,000	NR	NR	NR	NR	NR	NR
• Samaritan Medical Center Revenue Bonds, Series 2009A-1 (Subseries 1 (Reoffered in 2010 - Private Placement) (KeyBank LOC)	30,000,000	NR	NR	NR	NR	NR	NR
Samaritan Medical Center Revenue Bonds, Series 2009B (HSBC LOC)	23,945,000	A1/VMIG-1	A1/VMIG-1	NR	NR	NR	NR
Secured Hospital Revenue Refunding Bonds (Brookdale Hospital), Series 1998J	140,960,000	Aa2	Aa2	AA	AA	WR	WR
Secured Hospital Revenue Refunding Bonds (North General Hospital), Series 2003	138,135,000	NR	NR	AA	AA	AA	AA
• Secured Hospital Revenue Refunding Bonds (The Bronx-Lebanon Hospital Center), Series 2006	97,065,000	NR	NR	AA	AA	NR	NR
Secured Hospital Revenue Refunding Bonds (Interfaith Medical Center), Series 2007	122,475,000	NR	NR	AA	AA	NR	NR
• Secured Hospital Revenue Refunding Bonds (New York Downtown Hospital), Series 2011 <sup>(1)</sup>	32,570,000	Aa2	Aa2	AA	AA	AA	AA
Secured Hospital Revenue Refunding Bonds (Wyckoff Heights Medical Center), Series 2015	58,875,000	NR	NR	AA	AA	AA	AA
• SS Joachim & Anne Residence Revenue Bonds, Series 2002 (Allied Irish LOC)	24,035,000	Ba3	Baa3 (5/21/15)	NR	NR	NR	NR
<ul> <li>Teresian House Housing Corporation Revenue Bonds, Series 2003 (remarketed in 2009) (M&amp;T LOC)</li> </ul>	18,740,000	NR	NR	A/A-1	A/A-1	NR	NR
<ul> <li>United Health Services Hospitals, Inc. FHA-Insured Mortgage Hospital Revenue Bonds, Series 2009 (FHA)</li> </ul>	28,880,000	NR	NR	WR	WR	NR	NR
United Health Services Hospitals, Inc. Private Placement Bonds, Series 2010	20,000,000	NR	NR	NR	NR	NR	NR
• United Health Services Hospitals, Inc. Obligated Group Private Placement Bonds, Series 2015	22,900,000	NR	NR	NR	NR	NR	NR
	• •						
• White Plains Hospital Medical Center FHA-Insured Mortgage Hospital Revenue Bonds, Series 2004 (FHA)	32,330,000	NR	NR	WR	WR	NR	NR
white rialis hospital inequal center rha-insured inortgage hospital Revenue bonds, Series 2004 (rha)	32,330,000	INIX	INL	VVIC	VVIT	INIX	

_			RA <sup>-</sup>	TINGS		
Par Amount of	Mood	y's Rating	S&P	Rating	Fitc	h Rating
Bonds Issued	3/31/2015	as of 3/31/16	3/31/2015	as of 3/31/16	3/31/2015	as of 3/31/16

### MCFFA DEBT ISSUANCES (2):

#### **HEALTH CARE:**

Adult Day Care Project Revenue Bonds, 1995 Series A (SONYMA)	39,840,000	Aa1	Aa1	NR	NR	NR	NR
<ul> <li>Hospital Insured Mortgage Revenue Bonds, 2004 Series A (New York and Presbyterian Hospital) (FHA w/Assured wrap)</li> </ul>	312,490,000	A2	A2	NR	NR	NR	NR

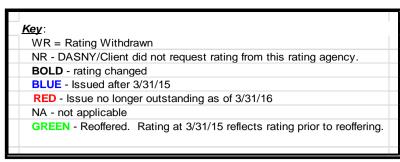
#### **DASNY DEBT ISSUANCES:**

#### **INDEPENDENT COLLEGES & UNIVERSITIES & OTHER NOT-FOR-PROFIT INSTITUTIONS:**

<ul> <li>853 Schools Program Insured Revenue Bonds, Center for Developmental Disabilities, Inc., Series 1997A (Ambac)</li> </ul>	8,940,000	WR	WR	WR	WR	NR	NR
• 853 Schools Program Insured Revenue Bonds, Children's Home of Kingston NY, Series 1997B (Ambac)	2,085,000	WR	WR	WR	WR	NR	NR
• 853 Schools Program Insured Revenue Bonds, Gateway-Longview, Inc., Series 1998A (Ambac)	5,515,000	WR	WR	WR	WR	NR	NR
• 853 Schools Program Insured Revenue Bonds, LaSalle School, Inc., Series 1998B (Ambac)	9,330,000	WR	WR	WR	WR	NR	NR
• 853 Schools Program Insured Revenue Bonds, Wyndham Lawn Home for Children, Series 1998C (Ambac)	10,455,000	WR	WR	WR	WR	NR	NR
• 853 Schools Program Insured Revenue Bonds, Baker Hall, Series 1998D (Ambac)	3,965,000	WR	WR	WR	WR	NR	NR
853 Schools Program Insured Revenue Bonds, St. Anne Institute, Series 1998E (Ambac)	7,315,000	WR	WR	WR	WR	NR	NR
• 853 Schools Program Insured Revenue Bonds, Vanderheyden Hall, Series 1998F (Ambac)	8,920,000	WR	WR	WR	WR	NR	NR
• 853 Schools Program Insured Revenue Bonds, Green Chimneys School for Little Folk, Series 1999A (Ambac)	11,110,000	WR	WR	WR	WR	NR	NR
• 853 Schools Program Insured Revenue Bonds, Gustavus Adolphus Child & Family Services, Inc., Series 1999B (Ambac)	7,940,000	WR	WR	WR	WR	NR	NR
853 Schools Program Insured Revenue Bonds, Harmony Heights School, Series 1999C (Ambac)	5,715,000	WR	WR	WR	WR	NR	NR
• 853 Schools Program Insured Revenue Bonds, Northeast Parent and Child Society, Inc., Series 1999D (Ambac)	3,075,000	WR	WR	WR	WR	NR	NR
853 Schools Program Insured Revenue Bonds, Anderson School, Series 1999E (Ambac)	11,210,000	WR	WR	WR	WR	NR	NR
853 School Program Insured Revenue Bonds, McQuade Foundation, Series 2005 (Ambac)	9,620,000	WR	WR	WR	WR	NR	NR
853 School Program Private Placement Bonds, Summit School, Series 2010	7,470,000	NR	NR	NR	NR	NR	NR
853 Schools Program Private Placement Bonds, Ketchum-Grande Memorial School, Series 2014	4,740,000	NR	NR	NR	NR	NR	NR
• 4201 Schools Program Revenue Bonds (New York School for the Deaf), Series 1998 (State Appropriation)	14,225,000	Aa3	Aa3	AA	AA	NR	NR
• 4201 Schools Program Revenue Bonds (Rochester School for the Deaf), Series 2000 (State Appropriation)	13,745,000	NR	NR	AA	AA	NR	NR
A							
Albany Public Library Insured Revenue Bonds, Series 2007 (Ambac)	29,110,000	WR	WR	NR	NR	WR	WR
Alliance of Long Island Agencies/PSCH, Inc. Private Placement Bonds, Series 2015A	32,300,000	Post 3/31/15	NR	Post 3/31/15	NR	Post 3/31/15	NR
Alliance of Long Island Agencies/PSCH, Inc. Private Placement Bonds, Series 2015B	8,245,000	Post 3/31/15	NR	Post 3/31/15	NR	Post 3/31/15	NR
Alliance of Long Island Agencies/PSCH, Inc. Private Placement Bonds, Series 2015C	1,355,000	Post 3/31/15	NR	Post 3/31/15	NR	Post 3/31/15	NR
B	· · ·						
Barnard College Insured Revenue Bonds, Series 2004 (Ambac)	28,915,000	WR	WR	NR	NR	NR	NR
Barnard College Insured Revenue Bonds, Series 2007A (FGIC)	48,420,000	A3	A3	AA-	AA-	NR	NR
• Barnard College Revenue Bonds, Series 2015A	109,035,000	Post 3/31/15	A1	Post 3/31/15	NR	Post 3/31/15	NR
Barnard College Private Placement Bonds, Series 2015B	36,200,000	Post 3/31/15	NR	Post 3/31/15	NR	Post 3/31/15	NR
Barnard College Revenue Bonds, Series 2008 (reoffered private placement 2009)	27,540,000	NR	NR	NR	NR	NR	NR
Bay Shore-Brightwaters Public Library Insured Revenue Bonds, Series 2006 (Ambac)	10,075,000	WR	WR	WR	WR	WR	WR
Brooklyn Law School Revenue Bonds, Series 2009	22,340,000	Baa1	Baa1	BBB	BBB	NR	NR

_			RA	TINGS		
Par Amount of	Mood	y's Rating	S&P	Rating	Fitc	h Rating
Bonds Issued	3/31/2015	as of 3/31/16	3/31/2015	as of 3/31/16	3/31/2015	as of 3/31/16

Brooklyn Law School Insured Revenue Bonds, Series 2012A	46,575,000	Baa1	Baa1	BBB	BBB	NR	NR
Canisius College Insured Revenue Bonds, Series 1995 (MBIA)	31,595,472	Baa3	Baa3	WR	WR	NR	NR
Canisius College Insured Revenue Bonds, Series 2004 (Radian)	28,840,000	NR	NR	WR	AA (4/2/15)	NR	NR
Canisius College Insured Revenue Bonds, Series 2005 (MBIA)	23,610,000	A3	A3	NR	NR	NR	NR
Canisius College Private Placement Bonds, Series 2012	15,225,000	NR	NR	NR	NR	NR	NR
Cerebral Palsy Affiliates 2005 Pooled Loan Program Insured Revenue Bonds, Series 2005A (Assured)	12,330,000	A3	A3	AA	AA	NR	NR
Cerebral Palsy Affiliates Pooled Loan Program Private Placement Bonds, 2010 Issue	13,399,693	NR	NR	NR	NR	NR	NR
Cerebral Palsy Affiliates Pooled Loan Program Private Placement Bonds, 2014A	26,435,853	NR	NR	NR	NR	NR	NR
Cerebral Palsy Affiliates Pooled Loan Program Private Placement Bonds, 2014B	26,435,853	NR	NR	NR	NR	NR	NR
Colgate University Insured Revenue Bonds, Series 1996 (MBIA)	17,540,000	Aa3	Aa3	AA	AA	NR	NR
College and University Education Loan Revenue Bonds, 1995 Issue (MBIA)	29,106,777	WR	WR	AA-	AA-	NR	NR
College of New Rochelle Revenue Bonds, Series 2008 (RBS Citizens LOC)	40,000,000	A3/VMIG-2	A2/VMIG-1 (5/15/15)	NR	NR	NR	NR
Columbia University 1997 Issue, Commercial Paper Notes	55,780,000	P-1	P-1	NR	NR	NR	NR
Columbia University Commercial Paper Notes, Series 2002C	23,300,000	Aaa/VMIG-1	Aaa/VMIG-1	AAA/A-1+	AAA/A-1+	NR	NR
Columbia University Revenue Bonds, Series 2003B	30,000,000	Aaa/VMIG-1	Aaa/VMIG-1	AAA/A-1+	AAA/A-1+	NR	NR
Columbia University Revenue Bonds, Series 2004C	50,000,000	Aaa	Aaa	AAA	AAA	NR	NR
Columbia University Revenue Bonds, Series 2006A	225,000,000	Aaa	Aaa	AAA	AAA	NR	NR
Columbia University Revenue Bonds, Series 2006B	156,890,000	Aaa	Aaa	AAA	AAA	NR	NR
Columbia University Revenue Bonds, Series 2008A	282,715,000	Aaa	Aaa	AAA	AAA	NR	NR
Columbia University Revenue Bonds, Series 2009A	117,000,000	Aaa/VMIG-1	Aaa/VMIG-1	AAA/A-1+	AAA/A-1+	NR	NR
Columbia University Revenue Bonds, Series 2011A	300,000,000	Aaa	Aaa	AAA	AAA	NR	NR
Columbia University Revenue Bonds, Series 2012A	137,935,000	Aaa	Aaa	AAA	AAA	NR	NR
Columbia University Revenue Bonds, Series 2015A	92,535,000	Post 3/31/15	Aaa	Post 3/31/15	AAA	Post 3/31/15	NR
Columbia University Revenue Bonds, Series 2015B	47,780,000	Post 3/31/15	Aaa	Post 3/31/15	AAA	Post 3/31/15	NR
Comsewogue Public Library Insured Revenue Bonds, Series 2005 (Ambac)	5,160,000	Aa3	Aa2 (1/12/16)	NR	NR	NR	NR
Comsewogue Public Library Revenue Bonds, Series 2016	2,345,000	Post 3/31/15	Aa2	Post 3/31/15	NR	Post 3/31/15	NR
Convent of the Sacred Heart Insured Revenue Bonds, Series 2011 (Assured)	29,470,000	NR	NR	AA	AA	NR	NR
Cornell University 1998 Issue, Commercial Paper Notes	542,905,000	P-1	P-1	NR	NR	NR	NR
Cornell University Revenue Bonds, Series 1990B (reoffered in 2010)	50,450,000	Aa1	Aa1	AA	AA	NR	NR
Cornell University Revenue Bonds, Series 2006A	250,000,000	Aa1	Aa1	AA	AA	NR	NR
Cornell University Revenue Bonds, Series 2008B (reoffered in 2010)	63,680,000	Aa1	Aa1	AA	AA	NR	NR
Cornell University Revenue Bonds, Series 2008C (reoffered in 2010)	64,105,000	Aa1	Aa1	AA	AA	NR	NR
Cornell University Revenue Bonds, Series 2009A	305,000,000	Aa1	Aa1	AA	AA	NR	NR
Cornell University Revenue Bonds, Series 2010A	285,000,000	Aa1	Aa1	AA	AA	NR	NR
Cornell University Private Placement Bonds, Series 2000A (reoffered in 2015)	42,630,000	Aa1/VMIG-1	NR (12/16/15)	AA/A-1	NR (12/16/15)	NR	NR (12/16/
Cornell University Private Placement Bonds, Series 2000B (reoffered in 2015)	58,500,000	Aa1/VMIG-1	NR (12/16/15)	AA/A-1	NR (12/16/15)	NR	NR (12/16/
Cornell University Revenue Bonds, Series 2004A (reoffered in 2016)	34,975,000	Aa1/VMIG-1	Aa1/VMIG-1	AA/A-1+	AA/A-1+	NR	NR
Cornell University Revenue Bonds, Series 2004B (reoffered in 2016)	36,525,000	Aa1/VMIG-1	Aa1/VMIG-1	AA/A-1+	AA/A-1+	NR	NR
Culinary Institute of America Insured Revenue Bonds, Series 2004A (Syncora)	9,760,000	Baa2	Baa2	NR	NR	NR	NR
Culinary Institute of America Insured Revenue Bonds, Series 2004B (Syncora)	9,720,000	Baa2	Baa2	NR	NR	NR	NR
Culinary Institute of America Insured Revenue Bonds, Series 2004C (reoffered in 2008) (TD Bank LOC)	23,725,000	Aa3/VMIG-1	Aa2/VMIG-1 (5/15/15)	NR	NR	NR	NR



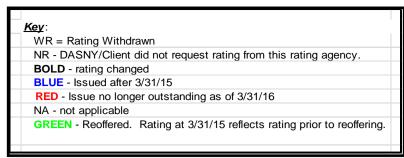
Culinary Institute of America Insured Revenue Bonds, Series 2004D (reoffered in 2008) (TD Bank LOC)	18,225,000	Aa3/VMIG-1	Aa2/VMIG-1	NR	NR	NR	NR
Camilary institute of America Meveriae Borias, Genes 2004B (redicted in 2000) (1.B. Barik 200)	10,220,000	/ (do/ vivile 1	(5/15/15)	IVIX	TVIX	IVIX	TVIX
<ul> <li>Culinary Institute of America Insured Revenue Bonds, Series 2006 (reoffered in 2008) (TD Bank LOC)</li> </ul>	14,875,000	Aa3/VMIG-1	Aa2/VMIG-1 (5/15/15)	NR	NR	NR	NR
Culinary Institute of America Revenue Bonds, Series 2012	22,150,000	Baa2	Baa2	NR	NR	NR	NR
Culinary Institute of America Revenue Bonds, Series 2013	30,800,000	Baa2	Baa2	NR	NR	NR	NR
D'Youville College Private Placement Bonds, Series 2008 (reoffered 5/30/12)	25,410,000	NR	NR	NR	NR	NR	NR
D'Youville College Private Placement Bonds, Series 2012	9,335,000	NR	NR	NR	NR	NR	NR
E Company of the comp							
<ul> <li>Educational Housing Services CUNY Student Housing Project Insured Revenue Bonds, Series 2005 (Ambac)</li> </ul>	63,050,000	WR	WR	NR	NR	NR	NR
Ethelbert B. Crawford Public Library Revenue Bonds, Series 2013	5,080,000	Aa3	Aa3	NR	NR	NR	NR
F							
• FIT Student Housing Corporation Insured Revenue Bonds, Series 2004 (FGIC)	144,545,000	A3	A3	AA-	AA-	NR	NR
• FIT Student Housing Corporation Insured Revenue Bonds, Series 2007 (FGIC)	110,935,000	A3	А3	AA-	AA-	NR	NR
Fordham Preparatory School Private Placement Bonds, Series 2010	6,500,000	NR	NR	NR	NR	NR	NR
• Fordham University Revenue Bonds, Series 2008A-1 (Bank of America LOC)	48,610,000	Aa3/VMIG-1	Aa2/VMIG-1 (5/28/15)	NR	NR	NR	NR
• Fordham University Revenue Bonds, Series 2008A-2 (Bank of America LOC)	48,285,000	Aa3/VMIG-1	Aa2/VMIG-1 (5/28/15)	NR	NR	NR	NR
Fordham University Revenue Bonds, Series 2008B (Assured)	115,000,000	A2	A2	NR	NR	NR	NR
Fordham University Revenue Bonds, Series 2011A	96,645,000	A2	A2	Α	Α	NR	NR
Fordham University Revenue Bonds, Series 2011B	50,000,000	A2	A2	Α	Α	NR	NR
Fordham University Revenue Bonds, Series 2012	42,320,000	A2	A2	Α	Α	NR	NR
Fordham University Revenue Bonds, Series 2014	61,815,000	A2	A2	Α	А	NR	NR
Friends Academy Private Placement Bonds, Series 2010	6,500,000	NR	NR	NR	NR	NR	NR
Great Neck Library Revenue Bonds, Series 2014	10,400,000	Aaa	Aaa	NR	NR	NR	NR
1							
Hamilton College Revenue Bonds, Series 2010	12,700,000	Aa2	Aa2	NR	NR	NR	NR
Harborfields Public Library Revenue Bonds, Series 2013	6,090,000	Aa2	Aa2	NR	NR	NR	NR
Haverstraw King's Daughters Public Library Insured Revenue Bonds, Series 2011	8,475,000	Aa2	Aa2	NR	NR	NR	NR
<ul> <li>Icahn School of Medicine at Mount Sinai (Mount Sinai School of Medicine Insured Revenue Bonds, Series 1994A) (MBIA)</li> </ul>	143,105,000	A3	A3	AA-	AA-	NR	NR
• Icahn School of Medicine at Mount Sinai (Mount Sinai School of Medicine of New York University Insured Revenue Bonds, Series 2003)	63,630,000	A3	A3	AA-	AA-	NR	NR
• Icahn School of Medicine at Mount Sinai (Mount Sinai School of Medicine of New York University Revenue Bonds, Series 2007) (MBIA)	120,820,000	А3	А3	AA-	AA-	NR	NR
• Icahn School of Medicine at Mount Sinai (Mount Sinai School of Medicine of New York University Revenue Bonds, Series 2009)	369,915,000	A3	<b>A3</b>	A-	<b>A</b> -	NR	NR
• Icahn School of Medicine at Mount Sinai (Mount Sinai School of Medicine of New York University Revenue Bonds, Series 2010A)	94,360,000	A3	A3	A-	A-	NR	NR
Icahn School of Medicine at Mount Sinai Revenue Bonds, Series 2015A	512,410,000	Post 3/31/15	A3	Post 3/31/15	A-	Post 3/31/15	NR
InterAgency Council Pooled Loan Program Revenue Bonds, Subseries 2010A-1	29,015,000	Aa2	Aa2	NR	NR	NR	NR
InterAgency Council Pooled Loan Program Revenue Bonds, Subseries 2011A-1	3,715,000	Aa2	Aa2	NR	NR	NR	NR
• InterAgency Council Pooled Loan Program Private Placement Revenue Bonds, Subseries 2011B-1	8,870,000	NR	NR	NR	NR	NR	NR
• InterAgency Council Pooled Loan Program Revenue Bonds, Subseries 2012A-1	12,285,000	Aa2	Aa2	NR	NR	NR	NR

InterAgency Council Pooled Loan Program Revenue Bonds, Series 2013A-1	14,255,000	Aa2	Aa2	NR	NR	NR	NR
InterAgency Council Pooled Loan Program Revenue Bonds, Series 2013B-1	3,860,000	Aa3	Aa3	NR	NR	NR	NR
<ul> <li>InterAgency Council Pooled Loan Program Revenue Bonds, Subseries 2014A-1</li> </ul>	12,385,000	Aa2	Aa2	NR	NR	NR	NR
InterAgency Council Pooled Loan Program Revenue Bonds, Subseries 2014A-2	585,000	Aa2	Aa2	NR	NR	NR	NR
InterAgency Council Pooled Loan Program Revenue Bonds, Subseries 2015A-1	28,115,000	Aa2	Aa2	NR	NR	NR	NR
<ul> <li>InterAgency Council Pooled Loan Program Revenue Bonds, Subseries 2015A-2</li> </ul>	1,175,000	Aa2	Aa2	NR	NR	NR	NR
• InterAgency Council Pooled Loan Program Revenue Bonds, Subseries 2016A-1	15,665,000	Post 3/31/15	Aa2	Post 3/31/15	NR	Post 3/31/15	NR
• InterAgency Council Pooled Loan Program Revenue Bonds, Subseries 2016A-2	770,000	Post 3/31/15	Aa2	Post 3/31/15	NR	Post 3/31/15	NR
Iona College Insured Revenue Bonds, Series 2012A	22,825,000	Baa2	Baa2	BBB	BBB	NR	NR
Iona College Insured Revenue Bonds, Series 2012B	6,735,000	Baa2	Baa2	BBB	BBB	NR	NR
• Ithaca College Revenue Bonds, Series 2008 (reoffered in 2009)	35,090,000	A2	A2	NR	NR	NR	NR
• Le Moyne College Revenue Bonds, Series 2009 (TD Bank LOC)	19,470,000	Aa1/VMIG-1	Aa1/VMIG-1	NR	NR	NR	NR
Long Island University Revenue Bonds, Series 2006A-2 (reoffered in 2011) (TD Bank LOC)	34,730,000	Aa2/VMIG-1	Aa1/VMIG-1	AA+/A-1+	AA+/A-1+	NR	NR
			(5/15/15)				
Long Island University Revenue Bonds, Series 2012	60,765,000	Baa3	Baa3	BBB-	BBB-	NR	NR
• Long Island University Revenue Bonds, Series 2006A-1 (reoffered in 2015 - Private Placement)	28,190,000	NR	NR (9/23/15)	NR	NR (9/23/15)	NR	NR (9/23/15)
			,		•		•
Manhattan College Insured Revenue Bonds, Series 2007A (Radian)	35,000,000	NR	NR	WR	AA (4/2/15)	NR	NR
Manhattan College Insured Revenue Bonds, Series 2007B (Radian)	15,000,000	NR	NR	WR	AA (4/2/15)	NR	NR
Manhattanville College Insured Revenue Bonds, Series 1993 (MBIA)	27,486,875	A3	A3	AA-	AA-	NR	NR
Marymount Manhattan College Revenue Bonds, Series 2009	49,275,000	Baa2	Baa2	NR	NR	NR	NR
Metropolitan Museum of Art Revenue Bonds, Series 1993A	41,660,000	Aaa/VMIG-1	Aaa/VMIG-1	AAA/A-1+	AAA/A-1+	NR	NR
Metropolitan Museum of Art Revenue Bonds, Series 1993B	22,115,000	Aaa/VMIG-1	Aaa/VMIG-1	AAA/A-1+	AAA/A-1+	NR	NR
	==,::0,000	7.0.0, 1.11.0	7.00, 7	7.0.0 47.1.1.	, , , , , , , ,		
New Hope Community, Inc. Revenue Bonds, Series 2004 (SONYMA)	7,100,000	Aa1	Aa1	NR	NR	NR	NR
• New School University Insured Revenue Bonds, Series 1999 (MBIA)	42,500,000	A3	A3	AA-	AA-	WR	WR
New School University Insured Revenue Bonds, Series 2001 (MBIA)	21,500,000	A3	A3	AA-	AA-	NR NR	NR
New School University Insured Revenue Bonds, Series 2001 (MBIA)     New School University Insured Revenue Bonds, Series 2005 (MBIA)	21,870,000	A3	A3	NR	NR	NR NR	NR NR
• New School University Insured Revenue Bonds, Series 2006 (MBIA)							
	72,495,000	A3	A3	NR	NR A A	NR ND	NR
New School Revenue Bonds, Series 2010 (partial Assured)     New School Revenue Bonds, Series 2011	301,055,000	A2	A2	AA	AA	NR NB	NR NB
New School Revenue Bonds, Series 2011     New School Revenue Bonds, Series 2015 A	35,480,000	A3	A3	Poot 2/24/45	A-	NR	NR NR
• New School Revenue Bonds, Series 2015A • New York Law School Revenue Bonds, Series 2000 (TD Bonk LOC)	124,290,000		A3	Post 3/31/15	A-	Post 3/31/15	NR ND
New York Law School Revenue Bonds, Series 2009 (TD Bank LOC)      New York Bubble Library Boyers Bonds, Series 2009 (TD Bank LOC)      New York Bubble Library Boyers Bonds, Series 2009 (TD Bank LOC)	40,500,000	Aa3/VMIG-1	WR (1/28/16)	NR AAAAA	NR AAAAA	NR	NR
• New York Public Library Revenue Bonds, Series 1999A (reoffered in 2008) (TD Bank LOC)	65,485,000	Aa1/VMIG-1	Aa1/VMIG-1	AAA/A-1+	AAA/A-1+	NR	NR
• New York Public Library Revenue Bonds, Series 1999B (reoffered in 2008) (TD Bank LOC)	30,445,000	Aa1/VMIG-1	Aa1/VMIG-1	AAA/A-1+	AAA/A-1+	NR	NR
• New York State Rehabilitation Association Pooled Loan Program No. 1 Insured Revenue Bonds, Series 2001B (Federally Taxable)	675,000	A1	A1	WR	WR	NR	NR
New York State Rehabilitation Association Pooled Loan Program No. 2 Insured Revenue Bonds, Series 2003A (CIFG)      New York Hairway its Insured Bonds, 2004 Series 4 (Ambas)	22,240,000	A1	Aa3 (8/19/15)	WR	WR	NR WB	NR WB
New York University Insured Revenue Bonds, 2001 Series 1 (Ambac)  New York University Insured Revenue Bonds, 2007 (Ambac)	120,000,000	Aa3	Aa3	AA-	AA-	WR	WR
New York University Insured Revenue Bonds, Series 2007A (Ambac)      New York University Boundary Bonds, Series 2008A	126,145,000	Aa3	Aa3	NR AA	NR A A	WR	WR
New York University Revenue Bonds, Series 2008A     New York University Revenue Bonds, Series 2008B	280,250,000	Aa3	Aa3	AA-	AA-	NR	NR
New York University Revenue Bonds, Series 2008B	226,705,000	Aa3	Aa3	AA-	AA-	NR	NR
New York University Revenue Bonds, Series 2008C	98,805,000	Aa3	Aa3	AA-	AA-	NR	NR
New York University Revenue Bonds, Series 2009A	402,380,000	Aa3	Aa3	AA-	AA-	NR	NR
<ul> <li>New York University Revenue Bonds, Series 2009B</li> </ul>	64,260,000	Aa3	Aa3	AA-	AA-	NR	NR

lew York University Revenue Bonds, Series 2012A	208,625,000	Aa3	Aa3	AA-	AA-	NR	NR
lew York University Revenue Bonds, Series 2012B	55,035,000	Aa3	Aa3	AA-	AA-	NR	NR
lew York University Revenue Bonds, Series 2012C	31,110,000	Aa3	Aa3	AA-	AA-	NR	NR
lew York University Revenue Bonds, Series 2013A	126,525,000	Aa3	Aa3	AA-	AA-	NR	NR
lew York University Revenue Bonds, Series 2013B	32,280,000	Aa3	Aa3	AA-	AA-	NR	NR
lew York University Private Placement Bonds, Series 2014	55,000,000	NR	NR	NR	NR	NR	NR
lew York University Revenue Bonds, Series 2015A	691,435,000	Post 3/31/15	Aa3	Post 3/31/15	AA-	Post 3/31/15	NR
lorthern Onondaga Public Library Insured Revenue Bonds, Series 1998 (MBIA)	4,125,000	A3	A3	AA-	AA-	WR	WR
IYSARC, Inc. Insured Revenue Bonds, Series 2004A (FSA)	10,865,000	Aa2	Aa2	AA	AA	NR	NR
YSARC, Inc. Insured Revenue Bonds, Series 2005A (FSA)	39,385,000	Aa2	Aa2	AA	AA	NR	NR
YSARC, Inc. Insured Revenue Bonds, Series 2007A (Ambac)	11,045,000	Aa2	Aa2	WR	WR	NR	NR
YSARC, Inc. Insured Revenue Bonds, Series 2007B (reoffered in 2009) (Ambac)	7,465,000	Aa2	Aa2	WR	WR	NR	NR
IYSARC, Inc. Revenue Bonds, Series 2009A	46,150,000	Aa2	Aa2	WR	WR	NR	NR
IYSARC, Inc. Revenue Bonds, Series 2010A	42,855,000	Aa2	Aa2	NR	NR	NR	NR
IYSARC, Inc. Revenue Bonds, Series 2012A	25,750,000	Aa2	Aa2	NR	NR	NR	NR
YSARC, Inc. Revenue Bonds, Series 2015A	35,050,000	Post 3/31/15	Aa2	Post 3/31/15	NR NR	Post 3/31/15	NR NR
IYSARC, Inc. Revenue Bonds, Series 2015B (Taxable)	1,305,000	Post 3/31/15	Aa2	Post 3/31/15	NR NR	Post 3/31/15	NR
TISANO, IIIC. Neveriue Bolius, Series 2013B (Taxable)	1,303,000	F05t 3/31/13	Maz	FUSI 3/3 1/13	INIX	F05t 3/3 1/13	INIX
Oceanside Library Insured Revenue Bonds, Series 2005 (Ambac)	4,240,000	Aa3	Aa3	NR	NR	NR	NR
ace University Revenue Bonds, Series 2013A	95,840,000	NR	NR	BB+	BB+	NR	NR
ace University Revenue Bonds, Series 2013B	19,670,000	NR	NR	BB+	BB+	NR	NR
ratt Institute Insured Revenue Bonds, Series 2009C (Assured)	50,325,000	A3	A3	NR	NR	NR	NR
ratt Institute Revenue Bonds, Series 2015A	73,670,000	A3	A3	NR	NR	NR	NR
andolph Hopevale Union Free School District Private Placement Bonds, Series 2014	5,645,000	NR	NR	NR	NR	NR	NR
tesidential Institutions for Children Revenue Bonds, Sub-Series 2008A-1 (SONYMA)	53,835,000	Aa1	Aa1	NR	NR	A	Α
cochester Institute of Technology Insured Revenue Bonds, Series 2002B (reoffered in 2006) (Ambac)	15,545,000	A1	A1	NR	NR	NR	NR
ochester Institute of Technology Insured Revenue Bonds, Series 2006A (Ambac)	57,675,000	A1	A1	NR	NR	NR	NR
ochester Institute of Technology Revenue Bonds, Series 2008A	85,000,000	A1	A1	NR	NR	NR	NR
cochester Institute of Technology Revenue Bonds, Series 2010	78,085,000	A1	A1	NR	NR	NR	NR
cochester Institute of Technology Revenue Bonds, Series 2012	146,030,000	A1	A1	NR	NR	NR	NR
cockefeller University Revenue Bonds, Series 2002A2 (reoffered in 2009)	50,000,000	Aa1/VMIG-1	Aa1/VMIG-1	AA+/A-1	AA+/A-1	NR	NR
ockefeller University Revenue Bonds, Series 2005A (reoffered in 2009)	64,225,000	Aa1/VMIG-1	Aa1/VMIG-1	AA+/A-1	AA+/A-1	NR	NR
cockefeller University Revenue Bonds, Series 2008A (reoffered in 2012)	103,215,000	Aa1/VMIG-1	Aa1/VMIG-1	AA+/A-1	AA+/A-1	NR	NR
cockefeller University Revenue Bonds, Series 2009A	59,295,000	Aa1	Aa1	AA+	AA+	NR	NR
cockefeller University Revenue Bonds, Series 2009B	100,000,000	Aa1/VMIG-1	Aa1/VMIG-1	AA+/A-1+	AA+/A-1+	NR	NR
cockefeller University Revenue Bonds, Series 2009C	100,000,000	Aa1	Aa1	AA+	AA+	NR	NR
cockefeller University Revenue Bonds, Series 2010A	50,000,000	Aa1	Aa1	AA+	AA+	NR	NR
cockefeller University Revenue Bonds, Series 2012A	26,465,000	Aa1	Aa1	AA+	AA+	NR	NR
Cockefeller University Revenue Bonds, Series 2012B	51,390,000	Aa1	Aa1	AA+	AA+	NR	NR
cockefeller University Private Placement Bonds, Series 2015A	119,190,000	Post 3/31/15	NR	Post 3/31/15	NR	Post 3/31/15	NR
ockefeller University Private Placement Bonds, Series 2015B	44,000,000	Post 3/31/15	NR	Post 3/31/15	NR	Post 3/31/15	NR
logers Memorial Library Insured Revenue Bonds, Series 1998 (Ambac)	5,000,000	WR	WR	WR	WR	WR	WR

_			RA	TINGS		
Par Amount of	Mood	y's Rating	S&P	Rating	Fitc	h Rating
Bonds Issued	3/31/2015	as of 3/31/16	3/31/2015	as of 3/31/16	3/31/2015	as of 3/31/16

Rogers Memorial Library Revenue Bonds, Subseries 2016B	130,000	Post 3/31/15	Aaa	Post 3/31/15	NR	Post 3/31/15	NR
Royal Charter Properties-East, Inc. Revenue Bonds, Series 2006A (reoffered in 2008) (FNMA)	147,770,000	Aaa/VMIG-1	Aaa/VMIG-1	AA+/A-1+	AA+/A-1+	NR	NR
Royal Charter Properties-East, Inc. Revenue Bonds, Series 2006B (reoffered in 2008) (FNMA)	23,610,000	Aaa/VMIG-1	Aaa/VMIG-1	AA+/A-1+	AA+/A-1+	NR	NR
Siena College Insured Revenue Bonds, Series 2006 (MBIA)	26,770,000	A3	A3	NR	NR	NR	NR
Siena College Revenue Bonds, Series 2009	20,865,000	A3	Baa1 (5/21/15)	NR	NR	NR	NR
Skidmore College Revenue Bonds, Series 2011A	32,425,000	A1	A1	NR	NR	NR	NR
Smithtown Special Library District Revenue Bonds, Series 2008	20,930,000	Aa3	Aa2 (1/12/16)	AA	AA	NR	NR
Smithtown Special Library District Revenue Bonds, Series 2016	14,865,000	Post 3/31/15	Aa2	Post 3/31/15	NR	Post 3/31/15	NR
St. Francis College Revenue Bonds, Series 2010	25,000,000	NR	NR	A-	A-	NR	NR
St. Francis College Private Placement Bonds, Series 2014	12,585,000	NR	NR	NR	NR	NR	NR
St. John's University Insured Revenue Bonds, Series 2007A (MBIA)	114,000,000	A3	A3	AA-	AA-	NR	NR
St. John's University Insured Revenue Bonds, Series 2007C (MBIA)	124,425,000	A3	A3	AA-	AA-	NR	NR
St. John's University Revenue Bonds, Series 2008B-1 (Bank of America LOC)	67,780,000	Aa3/VMIG-1	Aa2/VMIG-1 (5/28/15)	AAA/A-1	AAA/A-1	NR	NR
St. John's University Revenue Bonds, Series 2008B-2 (reoffered 10/18/12) (US Bank LOC)	67,760,000	Aa1/VMIG-1	Aa1/VMIG-1	AA-/A-1+	AA-/A-1+	NR	NR
St. John's University Revenue Bonds, Series 2012A	48,460,000	A3	A3	A-	A-	NR	NR
St. John's University Revenue Bonds, Series 2012B	43,930,000	A3	A3	A-	A-	NR	NR
St. John's University Revenue Bonds, Series 2013A	57,935,000	A3	A3	A-	A-	NR	NR
St. John's University Revenue Bonds, Series 2013B	5,995,000	A3	A3	A-	A-	NR	NR
St. John's University Revenue Bonds, Series 2015A		Post 3/31/15	A3	Post 3/31/15	<b>A-</b>	Post 3/31/15	NR
St. Joseph's College Revenue Bonds, Series 2010	27,795,000	Ba1	Ba1	NR	NR	NR	NR
Suffern Free Library Association Insured Revenue Bonds, Series 2012	4,825,000	Aa1	Aa1	NR	NR	NR	NR
	,,						
Teachers College Revenue Bonds, Series 2009	52,595,000	A1	A1	NR	NR	NR	NR
Teachers College Revenue Bonds, Series 2012A	30,115,000	A1	A1	A+	A+	NR	NR
Teachers College Revenue Bonds, Series 2012B	30,360,000	A1	A1	A+	A+	NR	NR
Touro College Private Placement Bonds, Series 2013A	19,520,000	NR	NR	NR	NR	NR	NR
<u> </u>	10,020,000			1411	1413	1 41 4	
Touro College Private Placement Bonds, Series 2013B	1 875 000	NR	NR	NR	NR	NR	NR
Touro College Private Placement Bonds, Series 2013B  Touro College and University System Obligated Group Revenue Bonds, Series 2014A	1,875,000 55,960,000	NR NR	NR NR	NR NR	NR NR	NR BBB-	NR BBB-
Touro College and University System Obligated Group Revenue Bonds, Series 2014A	55,960,000	NR	NR	NR	NR	BBB-	BBB-
Touro College and University System Obligated Group Revenue Bonds, Series 2014A  Touro College and University System Obligated Group Revenue Bonds, Series 2014B	55,960,000 38,325,000	NR NR	NR NR	NR NR	NR NR	BBB- BBB-	BBB- BBB-
Touro College and University System Obligated Group Revenue Bonds, Series 2014A  Touro College and University System Obligated Group Revenue Bonds, Series 2014B  Touro College Private Placement Bonds, Series 2014A	55,960,000 38,325,000 41,475,000	NR NR NR	NR NR NR	NR NR NR	NR NR NR	BBB- BBB- NR	BBB- BBB- NR
Touro College and University System Obligated Group Revenue Bonds, Series 2014A  Touro College and University System Obligated Group Revenue Bonds, Series 2014B	55,960,000 38,325,000	NR NR	NR NR	NR NR	NR NR	BBB- BBB-	BBB- BBB-
Touro College and University System Obligated Group Revenue Bonds, Series 2014A Touro College and University System Obligated Group Revenue Bonds, Series 2014B Touro College Private Placement Bonds, Series 2014A Trevor Day School Private Placement Bonds, Series 2011	55,960,000 38,325,000 41,475,000 65,500,000	NR NR NR NR	NR NR NR NR	NR NR NR NR	NR NR NR NR	BBB- BBB- NR NR	BBB- BBB- NR NR
Touro College and University System Obligated Group Revenue Bonds, Series 2014A  Touro College and University System Obligated Group Revenue Bonds, Series 2014B  Touro College Private Placement Bonds, Series 2014A  Trevor Day School Private Placement Bonds, Series 2011  United Cerebral Palsy Affiliates Pooled Loan Program No. 1 Insured Revenue Bonds, Series 2002A (Ambac)	55,960,000 38,325,000 41,475,000 65,500,000	NR NR NR NR	NR NR NR NR	NR NR NR NR	NR NR NR NR	BBB- BBB- NR NR	BBB- BBB- NR NR
Touro College and University System Obligated Group Revenue Bonds, Series 2014A Touro College and University System Obligated Group Revenue Bonds, Series 2014B Touro College Private Placement Bonds, Series 2014A Trevor Day School Private Placement Bonds, Series 2011  United Cerebral Palsy Affiliates Pooled Loan Program No. 1 Insured Revenue Bonds, Series 2002A (Ambac) University of Rochester Revenue Bonds, Series 2003A (reoffered in 2008) (JP Morgan LOC)	55,960,000 38,325,000 41,475,000 65,500,000 16,095,000 31,250,000	NR NR NR NR NR Aa1VMIG-1	NR NR NR NR WR Aa1VMIG-1	NR NR NR NR WR AAA/A-1	NR NR NR NR WR AAA/A-1	BBB- BBB- NR NR NR	BBB- BBB- NR NR NR
Touro College and University System Obligated Group Revenue Bonds, Series 2014A  Touro College and University System Obligated Group Revenue Bonds, Series 2014B  Touro College Private Placement Bonds, Series 2014A  Trevor Day School Private Placement Bonds, Series 2011  United Cerebral Palsy Affiliates Pooled Loan Program No. 1 Insured Revenue Bonds, Series 2002A (Ambac)  University of Rochester Revenue Bonds, Series 2003A (reoffered in 2008) (JP Morgan LOC)  University of Rochester Revenue Bonds, Series 2003B (reoffered in 2008) (HSBC LOC)	55,960,000 38,325,000 41,475,000 65,500,000 16,095,000 31,250,000 34,350,000	NR NR NR NR NR Aa1VMIG-1 Aa1VMIG-1	NR NR NR NR NR Aa1VMIG-1 Aa1VMIG-1	NR NR NR NR NR AAA/A-1 AAA/A-1+	NR NR NR NR NR AAA/A-1 AAA/A-1+	BBB- BBB- NR NR NR NR	BBB- BBB- NR NR NR
Touro College and University System Obligated Group Revenue Bonds, Series 2014A Touro College and University System Obligated Group Revenue Bonds, Series 2014B Touro College Private Placement Bonds, Series 2014A Trevor Day School Private Placement Bonds, Series 2011  United Cerebral Palsy Affiliates Pooled Loan Program No. 1 Insured Revenue Bonds, Series 2002A (Ambac) University of Rochester Revenue Bonds, Series 2003A (reoffered in 2008) (JP Morgan LOC) University of Rochester Revenue Bonds, Series 2003B (reoffered in 2008) (JP Morgan LOC) University of Rochester Revenue Bonds, Series 2003C (reoffered in 2008) (JP Morgan LOC)	55,960,000 38,325,000 41,475,000 65,500,000 16,095,000 31,250,000 34,350,000 71,075,000	NR NR NR NR WR Aa1VMIG-1 Aa1VMIG-1	NR NR NR NR NR Aa1VMIG-1 Aa1VMIG-1	NR NR NR NR NR AAA/A-1 AAA/A-1	NR NR NR NR AAA/A-1 AAA/A-1	BBB- BBB- NR NR NR NR NR NR NR NR NR	BBB- BBB- NR NR NR NR NR
Touro College and University System Obligated Group Revenue Bonds, Series 2014A Touro College and University System Obligated Group Revenue Bonds, Series 2014B Touro College Private Placement Bonds, Series 2014A Trevor Day School Private Placement Bonds, Series 2011  United Cerebral Palsy Affiliates Pooled Loan Program No. 1 Insured Revenue Bonds, Series 2002A (Ambac) University of Rochester Revenue Bonds, Series 2003A (reoffered in 2008) (JP Morgan LOC) University of Rochester Revenue Bonds, Series 2003C (reoffered in 2008) (JP Morgan LOC) University of Rochester Revenue Bonds, Series 2003C (reoffered in 2008) (JP Morgan LOC) University of Rochester Revenue Bonds, Series 2003A	55,960,000 38,325,000 41,475,000 65,500,000 16,095,000 31,250,000 34,350,000 71,075,000 45,000,000	NR NR NR NR WR Aa1VMIG-1 Aa1VMIG-1 Aa1VMIG-1 Aa3	NR NR NR NR WR Aa1VMIG-1 Aa1VMIG-1 Aa1VMIG-1 Aa3	NR NR NR NR WR AAA/A-1 AAA/A-1+ AAA/A-1 AAA-1	NR NR NR NR AAA/A-1 AAA/A-1 AAA-1	BBB- BBB- NR	BBB- BBB- NR NR NR NR NR
Touro College and University System Obligated Group Revenue Bonds, Series 2014A  Touro College and University System Obligated Group Revenue Bonds, Series 2014B  Touro College Private Placement Bonds, Series 2014A  Trevor Day School Private Placement Bonds, Series 2011  United Cerebral Palsy Affiliates Pooled Loan Program No. 1 Insured Revenue Bonds, Series 2002A (Ambac)  University of Rochester Revenue Bonds, Series 2003A (reoffered in 2008) (JP Morgan LOC)  University of Rochester Revenue Bonds, Series 2003B (reoffered in 2008) (JP Morgan LOC)  University of Rochester Revenue Bonds, Series 2003C (reoffered in 2008) (JP Morgan LOC)  University of Rochester Revenue Bonds, Series 2003A  University of Rochester Revenue Bonds, Series 2004A  University of Rochester Revenue Bonds, Series 2007A-1	55,960,000 38,325,000 41,475,000 65,500,000 16,095,000 31,250,000 34,350,000 71,075,000 45,000,000 111,210,000	NR NR NR NR WR Aa1VMIG-1 Aa1VMIG-1 Aa3 Aa3	NR NR NR NR WR Aa1VMIG-1 Aa1VMIG-1 Aa3 Aa3	NR NR NR NR WR AAA/A-1 AAA/A-1+ AAA/A-1 AA- AA-	NR NR NR NR AAA/A-1 AAA/A-1 AAA-1 AA- AA-	BBB- BBB- NR NR NR NR NR NR AA- AA-	BBB- BBB- NR NR NR NR NR NR AA- AA-
Touro College and University System Obligated Group Revenue Bonds, Series 2014A Touro College and University System Obligated Group Revenue Bonds, Series 2014B Touro College Private Placement Bonds, Series 2014A Trevor Day School Private Placement Bonds, Series 2011  United Cerebral Palsy Affiliates Pooled Loan Program No. 1 Insured Revenue Bonds, Series 2002A (Ambac) University of Rochester Revenue Bonds, Series 2003A (reoffered in 2008) (JP Morgan LOC) University of Rochester Revenue Bonds, Series 2003B (reoffered in 2008) (JP Morgan LOC) University of Rochester Revenue Bonds, Series 2003C (reoffered in 2008) (JP Morgan LOC) University of Rochester Revenue Bonds, Series 2004A  University of Rochester Revenue Bonds, Series 2007A-1 University of Rochester Revenue Bonds, Series 2007A-2	55,960,000 38,325,000 41,475,000 65,500,000  16,095,000 31,250,000 34,350,000 71,075,000 45,000,000 111,210,000 20,534,067	NR NR NR NR WR Aa1VMIG-1 Aa1VMIG-1 Aa3 Aa3 Aa3	NR NR NR NR NR WR Aa1VMIG-1 Aa1VMIG-1 Aa3 Aa3 Aa3	NR NR NR NR WR AAA/A-1 AAA/A-1+ AAA/A-1 AA- AA- AA-	NR NR NR NR AAA/A-1 AAA/A-1+ AAA/A-1 AA- AA- AA- AA-	BBB- BBB- NR NR NR NR NR NR AA- AA- AA-	BBB- BBB- NR NR NR NR NR AA- AA- AA-
Touro College and University System Obligated Group Revenue Bonds, Series 2014A Touro College and University System Obligated Group Revenue Bonds, Series 2014B Touro College Private Placement Bonds, Series 2014A Trevor Day School Private Placement Bonds, Series 2011  United Cerebral Palsy Affiliates Pooled Loan Program No. 1 Insured Revenue Bonds, Series 2002A (Ambac) University of Rochester Revenue Bonds, Series 2003A (reoffered in 2008) (JP Morgan LOC) University of Rochester Revenue Bonds, Series 2003C (reoffered in 2008) (JP Morgan LOC) University of Rochester Revenue Bonds, Series 2003C (reoffered in 2008) (JP Morgan LOC) University of Rochester Revenue Bonds, Series 2004A University of Rochester Revenue Bonds, Series 2007A-1 University of Rochester Revenue Bonds, Series 2007A-2 University of Rochester Revenue Bonds, Series 2007B	55,960,000 38,325,000 41,475,000 65,500,000  16,095,000 31,250,000 34,350,000 71,075,000 45,000,000 111,210,000 20,534,067 40,290,000	NR NR NR NR WR Aa1VMIG-1 Aa1VMIG-1 Aa3 Aa3 Aa3 Aa3	NR NR NR NR WR Aa1VMIG-1 Aa1VMIG-1 Aa3 Aa3 Aa3 Aa3	NR NR NR NR WR AAA/A-1 AAA/A-1 AA- AA- AA- AA- AA- AA- AA-	NR NR NR NR NR AAA/A-1 AAA/A-1+ AAA/A-1 AA- AA- AA- AA- AA- AA-	BBB- BBB- NR NR NR NR NR NR AA- AA- AA- AA- AA- AA-	BBB- BBB- NR NR NR NR NR AA- AA- AA- AA-
Touro College and University System Obligated Group Revenue Bonds, Series 2014A Touro College and University System Obligated Group Revenue Bonds, Series 2014B Touro College Private Placement Bonds, Series 2014A Trevor Day School Private Placement Bonds, Series 2011  United Cerebral Palsy Affiliates Pooled Loan Program No. 1 Insured Revenue Bonds, Series 2002A (Ambac) University of Rochester Revenue Bonds, Series 2003A (reoffered in 2008) (JP Morgan LOC) University of Rochester Revenue Bonds, Series 2003B (reoffered in 2008) (JP Morgan LOC) University of Rochester Revenue Bonds, Series 2003C (reoffered in 2008) (JP Morgan LOC) University of Rochester Revenue Bonds, Series 2004A  University of Rochester Revenue Bonds, Series 2007A-1 University of Rochester Revenue Bonds, Series 2007A-2	55,960,000 38,325,000 41,475,000 65,500,000  16,095,000 31,250,000 34,350,000 71,075,000 45,000,000 111,210,000 20,534,067	NR NR NR NR WR Aa1VMIG-1 Aa1VMIG-1 Aa3 Aa3 Aa3	NR NR NR NR NR WR Aa1VMIG-1 Aa1VMIG-1 Aa3 Aa3 Aa3	NR NR NR NR WR AAA/A-1 AAA/A-1+ AAA/A-1 AA- AA- AA-	NR NR NR NR AAA/A-1 AAA/A-1+ AAA/A-1 AA- AA- AA- AA-	BBB- BBB- NR NR NR NR NR NR AA- AA- AA-	BBB- BBB- NR NR NR NR NR AA- AA-



_			RA <sup>-</sup>	TINGS		
Par Amount of	Mood	y's Rating	S&P	Rating	Fitch Rating	
Bonds Issued	3/31/2015	as of 3/31/16	3/31/2015	as of 3/31/16	3/31/2015	as of 3/31/16

University of Rochester Revenue Bonds, Series 2009C	11,135,000	Aa3	Aa3	AA-	AA-	NR	NR
University of Rochester Revenue Bonds, Series 2009E	13,590,000	Aa3	Aa3	AA-	AA-	NR	NR
• University of Rochester Revenue Bonds, Series 2006A-1 (reoffered in 2015) (Barclays Bank PLC LOC)	72,010,000	Aa1/VMIG-1	Aa1/VMIG-1 (8/7/15)	AAA/A-1+	AAA/A-2 (8/7/15)	NR	NR (8/7/15)
• University of Rochester Revenue Bonds, Series 2006B-1 (reoffered in 2015) (Barclays Bank PLC LOC)	14,530,000	Aa1/VMIG-1	Aa1/VMIG-1 (8/7/15)	AAA/A-1+	AAA/A-2 (8/7/15)	NR	NR 8/7/15)
Vassar College Revenue Bonds, Series 2007	125,455,000	Aa2	Aa3 (4/9/15)	AA-	AA-	NR	NR
Vassar College Revenue Bonds, Series 2010	50,000,000	Aa2	Aa3 (4/9/15)	AA-	AA-	NR	NR
<ul> <li>Wagner College Revenue Bonds, Series 1998 (reoffered/Private Placement in 2014)</li> </ul>	9,735,000	NR	NR	NR	NR	NR	NR
Wagner College Revenue Bonds, Series 2009 (reoffered/Private Placement in 2014)	28,600,000	NR	NR	NR	NR	NR	NR
Yeshiva University Insured Revenue Bonds, Series 2004 (Ambac)	100,000,000	В3	В3	NR	NR	NR	NR
Yeshiva University Revenue Bonds, Series 2009	140,820,000	В3	В3	BBB	BBB	NR	NR
Yeshiva University Revenue Bonds, Series 2011A	90,000,000	B3	В3	BBB	BBB	NR	NR

#### **PUBLIC DEBT ISSUANCES:**

NEW YORK STATE	CONDUIT PROGRAMS:
----------------	-------------------

<ul> <li>Pledged Assessment Revenue Bonds, Series 2010A (Federally Taxable)</li> </ul>	102,395,000 Aaa	Aaa	AAA	AAA	AAA	AAA
Employer Assessment Revenue Bonds, Series 2013A (Federally Taxable)	369,700,000 Aaa	Aaa	AAA	AAA	AAA	AAA
State University of New York Dormitory Facilities Revenue Bonds, Series 2013A	440,025,000 Aa3	Aa3	A+	A+	A+	A+
State University of New York Dormitory Facilities Revenue Bonds, Series 2015A	268,825,000 Post 3/31/15	Aa3	Post 3/31/15	A+	Post 3/31/15	A+
• State University of New York Dormitory Facilities Revenue Bonds, Series 2015B	286,225,000 Post 3/31/15	Aa3	Post 3/31/15	NR	Post 3/31/15	A+

#### JUDICIAL FACILITIES:

357,710,000	Aa2	Aa2	AA-	AA-	AA-	AA-
383,230,000	Aa2	Aa2	AA-	AA-	AA-	AA-
133,007,717	Aa2	Aa2	AA+	AA+	WR	WR
67,780,000	Aa2	Aa2	AA+	AA+	AA+	AA+
21,075,000	Aa2	Aa2	AA+	AA+	AA+	AA+
125,500,000	Aaa/VMIG-1	Aa2/VMIG-1	AA-/NR	AA-/NR	AAA/F1+	AA-/F-1 (11/24/15)
		(11/24/15)		(11/24/15)		
	383,230,000 133,007,717 67,780,000 21,075,000	383,230,000 Aa2 133,007,717 Aa2 67,780,000 Aa2	383,230,000 Aa2 Aa2 133,007,717 Aa2 Aa2 67,780,000 Aa2 Aa2 21,075,000 Aa2 Aa2 125,500,000 Aaa/VMIG-1 Aa2/VMIG-1	383,230,000 Aa2 Aa2 AA- 133,007,717 Aa2 Aa2 AA+ 67,780,000 Aa2 Aa2 AA+ 21,075,000 Aa2 Aa2 AA+ 125,500,000 Aaa/VMIG-1 Aa2/VMIG-1 AA-/NR	383,230,000 Aa2 Aa2 AA- AA- 133,007,717 Aa2 Aa2 AA+ AA+ 67,780,000 Aa2 Aa2 AA+ AA+ 21,075,000 Aa2 Aa2 AA+ AA+ 125,500,000 Aaa/VMIG-1 Aa2/VMIG-1 AA-/NR	383,230,000 Aa2 Aa2 AA- AA- AA- AA- 133,007,717 Aa2 Aa2 AA+ AA+ WR 67,780,000 Aa2 Aa2 AA+ AA+ AA+ AA+ 21,075,000 Aa2 Aa2 AA+ AA+ AA+ AA+ 125,500,000 Aaa/VMIG-1 Aa2/VMIG-1 AA-/NR AA-/NR AAA/F1+

_			RA	TINGS		
Par Amount of	Mood	ly's Rating	S&P	Rating	Fitc	h Rating
Bonds Issued	3/31/2015	as of 3/31/16	3/31/2015	as of 3/31/16	3/31/2015	as of 3/31/16

MUNICIPAL FACILITIES:	
• Municipal Health Facilities Improvement Program Lease Revenue Bonds (The City of New York Issue), Series 2006A (FGIC) 12,135,000 Aa2 Aa2 AA- AA- NR	NR
• Municipal Health Facilities Improvement Program Lease Revenue Bonds (The City of New York Issue), Series 2010A 30,185,000 Aa2 Aa2 AA- AA- NR	NR
• Municipal Health Facilities Improvement Program Lease Revenue Bonds (New York City Issue), 1998 Series 1 (Assured) 294,960,000 Aa2 Aa2 AA AA AA AA-	AA-
• Municipal Health Facilities Improvement Program Lease Revenue Bonds (New York City Issue), 2001 Series 2 (reoffered in 2008) 414,095,000 Aa3 Aa3 AA- AA- AA- AA- AA- AA- AA- AA- AA- AA	AA-
• Municipal Health Facilities Improvement Program Lease Revenue Bonds (New York City Issue), 2008 Series 1 71,660,000 Aa2 Aa2 AA- AA- AA- AA-	AA-
• Municipal Health Facilities Improvement Program Lease Revenue Bonds (New York City Issue), 2010 Series 1 131,105,000 Aa2 Aa2 AA- AA- NR	NR
MASTER BOCES PROGRAMS:	
• Master BOCES Program Lease Revenue Bonds (St. Lawrence-Lewis Issue), Series 2007 (Assured)  10,500,000  Aa2  Aa2  AA  AA  AA  AA  AA	AA
• Master BOCES Program Lease Revenue Bonds (Delaware, Chenango, Madison, and Otsego Issue), Series 2007 (XLCA)  47,755,000  47,755,000  A2  A2  A4  A4  A4  A4  AA	AA
• Master BOCES Program Lease Revenue Bonds (Genesee Valley Issue), Series 2008 (Assured)  38,165,000  A2  AA  AA  AA  AA  AA  AA  AA  AA	AA
• Master BOCES Program Lease Revenue Bonds (Oneida Herkimer Madison Issue), Series 2008 (partial Assured)  • ABA SA AA AA AA AA	AA
• Master BOCES Program Lease Revenue Bonds (Nassau County Issue), Series 2009 (partial Assured)  • The program Lease Revenue Bonds (Nassau County Issue), Series 2009 (partial Assured)  • The program Lease Revenue Bonds (Nassau County Issue), Series 2009 (partial Assured)  • The program Lease Revenue Bonds (Nassau County Issue), Series 2009 (partial Assured)	AA
• Master BOCES Program Lease Revenue Bonds (Herkimer-Fulton-Hamilton-Otsego Issue), Series 2009 (partial Assured)  • Master BOCES Program Lease Revenue Bonds (Herkimer-Fulton-Hamilton-Otsego Issue), Series 2010 (Assured)  • NR	NR
• Master BOCES Program Lease Revenue Bonds (Nassau County Issue), Series 2011 (partial Assured)  24,785,000 Aa2 Aa2 AA AA NR  ABBREAU POCES Program Lease Revenue Bonds (Nassau County Issue), Series 2011 (partial Assured)	NR
• Master BOCES Program Lease Revenue Bonds (St. Lawrence-Lewis Issue), Series 2011 6,800,000 Aa2 Aa2 A+ A+ NR	NR
• Master BOCES Program Lease Revenue Refunding Bonds (Broome-Tioga Issue), Series 2014A (BAM)  6,485,000  A2  A2  AA  AA  NR	NR
• Master BOCES Program Lease Revenue Refunding Bonds (Madison-Oneida Issue), Series 2014B (BAM) 6,065,000 Aa2 Aa2 AA AA NR	NR
• Master BOCES Program Lease Revenue Refunding Bonds (Wayne-Finger Lakes Issue), Series 2014C (BAM) 6,450,000 Aa2 Aa2 AA AA NR	NR
• Master BOCES Program Lease Refunding Revenue Bonds, Delaware, Chenango, Madison & Otsego Issue, Series 2015 32,625,000 Post 3/31/15 Aa2 Post 3/31/15 A+ Post 3/31/15	NR
• Master BOCES Program Lease Refunding Revenue Bonds, St. Lawrence-Lewis Issue, Series 2015 7,860,000 Post 3/31/15 Aa2 Post 3/31/15 A+ Post 3/31/15	NR
• Master BOCES Program Lease Refunding Revenue Bonds, Onondaga, Cortland and Madison Issue, Series 2015 5,890,000 Post 3/31/15 Aa2 Post 3/31/15 NR Post 3/31/15	NR
SCHOOL DISTRICTS REVENUE BOND FINANCING PROGRAMS:	
• School Districts Revenue Bond Financing Program Revenue Bonds, Series 2002F (MBIA) 1,335,000 Aa3 Aa3 AA- AA- AA- AA-	AA-
• School Districts Revenue Bond Financing Program Revenue Bonds, Series 2002H (MBIA)  26,850,000  A3  A3  AA-  AA-  AA-  AA-  AA-  AA	AA-
• School Districts Revenue Bond Financing Program Revenue Bonds, Series 2004A (MBIA) 27,655,000 Aa3 Aa3 AA- AA- AA- AA-	AA-
• School Districts Revenue Bond Financing Program Revenue Bonds, Series 2005A (MBIA) 1,585,000 Aa3 WR (10/14/15) AA- (WR (10/1/15) AA-	WR (10/1/15)
• School Districts Revenue Bond Financing Program Revenue Bonds, Series 2005D (MBIA) 24,460,000 A1 A1 AA- AA- AA- AA-	AA-
• School Districts Revenue Bond Financing Program Revenue Bonds, Series 2006A (MBIA)  35,150,000  A1  A1  AA-  AA-  AA-  AA-  AA-  AA	AA-
• School Districts Revenue Bond Financing Program Revenue Bonds, Series 2007A (Assured) 34,005,000 Aa3 Aa3 AA AA AA AA-	AA-
• School Districts Revenue Bond Financing Program Revenue Bonds, Series 2007B (MBIA) 23,930,000 Aa3 Aa3 AA- AA- AA- AA-	AA-
• School Districts Revenue Bond Financing Program Revenue Bonds, Series 2007C (Assured) 52,130,000 A2 A2 AA AA AA AA-	AA-
• School Districts Revenue Bond Financing Program Revenue Bonds, Series 2008A (Assured) 111,090,000 Aa3 Aa3 AA AA AA AA-	AA-
• School Districts Revenue Bond Financing Program Revenue Bonds, Series 2008B (Assured) 30,155,000 A2 A2 AA AA AA AA-	AA-
• School Districts Revenue Bond Financing Program Revenue Bonds, Series 2008C (partial Assured) 41,255,000 43 43 43 4A 4A 4A	AA-
	AA-
• School Districts Revenue Bond Financing Program Revenue Bonds, Series 2008D (Assured)  47,920,000  Aa3  AA  AA  AA  AA  AA	
• School Districts Revenue Bond Financing Program Revenue Bonds, Series 2008D (Assured) • School Districts Revenue Bond Financing Program Revenue Bonds, Series 2008D (Assured) • School Districts Revenue Bond Financing Program Revenue Bonds, Series 2009A (Assured) • AA AA AA  AA-AA-AA-AA-AA-AA-AA-AA-AA-AA-AA-AA-	AA-
• School Districts Revenue Bond Financing Program Revenue Bonds, Series 2008D (Assured) • School Districts Revenue Bond Financing Program Revenue Bonds, Series 2009A (Assured) • School Districts Revenue Bond Financing Program Revenue Bonds, Series 2009A (Assured) • School Districts Revenue Bond Financing Program Revenue Bonds, Series 2009B (Assured) • School Districts Revenue Bond Financing Program Revenue Bonds, Series 2009B (Assured) • AA  AA  AA  AA  AA  AA  AA  AA  AA  A	AA- AA-
• School Districts Revenue Bond Financing Program Revenue Bonds, Series 2008D (Assured) • School Districts Revenue Bond Financing Program Revenue Bonds, Series 2009A (Assured) • School Districts Revenue Bond Financing Program Revenue Bonds, Series 2009A (Assured) • School Districts Revenue Bond Financing Program Revenue Bonds, Series 2009B (Assured) • School Districts Revenue Bond Financing Program Revenue Bonds, Series 2009B (Assured) • School Districts Revenue Bond Financing Program Revenue Bonds, Series 2009C (partial Assured) • AA  • AA	AA- AA- AA-
<ul> <li>School Districts Revenue Bond Financing Program Revenue Bonds, Series 2008D (Assured)</li> <li>School Districts Revenue Bond Financing Program Revenue Bonds, Series 2009A (Assured)</li> <li>School Districts Revenue Bond Financing Program Revenue Bonds, Series 2009A (Assured)</li> <li>School Districts Revenue Bond Financing Program Revenue Bonds, Series 2009B (Assured)</li> <li>School Districts Revenue Bond Financing Program Revenue Bonds, Series 2009B (Assured)</li> <li>School Districts Revenue Bond Financing Program Revenue Bonds, Series 2009C (partial Assured)</li> <li>School Districts Revenue Bond Financing Program Revenue Bonds, Series 2009D (Assured)</li> <li>T57,580,000</li> <li>Aa3</li> <li>Aa3</li> <li>AA</li> <li>AA</li> <li>AA</li> <li>AA</li> </ul> AA-A-A-A-A-A-A-A-A-A-A-A-A-A-A-A-A-A-A	AA- AA- AA- AA-
<ul> <li>School Districts Revenue Bond Financing Program Revenue Bonds, Series 2008D (Assured)</li> <li>School Districts Revenue Bond Financing Program Revenue Bonds, Series 2009A (Assured)</li> <li>School Districts Revenue Bond Financing Program Revenue Bonds, Series 2009B (Assured)</li> <li>School Districts Revenue Bond Financing Program Revenue Bonds, Series 2009B (Assured)</li> <li>School Districts Revenue Bond Financing Program Revenue Bonds, Series 2009B (Assured)</li> <li>School Districts Revenue Bond Financing Program Revenue Bonds, Series 2009C (partial Assured)</li> <li>School Districts Revenue Bond Financing Program Revenue Bonds, Series 2009D (Assured)</li> <li>School Districts Revenue Bond Financing Program Revenue Bonds, Series 2009D (Assured)</li> <li>School Districts Revenue Bond Financing Program Revenue Bonds, Series 2009E (Assured)</li> <li>Aa3 (6/20/15)</li> <li>AA A A A A A A A A A A A A A A A A A A</li></ul>	AA- AA- AA- AA-
• School Districts Revenue Bond Financing Program Revenue Bonds, Series 2008D (Assured) • School Districts Revenue Bond Financing Program Revenue Bonds, Series 2009A (Assured) • School Districts Revenue Bond Financing Program Revenue Bonds, Series 2009A (Assured) • School Districts Revenue Bond Financing Program Revenue Bonds, Series 2009B (Assured) • School Districts Revenue Bond Financing Program Revenue Bonds, Series 2009B (Assured) • School Districts Revenue Bond Financing Program Revenue Bonds, Series 2009C (partial Assured) • School Districts Revenue Bond Financing Program Revenue Bonds, Series 2009D (Assured) • School Districts Revenue Bond Financing Program Revenue Bonds, Series 2009D (Assured) • School Districts Revenue Bond Financing Program Revenue Bonds, Series 2009D (Assured) • Aaa (6/20/15) • AA AA AA AA	AA- AA- AA- AA-

_			TINGS				
Par Amount of	Mood	y's Rating	S&P	Rating	Fitch Rating		
Bonds Issued	3/31/2015	as of 3/31/16	3/31/2015	as of 3/31/16	3/31/2015	as of 3/31/16	

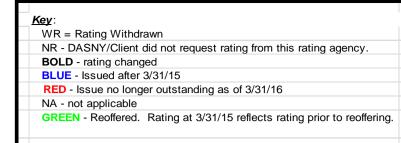
chool Districts Revenue Bond Financing Program Revenue Bonds, Series 2010C (Assured)	23,485,000	Aa3	Aa3	AA	AA	AA-	AA-
chool Districts Revenue Bond Financing Program Revenue Bonds, Series 2010D	4,625,000	Aa3	Aa3	A+	A+	AA-	AA-
chool Districts Revenue Bond Financing Program Revenue Bonds, Series 2011A	261,490,000	Aa3	Aa3	A+	A+	AA-	AA-
chool Districts Revenue Bond Financing Program Revenue Bonds, Series 2011B (Assured)	39,975,000	A1	A1	AA	AA	AA-	AA-
chool Districts Revenue Bond Financing Program Revenue Bonds, Series 2011C	8,125,000	Aa3	Aa3	A+	A+	AA-	AA-
chool Districts Revenue Bond Financing Program Revenue Bonds, Series 2011D (Assured)	17,725,000	A1	A1	AA	AA	AA-	AA-
chool Districts Revenue Bond Financing Program Revenue Bonds, Series 2011E (Assured)	13,495,000	A2	A2	AA	AA	AA-	AA-
chool Districts Revenue Bond Financing Program Revenue Bonds, Series 2011F (Assured)	12,300,000	Aa2	Aa2	AA	AA	AA-	AA-
chool Districts Revenue Bond Financing Program Revenue Bonds, Series 2011G (Assured)	32,685,000	A1	A1	AA	AA	AA-	AA-
chool Districts Revenue Bond Financing Program Revenue Bonds, Series 2011H (Assured)	75,290,000	Aa3	Aa3	AA	AA	AA-	AA-
chool Districts Revenue Bond Financing Program Revenue Bonds, Series 2012A (partial Assured)	124,120,000	NR	NR	AA	AA	AA-	AA-
chool Districts Revenue Bond Financing Program Revenue Bonds, Series 2012B	22,065,000	Aa2	Aa2	A+	A+	AA-	AA-
chool Districts Revenue Bond Financing Program Revenue Bonds, Series 2012C	27,530,000	Aa3	Aa3	A+	A+	AA-	AA-
chool Districts Revenue Bond Financing Program Revenue Bonds, Series 2012D (partial Assured)	39,840,000	NR	NR	AA	AA	AA-	AA-
chool Districts Revenue Bond Financing Program Revenue Bonds, Series 2012E (Assured)	11,320,000	NR	NR	AA	AA	AA-	AA-
chool Districts Revenue Bond Financing Program Revenue Bonds, Series 2012F (partial Assured)	171,410,000	NR	NR	AA	AA	AA-	AA-
chool Districts Revenue Bond Financing Program Revenue Bonds, Series 2012G	79,370,000	NR	NR	AA+	AA+	AA-	AA-
chool Districts Revenue Bond Financing Program Revenue Bonds, Series 2012H	76,500,000	Aa3	Aa3	NR	NR	AA-	AA-
chool Districts Revenue Bond Financing Program Revenue Bonds, Series 2012l	13,135,000	NR	NR	AA	AA	AA-	AA-
chool Districts Revenue Bond Financing Program Revenue Bonds, Series 2012J	22,265,000	NR	NR	AA-	AA-	AA-	AA-
chool Districts Revenue Bond Financing Program Revenue Bonds, Series 2012K (partial Assured)	6,425,000	NR	NR	AA	AA	AA-	AA-
chool Districts Revenue Bond Financing Program Revenue Bonds, Series 2013A (partial Assured)	35,270,000	NR	NR	AA	AA	AA-	AA-
chool Districts Revenue Bond Financing Program Revenue Bonds, Series 2013B	7,610,000	NR	NR	AA	AA	AA-	AA-
chool Districts Revenue Bond Financing Program Revenue Bonds, Series 2013C	28,430,000	NR	NR	AA-	AA-	AA-	AA-
chool Districts Revenue Bond Financing Program Revenue Bonds, Series 2013D	6,305,000	Aa3	Aa3	NR	NR	AA-	AA-
chool Districts Revenue Bond Financing Program Revenue Bonds, Series 2013E (partial Assured)	39,660,000	NR	NR	AA	AA	AA-	AA-
chool Districts Revenue Bond Financing Program Revenue Bonds, Series 2013F (BAM)	59,390,000	NR	NR	AA	AA	AA-	AA-
chool Districts Revenue Bond Financing Program Revenue Bonds, Series 2014A (Assured)	153,340,000	NR	NR	AA	AA	AA-	AA-
chool Districts Revenue Bond Financing Program Revenue Bonds, Series 2014B	6,960,000	Aa3	Aa3	NR	NR	AA-	AA-
chool Districts Revenue Bond Financing Program Revenue Bonds, Series 2014C	28,945,000	NR	NR	AA	AA	AA-	AA-
chool Districts Revenue Bond Financing Program Revenue Bonds, Series 2014D	8,710,000	Aa2	Aa2	NR	NR	AA-	AA-
chool Districts Revenue Bond Financing Program Revenue Bonds, Series 2014E	39,005,000	NR	NR	AA	AA	AA-	AA-
chool Districts Revenue Bond Financing Program Revenue Bonds, Series 2014F	16,165,000	Aa3	Aa3	NR	NR	AA-	AA-
chool Districts Revenue Bond Financing Program Revenue Bonds, Series 2015A (Assured)	41,325,000	Post 3/31/15	Aa3	Post 3/31/15	AA	Post 3/31/15	AA-
chool Districts Revenue Bond Financing Program Revenue Bonds, Series 2015B (Assured)	57,040,000	Post 3/31/15	NR	Post 3/31/15	AA	Post 3/31/15	AA-
chool Districts Revenue Bond Financing Program Revenue Bonds, Series 2015C (Assured)	5,850,000	Post 3/31/15	Aa3	Post 3/31/15	AA	Post 3/31/15	AA-
chool Districts Revenue Bond Financing Program Revenue Bonds, Series 2015D (partial BAM)	84,965,000	Post 3/31/15	NR	Post 3/31/15	AA	Post 3/31/15	AA-
chool Districts Revenue Bond Financing Program Revenue Bonds, Series 2015E (partial BAM)	14,430,000	Post 3/31/15	Aa3	Post 3/31/15	NR	Post 3/31/15	AA-
chool Districts Revenue Bond Financing Program Revenue Bonds, Series 2015F (partial BAM)	28,895,000		NR	Post 3/31/15	AA	Post 3/31/15	AA-



_	RATINGS							
Par Amount of	Moody's Rating		S&P	Rating	Fitch Rating			
<b>Bonds Issued</b>	3/31/2015	as of 3/31/16	3/31/2015	as of 3/31/16	3/31/2015	as of 3/31/16		

REEN - Reoliered. Rating at 3/31/15 reliects rating prior to reoliering.							
CRECIAL ACT COLICOL DISTRICTS PROCESSAS.							
<ul> <li>SPECIAL ACT SCHOOL DISTRICTS PROGRAM:</li> <li>Special Act School Districts Program Insured Revenue Bonds, Series 1995 (MBIA)</li> </ul>	29,770,000	A3	А3	AA-	AA-	NR	NR
• Special Act School Districts Program Insured Revenue Bonds, Series 1998 (Assured)	74,220,000	A2	A2	AA	AA	NR	NR
Special Act School Districts Program Insured Revenue Bonds, Series 1999 (MBIA)	24,185,000	NR	NR	AA-	AA-	WR	WR
George Junior Republic Union Free School District Private Placement Bonds, Series 2013	9,082,000	NA	NA	NA	NA	NA	NA
CITY UNIVERSITY:							
City University System Consolidated Revenue Bonds, Series 1993A	311,880,000	Aa2	Aa2	AA	AA	AA	AA
City University System Consolidated Revenue Bonds, Series 1995A	157,990,000	Aa2	Aa2	AA	AA	AA	AA
City University System Consolidated Second General Resolution Revenue Bonds, Series 1993A	271,775,000	Aa2	Aa2	AA	AA	AA	AA
City University System Consolidated Fifth General Resolution Revenue Bonds, Series 2005A (FGIC)	313,455,000	NR	NR	AA	AA	AA	AA
City University System Consolidated Fifth General Resolution Revenue Bonds, Series 2006A	35,225,000	NR	NR	AA	AA	AA	AA
City University System Consolidated Fifth General Resolution Revenue Bonds, Series 2008A	117,105,000	NR	NR	AA	AA	AA	AA
City University System Consolidated Fifth General Resolution Revenue Bonds, Series 2008B	280,780,000	NR	NR	AA	AA	AA	AA
City University System Consolidated Fifth General Resolution Revenue Bonds, Series 2008C (Bank of America LOC)	337,475,000	NR	NR	AAA/A-1	AAA/A-1	AAA/F1	AAA/F1
• City University System Consolidated Fifth General Resolution Revenue Bonds, Series 2008D (TD Banknorth LOC)	150,100,000	NR	NR	AAA/A-1+	AAA/A-1+	AAA/F1+	AAA/F1+
City University System Consolidated Fifth General Resolution Revenue Bonds, Series 2008E	107,095,000	NR	NR	AA	AA	AA	AA
• City University System Consolidated Fifth General Resolution Revenue Bonds, Series 2010A	196,205,000	NR	NR	AA	AA	AA	AA
<ul> <li>PARTMENT OF EDUCATION:</li> <li>Department of Education of the State of New York Issue, Series 2006A</li> </ul>	21,420,000	NR	NR	AA	AA	AA	AA
Department of Education of the State of New York Issue, Series 2000A	21,420,000	INIX	INIX				
EPARTMENT OF HEALTH:							
• Department of Health of the State of New York Revenue Bonds, Series 1999A (MBIA)	20,800,000	Aa2	Aa2	AA+	AA+	AA	AA
Department of Health of the State of New York Revenue Refunding Bonds, Series 2003	41,910,000	NR	NR	AA	AA+	AA	AA
Department of Health of the State of New York Revenue Refunding Bonds, Series 2004 (Sub-Series 1) (partial FGIC)	77,245,000	NR	NR	AA	AA	AA	AA
Department of Health of the State of New York Revenue Refunding Bonds, Series 2004 (Sub-Series 2) (partial FGIC)      Department of Health of the State of New York Revenue Refunding Bonds, Series 2004 (Sub-Series 2) (partial FGIC)		NR	NR	AA	AA		
bepartment of freatth of the State of New York Revenue Refunding bonds, Series 2004 (Sub-Series 2) (partial FGIO)		INIX	INIX			ΛΛ	Λ Λ
Department of Health of the State of New York Refunding Issue Series 2004	78,870,000	ND	ND			AA	AA
• Department of Health of the State of New York Refunding Issue, Series 2004 • Department of Health of the State of New York Revenue Refunding Rende, Series 2005 (partial CIEC)	57,050,000	NR ND	NR ND	AA	AA	AA	AA
Department of Health of the State of New York Revenue Refunding Bonds, Series 2005A (partial CIFG)	<b>57,050,000</b> 51,465,000	NR	NR	AA AA	AA AA	AA AA	AA AA
<ul> <li>Department of Health of the State of New York Revenue Refunding Bonds, Series 2005A (partial CIFG)</li> <li>Department of Health of the State of New York Revenue Bonds, Series 2006A (partial XLCA)</li> </ul>	<b>57,050,000</b> 51,465,000 22,725,000	NR NR	NR NR	AA AA AA	AA AA AA	AA AA AA	AA AA AA
<ul> <li>Department of Health of the State of New York Revenue Refunding Bonds, Series 2005A (partial CIFG)</li> <li>Department of Health of the State of New York Revenue Bonds, Series 2006A (partial XLCA)</li> <li>Department of Health of the State of New York Revenue Bonds, Series 2011A</li> </ul>	<b>57,050,000</b> 51,465,000 22,725,000 48,180,000	NR NR NR	NR NR NR	AA AA AA	AA AA AA AA	AA AA AA	AA AA AA AA
<ul> <li>Department of Health of the State of New York Revenue Refunding Bonds, Series 2005A (partial CIFG)</li> <li>Department of Health of the State of New York Revenue Bonds, Series 2006A (partial XLCA)</li> </ul>	<b>57,050,000</b> 51,465,000 22,725,000	NR NR	NR NR	AA AA AA	AA AA AA	AA AA AA	AA AA AA
<ul> <li>Department of Health of the State of New York Revenue Refunding Bonds, Series 2005A (partial CIFG)</li> <li>Department of Health of the State of New York Revenue Bonds, Series 2006A (partial XLCA)</li> <li>Department of Health of the State of New York Revenue Bonds, Series 2011A</li> <li>Department of Health Veterans Home Revenue Bonds, Series 2011A</li> </ul> ENTAL HEALTH SERVICES FACILITIES:	<b>57,050,000</b> 51,465,000 22,725,000 48,180,000 11,535,000	NR NR NR NR	NR NR NR NR	AA AA AA AA	AA AA AA AA	AA AA AA AA	AA AA AA AA
<ul> <li>Department of Health of the State of New York Revenue Refunding Bonds, Series 2005A (partial CIFG)</li> <li>Department of Health of the State of New York Revenue Bonds, Series 2006A (partial XLCA)</li> <li>Department of Health of the State of New York Revenue Bonds, Series 2011A</li> <li>Department of Health Veterans Home Revenue Bonds, Series 2011A</li> <li>ENTAL HEALTH SERVICES FACILITIES:         <ul> <li>Mental Health Services Facilities Improvement Revenue Bonds, Series 1996B (partial MBIA)</li> </ul> </li> </ul>	57,050,000 51,465,000 22,725,000 48,180,000 11,535,000 245,600,000	NR NR NR NR	NR NR NR NR	AA AA AA AA AA	AA AA AA AA	AA AA AA AA WR	AA AA AA AA WR
<ul> <li>Department of Health of the State of New York Revenue Refunding Bonds, Series 2005A (partial CIFG)</li> <li>Department of Health of the State of New York Revenue Bonds, Series 2006A (partial XLCA)</li> <li>Department of Health of the State of New York Revenue Bonds, Series 2011A</li> <li>Department of Health Veterans Home Revenue Bonds, Series 2011A</li> <li>INTAL HEALTH SERVICES FACILITIES:         <ul> <li>Mental Health Services Facilities Improvement Revenue Bonds, Series 1996B (partial MBIA)</li> <li>Mental Health Services Facilities Improvement Revenue Bonds, Series 2000C (partial Assured)</li> </ul> </li> </ul>	57,050,000 51,465,000 22,725,000 48,180,000 11,535,000 245,600,000 8,615,000	NR NR NR NR NR	NR NR NR NR Aa2 NR	AA AA AA AA AA	AA AA AA AA AA	AA AA AA AA WR	AA AA AA AA WR
<ul> <li>Department of Health of the State of New York Revenue Refunding Bonds, Series 2005A (partial CIFG)</li> <li>Department of Health of the State of New York Revenue Bonds, Series 2006A (partial XLCA)</li> <li>Department of Health of the State of New York Revenue Bonds, Series 2011A</li> <li>Department of Health Veterans Home Revenue Bonds, Series 2011A</li> <li>NTAL HEALTH SERVICES FACILITIES:         <ul> <li>Mental Health Services Facilities Improvement Revenue Bonds, Series 1996B (partial MBIA)</li> <li>Mental Health Services Facilities Improvement Revenue Bonds, Series 2000C (partial Assured)</li> <li>Mental Health Services Facilities Improvement Revenue Bonds, Series 2003A</li> </ul> </li> </ul>	57,050,000 51,465,000 22,725,000 48,180,000 11,535,000 245,600,000 8,615,000 14,330,000	NR NR NR NR NR NR NR	NR NR NR NR NR NR NR	AA AA AA AA AA AA	AA AA AA AA AA AA	AA AA AA AA WR WR WR	AA AA AA AA WR WR WR
<ul> <li>Department of Health of the State of New York Revenue Refunding Bonds, Series 2005A (partial CIFG)</li> <li>Department of Health of the State of New York Revenue Bonds, Series 2006A (partial XLCA)</li> <li>Department of Health of the State of New York Revenue Bonds, Series 2011A</li> <li>Department of Health Veterans Home Revenue Bonds, Series 2011A</li> <li>NTAL HEALTH SERVICES FACILITIES:         <ul> <li>Mental Health Services Facilities Improvement Revenue Bonds, Series 1996B (partial MBIA)</li> <li>Mental Health Services Facilities Improvement Revenue Bonds, Series 2000C (partial Assured)</li> <li>Mental Health Services Facilities Improvement Revenue Bonds, Series 2003A</li> <li>Mental Health Services Facilities Improvement Revenue Bonds, Series 2003B</li> </ul> </li> </ul>	57,050,000 51,465,000 22,725,000 48,180,000 11,535,000 245,600,000 8,615,000 14,330,000 169,540,000	NR NR NR NR NR NR Aa2 NR NR NR	NR NR NR NR NR NR NR Aa2 NR NR	AA	AA AA AA AA AA AA AA	AA AA AA AA WR WR WR WR	AA AA AA AA WR WR WR WR WR
<ul> <li>Department of Health of the State of New York Revenue Refunding Bonds, Series 2005A (partial CIFG)</li> <li>Department of Health of the State of New York Revenue Bonds, Series 2006A (partial XLCA)</li> <li>Department of Health of the State of New York Revenue Bonds, Series 2011A</li> <li>Department of Health Veterans Home Revenue Bonds, Series 2011A</li> <li>NTAL HEALTH SERVICES FACILITIES:         <ul> <li>Mental Health Services Facilities Improvement Revenue Bonds, Series 1996B (partial MBIA)</li> <li>Mental Health Services Facilities Improvement Revenue Bonds, Series 2000C (partial Assured)</li> <li>Mental Health Services Facilities Improvement Revenue Bonds, Series 2003A</li> </ul> </li> <li>Mental Health Services Facilities Improvement Revenue Bonds, Series 2003B</li> <li>Mental Health Services Facilities Improvement Revenue Bonds, Series 2003D-2 (RBC LOC)</li> </ul>	57,050,000 51,465,000 22,725,000 48,180,000 11,535,000 245,600,000 8,615,000 14,330,000 169,540,000 818,800,000	NR NR NR NR NR NR Aa2 NR NR NR NR	NR NR NR NR NR NR Aa2 NR NR NR NR	AA AA AA AA AA AA AA AA AAA/A-1+	AA AA AA AA AA AA AA AAA/A-1+	AA AA AA AA  WR WR WR WR WR AAA/F1+	AA AA AA AA WR WR WR WR WR AAA/F1+
<ul> <li>Department of Health of the State of New York Revenue Refunding Bonds, Series 2005A (partial CIFG)</li> <li>Department of Health of the State of New York Revenue Bonds, Series 2006A (partial XLCA)</li> <li>Department of Health of the State of New York Revenue Bonds, Series 2011A</li> <li>Department of Health Veterans Home Revenue Bonds, Series 2011A</li> <li>NTAL HEALTH SERVICES FACILITIES:         <ul> <li>Mental Health Services Facilities Improvement Revenue Bonds, Series 1996B (partial MBIA)</li> <li>Mental Health Services Facilities Improvement Revenue Bonds, Series 2000C (partial Assured)</li> <li>Mental Health Services Facilities Improvement Revenue Bonds, Series 2003A</li> <li>Mental Health Services Facilities Improvement Revenue Bonds, Series 2003D-2 (RBC LOC)</li> <li>Mental Health Services Facilities Improvement Revenue Bonds, Series 2005C-1 (partial FGIC)</li> </ul> </li> </ul>	57,050,000 51,465,000 22,725,000 48,180,000 11,535,000 245,600,000 8,615,000 14,330,000 169,540,000 818,800,000 106,300,000	NR	NR NR NR NR NR NR  Aa2 NR NR NR NR NR	AA	AA	AA AA AA AA AA WR WR WR WR AAA/F1+ AA	AA AA AA AA AA WR WR WR WR AAA/F1+ AA
<ul> <li>Department of Health of the State of New York Revenue Refunding Bonds, Series 2005A (partial CIFG)</li> <li>Department of Health of the State of New York Revenue Bonds, Series 2006A (partial XLCA)</li> <li>Department of Health of the State of New York Revenue Bonds, Series 2011A</li> <li>Department of Health Veterans Home Revenue Bonds, Series 2011A</li> <li>NTAL HEALTH SERVICES FACILITIES:         <ul> <li>Mental Health Services Facilities Improvement Revenue Bonds, Series 1996B (partial MBIA)</li> <li>Mental Health Services Facilities Improvement Revenue Bonds, Series 2000C (partial Assured)</li> <li>Mental Health Services Facilities Improvement Revenue Bonds, Series 2003A</li> </ul> </li> <li>Mental Health Services Facilities Improvement Revenue Bonds, Series 2003D-2 (RBC LOC)</li> <li>Mental Health Services Facilities Improvement Revenue Bonds, Series 2005C-1 (partial FGIC)</li> <li>Mental Health Services Facilities Improvement Revenue Bonds, Series 2005F (partial FGIC)</li> </ul>	57,050,000 51,465,000 22,725,000 48,180,000 11,535,000 245,600,000 8,615,000 14,330,000 169,540,000 818,800,000 106,300,000 19,545,000	NR N	NR N	AA	AA	AA AA AA AA  WR WR WR WR WR AAA/F1+ AA WR	WR W
<ul> <li>Department of Health of the State of New York Revenue Refunding Bonds, Series 2005A (partial CIFG)</li> <li>Department of Health of the State of New York Revenue Bonds, Series 2006A (partial XLCA)</li> <li>Department of Health of the State of New York Revenue Bonds, Series 2011A</li> <li>Department of Health Veterans Home Revenue Bonds, Series 2011A</li> <li>NTAL HEALTH SERVICES FACILITIES:         <ul> <li>Mental Health Services Facilities Improvement Revenue Bonds, Series 1996B (partial MBIA)</li> <li>Mental Health Services Facilities Improvement Revenue Bonds, Series 2000C (partial Assured)</li> <li>Mental Health Services Facilities Improvement Revenue Bonds, Series 2003A</li> <li>Mental Health Services Facilities Improvement Revenue Bonds, Series 2003D-2 (RBC LOC)</li> <li>Mental Health Services Facilities Improvement Revenue Bonds, Series 2005C-1 (partial FGIC)</li> <li>Mental Health Services Facilities Improvement Revenue Bonds, Series 2005F (partial FGIC)</li> <li>Mental Health Services Facilities Improvement Revenue Bonds, Series 2007A (partial Assured)</li> </ul> </li> </ul>	57,050,000 51,465,000 22,725,000 48,180,000 11,535,000 245,600,000 8,615,000 14,330,000 169,540,000 818,800,000 106,300,000 19,545,000 168,785,000	NR N	NR N	AA	AA	AA AA AA AA AA  WR WR WR WR WR WR WR AAA/F1+ AA WR AA	AA AA AA AA AA WR WR WR WR WR WR WR WR AAA/F1+ AA WR AA
<ul> <li>Department of Health of the State of New York Revenue Refunding Bonds, Series 2005A (partial CIFG)</li> <li>Department of Health of the State of New York Revenue Bonds, Series 2006A (partial XLCA)</li> <li>Department of Health of the State of New York Revenue Bonds, Series 2011A</li> <li>Department of Health Veterans Home Revenue Bonds, Series 2011A</li> <li>Department of Health Veterans Home Revenue Bonds, Series 2011A</li> <li>ENTAL HEALTH SERVICES FACILITIES:         <ul> <li>Mental Health Services Facilities Improvement Revenue Bonds, Series 1996B (partial MBIA)</li> <li>Mental Health Services Facilities Improvement Revenue Bonds, Series 2000C (partial Assured)</li> <li>Mental Health Services Facilities Improvement Revenue Bonds, Series 2003A</li> <li>Mental Health Services Facilities Improvement Revenue Bonds, Series 2003D-2 (RBC LOC)</li> <li>Mental Health Services Facilities Improvement Revenue Bonds, Series 2005C-1 (partial FGIC)</li> <li>Mental Health Services Facilities Improvement Revenue Bonds, Series 2005F (partial FGIC)</li> <li>Mental Health Services Facilities Improvement Revenue Bonds, Series 2007A (partial Assured)</li> <li>Mental Health Services Facilities Improvement Revenue Bonds, Series 2007B (partial Assured)</li> </ul> </li> </ul>	57,050,000 51,465,000 22,725,000 48,180,000 11,535,000 245,600,000 8,615,000 14,330,000 169,540,000 818,800,000 106,300,000 19,545,000 168,785,000 40,865,000	NR N	NR N	AA	AA	AA AA AA AA  WR WR WR WR WR WR WR AAA/F1+ AA WR AA	AA AA AA AA WR WR WR WR WR WR WR AAA/F1+ AA WR AA
<ul> <li>Department of Health of the State of New York Revenue Refunding Bonds, Series 2005A (partial CIFG)</li> <li>Department of Health of the State of New York Revenue Bonds, Series 2006A (partial XLCA)</li> <li>Department of Health of the State of New York Revenue Bonds, Series 2011A</li> <li>Department of Health Veterans Home Revenue Bonds, Series 2011A</li> <li>ENTAL HEALTH SERVICES FACILITIES:         <ul> <li>Mental Health Services Facilities Improvement Revenue Bonds, Series 1996B (partial MBIA)</li> <li>Mental Health Services Facilities Improvement Revenue Bonds, Series 2000C (partial Assured)</li> <li>Mental Health Services Facilities Improvement Revenue Bonds, Series 2003A</li> <li>Mental Health Services Facilities Improvement Revenue Bonds, Series 2003B</li> <li>Mental Health Services Facilities Improvement Revenue Bonds, Series 2003D-2 (RBC LOC)</li> <li>Mental Health Services Facilities Improvement Revenue Bonds, Series 2005C-1 (partial FGIC)</li> <li>Mental Health Services Facilities Improvement Revenue Bonds, Series 2005F (partial FGIC)</li> <li>Mental Health Services Facilities Improvement Revenue Bonds, Series 2007A (partial Assured)</li> </ul> </li> </ul>	57,050,000 51,465,000 22,725,000 48,180,000 11,535,000 245,600,000 8,615,000 14,330,000 169,540,000 818,800,000 106,300,000 19,545,000 168,785,000	NR N	NR N	AA	AA	AA AA AA AA AA  WR WR WR WR WR WR WR AAA/F1+ AA WR AA	AA AA AA AA AA WR WR WR WR WR WR WR AAA/F1+ AA WR AA

Mental Health Services Facilities Improvement Revenue Bonds, Series 2008A	163,475,000	NR	NR	AA	AA	- AA	AA
Mental Health Services Facilities Improvement Revenue Bonds, Series 2008B	81,175,000	NR	NR	AA	AA	AA	AA
Mental Health Services Facilities Improvement Revenue Bonds, Series 2008C	38,820,000	NR	NR	AA	AA	AA	AA
Mental Health Services Facilities Improvement Revenue Bonds, Series 2008D	191,920,000	NR	NR	AA	AA	AA	AA
Mental Health Services Facilities Improvement Revenue Bonds, Series 2008E	41,065,000	NR	NR	AA	AA	AA	AA
Mental Health Services Facilities Improvement Revenue Bonds, Series 2008F	169,515,000	NR	NR	AA	AA	AA	AA
Mental Health Services Facilities Improvement Revenue Bonds, Series 2009A-1	443,495,000	NR	NR	AA	AA	AA	AA
Mental Health Services Facilities Improvement Revenue Bonds, Series 2010A	252,830,000	NR	NR	AA	AA	AA	AA
Mental Health Services Facilities improvement Nevenue Bonds, Series 2010A	232,030,000	INIX	INIX				
SERVICE CONTRACTS:							
• State Service Contract Revenue Bonds, (Albany County Airport Project), Series 2005	21,445,000	NR	NR	AA	AA	AA	AA
• State of New York Consolidated Service Contract Refunding Revenue Bonds, Series 2007 (partial Assured) (3)	28,095,000	NR	NR	AA	AA	AA	AA
• State of New York Consolidated Service Contract Refunding Revenue Bonds, Series 2009A (3)	607,160,000	NR	NR	AA	AA	AA	AA
• State of New York Consolidated Service Contract Refunding Revenue Bonds, Series 2010 (3)	120,275,000	Aa2	Aa2	NR	NR	AA	AA
STATE UNIVERSITY DORMITORY FACILITIES:							
• State University Dormitory Facilities Issue Lease Revenue Bonds, Series 2003A (partial FGIC)	59,855,000	Aa2	Aa2	AA-	AA-	AA-	AA-
• State University Dormitory Facilities Issue Lease Revenue Bonds, Series 2003C (reoffered 2005) (FGIC)	5,850,000	NR	NR	AA-	AA-	WR	WR
• State University Dormitory Facilities Issue Lease Revenue Bonds, Series 2004A (partial MBIA)	63,355,000	NR	NR	AA-	AA-	AA-	AA-
State University Dormitory Facilities Issue Lease Revenue Bonds, Series 2005A (MBIA)	70,060,000	NR	NR	AA-	AA-	AA-	AA-
• State University Dormitory Facilities Issue Lease Revenue Bonds, Series 2005B (MBIA)	72,085,000	NR	NR	AA-	AA-	AA-	AA-
• State University Dormitory Facilities Issue Lease Revenue Bonds, Series 2005C (MBIA)	33,970,000	NR	NR	AA-	AA-	AA-	AA-
• State University Dormitory Facilities Issue Lease Revenue Bonds, Series 2006A (partial MBIA)	87,430,000	NR	NR	AA-	AA-	AA-	AA-
State University Dormitory Facilities Issue Lease Revenue Bonds, Series 2007	145,405,000	Aa2	Aa2	AA-	AA-	NR	NR
State University Dormitory Facilities Issue Lease Revenue Bonds, Series 2008A	129,375,000	Aa2	Aa2	AA-	AA-	NR	NR
State University Dormitory Facilities Issue Lease Revenue Bonds, Series 2009A	100,120,000	Aa2	Aa2	AA-	AA-	NR	NR
State University Dormitory Facilities Issue Lease Revenue Bonds, Series 2010A	128,340,000	Aa2	Aa2	NR	NR	AA-	AA-
State University Dormitory Facilities Issue Lease Revenue Bonds, Series 2011A	260,000,000	Aa2	Aa2	NR	NR	AA-	AA-
State University Dormitory Facilities Issue Lease Revenue Bonds, Series 2012A	234,720,000	Aa2	Aa2	AA-	AA-	NR	NR
STATE UNIVERSITY EDUCATIONAL FACILITIES:							
State University Educational Facilities Revenue Bonds, Series 1993A	1,009,965,000	Aa2	Aa2	AA	AA	AA	AA
State University Educational Facilities Revenue Bonds, Series 1993B	429,750,000	Aa2	Aa2	AA	AA	AA	AA
State University Educational Facilities Revenue Bonds, Series 1994A (MBIA)	54,999,556	Aa2	Aa2	AA-	AA-	WR	WR
• State University Educational Facilities Revenue Bonds, Series 2000C (Assured)	36,615,000	NR	NR	AA	AA	AA	AA
State University Educational Facilities Issue, Series 2005A (partial FGIC)	172,025,000	NR	NR	AA	AA	AA	AA
State University Educational Facilities Issue, Series 2012A	838,100,000	NR	NR	AA	AA	AA	AA



_							
Par Amount of	Moody's Rating		S&P	Rating	Fitch Rating		
Bonds Issued	3/31/2015	as of 3/31/16	3/31/2015	as of 3/31/16	3/31/2015	as of 3/31/16	

STATE COMMUNITY COLLEGES:	18,515,000	NR	NR	۸۸	AA	^ ^	۸۸
Fashion Institute of Technology Revenue Bonds, Series 2000  Upstate Community Colleges Revenue Bonds, Series 2005A (partial FGIC)	44,900,000	NR NR	NR NR	AA AA	AA	AA AA	AA AA
	<u> </u>						
Upstate Community Colleges Revenue Bonds, Series 2005B (partial FGIC)	29,855,000	NR	NR	AA	AA	AA	AA
Upstate Community Colleges Revenue Bonds, Series 2005C (reoffered in 2008)	54,080,000	NR	NR	WR	WR	WR	WR
RSONAL INCOME TAX (PIT):							
PIT (EDUCATION)							
State Personal Income Tax Revenue Bonds (Education), Series 2005A	32,515,000	NR	NR	AAA	AAA	AA+	AA+
State Personal Income Tax Revenue Refunding Bonds (Education), Series 2005B	281,485,000	NR	NR	AAA	AAA	AA+	AA+
State Personal Income Tax Revenue Bonds (Education), Series 2005E (Federally Taxable)	5,085,000	NR	NR	AAA	AAA	AA+	AA+
State Personal Income Tax Revenue Bonds (Education), Series 2005F	836,185,000	NR	NR	AAA	AAA	AA+	AA+
State Personal Income Tax Revenue Bonds (Education), Series 2005G (Federally Taxable)	86,140,000	NR	NR	AAA	AAA	AA+	AA+
State Personal Income Tax Revenue Bonds (Education), Series 2006A	50,400,000	NR	NR	AAA	AAA	AA+	AA+
State Personal Income Tax Revenue Bonds (Education), Series 2006B (Federally Taxable)	135,220,000	NR	NR	AAA	AAA	AA+	AA+
State Personal Income Tax Revenue Bonds (Education), Series 2006C	757,175,000	NR	NR	AAA	AAA	AA+	AA+
State Personal Income Tax Revenue Bonds (Education), Series 2006D	806,265,000	NR	NR	AAA	AAA	AA+	AA+
State Personal Income Tax Revenue Bonds (Education), Series 2006E (Federally Taxable)	72,585,000	NR	NR	AAA	AAA	AA+	AA+
State Personal Income Tax Revenue Bonds (Education), Series 2007A	441,895,000	NR	NR	AAA	AAA	AA+	AA+
State Personal Income Tax Revenue Bonds (Education), Series 2007B	20,275,000	NR	NR	AAA	AAA	AA+	AA+
State Personal Income Tax Revenue Bonds (Education), Series 2007C	600,000,000	NR	NR	AAA	AAA	AA+	AA+
State Personal Income Tax Revenue Bonds (Education), Series 2008A	442,035,000	NR	NR	AAA	AAA	AA+	AA+
State Personal Income Tax Revenue Bonds (Education), Series 2008B	656,135,000	NR	NR	AAA	AAA	AA+	AA+
State Personal Income Tax Revenue Bonds (Education), Series 2009A	291,630,000	NR	NR	AAA	AAA	AA+	AA+
State Personal Income Tax Revenue Bonds (Education) Qualified School Construction Bonds, Series 2009 (Tax Credit Bonds)	58,560,000	NR	NR	AAA	AAA	AA+	AA+
State Personal Income Tax Revenue Bonds (Education) Qualified School Construction Bonds, Series 2010 (Federally Taxable)	133,485,000	NR	NR	AAA	AAA	AA+	AA+
PIT (ECONOMIC DEVELOPMENT AND HOUSING)							
State Personal Income Tax Revenue Bonds (Economic Development and Housing), Series 2006A (Federally Taxable)	25,230,000	NR	NR	AAA	AAA	AA+	AA+
State Personal Income Tax Revenue Bonds (Economic Development and Housing), Series 2006B	9,885,000	NR	NR	AAA	NR (3/16/16)	AA+	NR (3/15/16
State Personal Income Tax Revenue Bonds (Economic Development and Housing), Series 2007A (Federally Taxable)	105,890,000	NR	NR	AAA	AAA	AA+	AA+
State Personal Income Tax Revenue Bonds (Economic Development and Housing), Series 2008A	107,265,000	NR	NR	AAA	AAA	AA+	AA+
State Personal Income Tax Revenue Bonds (Economic Development and Housing), Series 2008B (Federally Taxable)	94,270,000	NR	NR	AAA	AAA	AA+	AA+
State Personal Income Tax Revenue Refunding Bonds (Economic Development and Housing), Series 2008C (Federally Taxable)	50,595,000	NR	NR	AAA	AAA	AA+	AA+
State Personal Income Tax Revenue Bonds (Economic Development and Housing), Series 2009A	137,055,000	NR	NR	AAA	AAA	AA+	AA+
PIT (HEALTHCARE)							
State Personal Income Tax Revenue Bonds (Healthcare), Series 2008A	69,380,000	NR	NR	AAA	AAA	AA+	AA+
State Personal Income Tax Revenue Bonds (Healthcare), Series 2009A	84,730,000	NR	NR	AAA	AAA	AA+	AA+

_	RATINGS					
Par Amount of	Mood	y's Rating	S&P	Rating	Fitc	h Rating
Bonds Issued	3/31/2015	as of 3/31/16	3/31/2015	as of 3/31/16	3/31/2015	as of 3/31/16

• State Personal Income Tax Revenue Bonds (General Purpose), Series 2009A	583,885,000	NR	NR	AAA	AAA	AA+	AA+
• State Personal Income Tax Revenue Refunding Bonds (General Purpose), Series 2009B (Refunding)	204,060,000	NR NR	NR	AAA	AAA	AA+	AA+
• State Personal Income Tax Revenue Bonds (General Purpose), Series 2009D	404,540,000	NR NR	NR	AAA	AAA	AA+	AA+
• State Personal Income Tax Revenue Bonds (General Purpose), Series 2009E (Federally Taxable)	101,210,000	NR	NR	AAA	AAA		AA+
• State Personal Income Tax Revenue Bonds (General Purpose), Series 2009F (Federally Taxable - Build America Bonds)	755,810,000	NR	NR	AAA	AAA	AA+	AA+
• State Personal Income Tax Revenue Bonds (General Purpose), Series 2009G	91,110,000	NR	NR	AAA	AAA	AA+	AA+
• State Personal Income Tax Revenue Bonds (General Purpose), Series 2009H (Federally Taxable - Build America Bonds)	286,525,000	NR	NR	AAA	AAA	AA+	AA+
• State Personal Income Tax Revenue Bonds (General Purpose), Series 2010A	366,265,000	NR	NR	AAA	AAA	AA+	AA+
• State Personal Income Tax Revenue Bonds (General Purpose), Series 2010C (Federally Taxable - Build America Bonds)	190,580,000	NR	NR	AAA	AAA	AA+	AA+
• State Personal Income Tax Revenue Bonds (General Purpose), Series 2010D (Federally Taxable-Build America Bonds)	800,000,000	NR	NR	AAA	AAA	AA+	AA+
• State Personal Income Tax Revenue Bonds (General Purpose), Series 2010E	562,510,000	NR	NR	AAA	AAA	AA+	AA+
• State Personal Income Tax Revenue Bonds (General Purpose), Series 2010F	55,490,000	NR	NR	AAA	AAA	AA+	AA+
• State Personal Income Tax Revenue Bonds (General Purpose), Series 2010G (Federally Taxable)	149,455,000	NR	NR	AAA	AAA	AA+	AA+
• State Personal Income Tax Revenue Bonds (General Purpose), Series 2010H (Federally Taxable-Build America Bonds)	549,405,000	NR	NR	AAA	AAA	AA+	AA+
• State Personal Income Tax Revenue Bonds (General Purpose), Series 2011A	643,370	NR	NR	AAA	AAA	AA+	AA+
• State Personal Income Tax Revenue Bonds (General Purpose), Series 2011B (Federally Taxable)	30,260,000	NR	NR	AAA	AAA	AA+	AA+
• State Personal Income Tax Revenue Bonds (General Purpose), Series 2011C	864,790,000	NR	NR	AAA	AAA	AA+	AA+
• State Personal Income Tax Revenue Bonds (General Purpose), Series 2011E	466,035,000	NR	NR	AAA	AAA	AA+	AA+
• State Personal Income Tax Revenue Bonds (General Purpose), Series 2011F (Federally Taxable)	48,290,000	NR	NR	AAA	AAA	AA+	AA+
• State Personal Income Tax Revenue Bonds (General Purpose), Series 2011G	38,405,000	NR	NR	AAA	AAA	AA+	AA+
State Personal Income Tax Revenue Bonds (General Purpose), Series 2012A	1,814,925,000	NR	NR	AAA	AAA	AA+	AA+
State Personal Income Tax Revenue Bonds (General Purpose), Series 2012B	1,069,205,000	NR	NR	AAA	AAA	AA+	AA+
State Personal Income Tax Revenue Bonds (General Purpose), Series 2012C	61,860,000	NR	NR	AAA	AAA	AA+	AA+
State Personal Income Tax Revenue Bonds (General Purpose), Series 2012D	762,340,000	NR	NR	AAA	AAA	AA+	AA+
State Personal Income Tax Revenue Bonds (General Purpose), Series 2012E	54,715,000	NR	NR	AAA	AAA	AA+	AA+
• State Personal Income Tax Revenue Bonds (General Purpose), Series 2012F (Federally Taxable)	60,500,000	NR	NR	AAA	AAA	AA+	AA+
State Personal Income Tax Revenue Bonds (General Purpose), Series 2013A	615,660,000	NR	NR	AAA	AAA	AA+	AA+
State Personal Income Tax Revenue Bonds (General Purpose), Series 2013B	44,610,000	NR	NR	AAA	AAA	AA+	AA+
State Personal Income Tax Revenue Bonds (General Purpose), Series 2014A	785,555,000	NR	NR	AAA	AAA	AA+	AA+
State Personal Income Tax Revenue Bonds (General Purpose), Series 2014B	26,585,000	NR	NR	AAA	AAA	AA+	AA+
State Personal Income Tax Revenue Bonds (General Purpose), Series 2014C	1,075,950,000	NR	NR	AAA	AAA	AA+	AA+
State Personal Income Tax Revenue Bonds (General Purpose), Series 2014D	81,385,000	NR	NR	AAA	AAA	AA+	AA+
State Personal Income Tax Revenue Bonds (General Purpose), Series 2014E	468,290,000	Aa1	Aa1	AAA	AAA	NR	NR
State Personal Income Tax Revenue Bonds (General Purpose), Series 2014F	26,095,000	Aa1	Aa1	AAA	AAA	NR	NR
State Personal Income Tax Revenue Bonds (General Purpose), Series 2014G	55,825,000	Aa1	Aa1	AAA	AAA	NR	NR
State Personal Income Tax Revenue Bonds (General Purpose), Series 2015A	1,005,755,000	NR	NR	AAA	AAA	AA+	AA+
• State Personal Income Tax Revenue Bonds (General Purpose), Series 2015B	1,043,650,000	Post 3/31/15	Aa1	Post 3/31/15	AAA	Post 3/31/15	NR
• State Personal Income Tax Revenue Bonds (General Purpose), Series 2015C	29,770,000	Post 3/31/15	Aa1	Post 3/31/15	AAA	Post 3/31/15	NR
• State Personal Income Tax Revenue Bonds (General Purpose), Series 2015D (Federally Taxable)	97,380,000	Post 3/31/15	Aa1	Post 3/31/15	AAA	Post 3/31/15	NR
and the second of the second o	,,						

Kev:
WR = Rating Withdrawn
NR - DASNY/Client did not request rating from this rating agency.
BOLD - rating changed
BLUE - Issued after 3/31/15
RED - Issue no longer outstanding as of 3/31/16
NA - not applicable
GREEN - Reoffered. Rating at 3/31/15 reflects rating prior to reoffering.

	RATINGS							
Par Amount of	Mood	y's Rating	S&P	Rating	Fitch Rating			
Bonds Issued	3/31/2015	as of 3/31/16	3/31/2015	as of 3/31/16	3/31/2015	as of 3/31/16		

#### STATE SALES TAX:

ATE SALES TAX:							
<ul> <li>State Sales Tax Revenue Bonds, Series 2013A</li> </ul>	959,795,000	NR	NR	AAA	AAA	AA+	AA+
State Sales Tax Revenue Bonds, Series 2014A	1,044,080,000	Aa1	Aa1	AAA	AAA	NR	NR
• State Sales Tax Revenue Bonds, Series 2014B	15,285,000	Aa1	Aa1	AAA	AAA	NR	NR
• State Sales Tax Revenue Bonds, Series 2015A	1,523,100,000	Post 3/31/15	Aa1	Post 3/31/15	AAA	Post 3/31/15	NR
• State Sales Tax Revenue Bonds, Series 2015B (Group A)	291,000,000	Post 3/31/15	NR	Post 3/31/15	AAA	Post 3/31/15	AA+
• State Sales Tax Revenue Bonds, Series 2015B (Group B)	493,815,000	Post 3/31/15	NR	Post 3/31/15	AAA	Post 3/31/15	AA+
• State Sales Tax Revenue Bonds, Series 2015B (Group C)	151,560,000	Post 3/31/15	NR	Post 3/31/15	AAA	Post 3/31/15	AA+

(1) New York Downtown Hospital (NYDH) merged with The New York and Presbyterian Hospital (NYPH) on July 2, 2013. NYPH assumed all of the obligations of and restrictions on NYDH under the NYDH Loan Agreement.

(2) Under legislation enacted in 1995, the Authority assumed the powers, duties and functions of the New York State Medical Care Facilities Finance Agency (MCFFA). The bonds originally issued by MCFFA became the responsibility of the Authority.

The Authority has contracted with Moody's Investors Service, Inc., Standard & Poor's Financial Services LLC and Fitch Ratings Ltd. to obtain ratings on all outstanding Authority bonds. Any reproduction and distribution of this information in any form is strictly prohibited. The information was obtained from these sources and because of the possibility of Standard and Poor's (S&P does not guarantee the accuracy, completeness, timeliness or availability of any information, including rates, and is not responsible for any errors or omissions (negligent or otherwise), regardless of the cause, or for the results obtained from the use of ratings. S&P GIVES NO EXPRESS OR IMPLIED WARRANTIES, S&P has not consented to and will not consent to being named an "expert" or any similar designation, under applicable securities law or other regulatory guidance, rules or recommendations, including without limitation, Section 7 of the U.S. Securities Act of 1933. S&P is not an "underwriter" or "seller" as those terms are defined under applicable

Acronyms: **Ambac** Ambac Assurance Corporation Assured Assured Guaranty Build America Mutual Assuarnce Company CIFG FGIC FHA CDC IXIS Financial Guaranty NA, Inc. Financial Guaranty Insruance Company Federal Housing Administration FNM A FSA Fannie Mae Finanical Security Assurance Inc. HSBC Bank USA HSBC LOC Letter of Credit MBIA MBIA Insurance Corporation RBC Royal Bank of Canada SONYM A State of New York Mortgage Agency Syncora XLCA Syncora Capital Assurance, Inc.

XL Capital Assurance